More Than Two Million Books Sold!

Practice Makes Makes Perfect[®]

you ent de

ubjege

Sires ju

ed e_{rep}itru

nse sh 4 wi: nly

ch

wis be

ubj*tf-*c ad irece t

ndirhad

repenc

Pe

s w

orr

hon^{adı} Pei

> Mc Graw

Hill Education

English Verbs

THIRD EDITION



Loretta Gray

https://thegreatelibrary.blogspot.com/

TOTAL LANGUAGE STUDY PROGRAM

Learn

verb tenses in context

Apply

grammar skills to sentence building

Practice

with more than 150 goal-oriented exercises



English Verbs





This page intentionally left blank



English Verbs

THIRD EDITION

Loretta Gray





New York Chicago San Francisco Athens London Madrid Mexico City Milan New Delhi Singapore Sydney Toronto

Copyright © 2019 by McGraw-Hill Education. All rights reserved. Except as permitted under the United States Copyright Act of 1976, no part of this publication may be reproduced or distributed in any form or by any means, or stored in a database or retrieval system, without the prior written permission of the publisher.

ISBN: 978-1-26-014376-8 MHID: 1-26-014376-7

The material in this eBook also appears in the print version of this title: ISBN: 978-1-26-014375-1, MHID: 1-26-014375-9.

eBook conversion by codeMantra Version 1.0

All trademarks are trademarks of their respective owners. Rather than put a trademark symbol after every occurrence of a trademarked name, we use names in an editorial fashion only, and to the benefit of the trademark owner, with no intention of infringement of the trademark. Where such designations appear in this book, they have been printed with initial caps.

McGraw-Hill Education eBooks are available at special quantity discounts to use as premiums and sales promotions or for use in corporate training programs. To contact a representative, please visit the Contact Us page at www.mhprofessional.com.

McGraw-Hil Educationl, the McGraw-Hill Education Publishing logo, Practice Makes Perfect, and related trade dress are trademarks or registered trademarks of McGraw-Hill Education and/or its affiliates in the United States and other countries and may not be used without written permission. All other trademarks are the property of their repective owners. McGraw-Hill Education is not associated with any product or vendor mentioned in this book.

TERMS OF USE

This is a copyrighted work and McGraw-Hill Education and its licensors reserve all rights in and to the work. Use of this work is subject to these terms. Except as permitted under the Copyright Act of 1976 and the right to store and retrieve one copy of the work, you may not decompile, disassemble, reverse engineer, reproduce, modify, create derivative works based upon, transmit, distribute, disseminate, sell, publish or sublicense the work or any part of it without McGraw-Hill Education's prior consent. You may use the work for your own noncommercial and personal use; any other use of the work is strictly prohibited. Your right to use the work may be terminated if you fail to comply with these terms.

THE WORK IS PROVIDED "AS IS." McGRAW-HILL EDUCATION AND ITS LICENSORS MAKE NO GUARANTEES OR WAR-RANTIES AS TO THE ACCURACY, ADEQUACY OR COMPLETENESS OF OR RESULTS TO BE OBTAINED FROM USING THE WORK, INCLUDING ANY INFORMATION THAT CAN BE ACCESSED THROUGH THE WORK VIA HYPERLINK OR OTHERWISE, AND EXPRESSLY DISCLAIM ANY WARRANTY, EXPRESS OR IMPLIED, INCLUDING BUT NOT LIMITED TO IMPLIED WARRANTIES OF MERCHANTABILITY OR FITNESS FOR A PARTICULAR PURPOSE. McGraw-Hill Education and its licensors do not warrant or guarantee that the functions contained in the work will meet your requirements or that its operation will be uninterrupted or error free. Neither McGraw-Hill Education nor its licensors shall be liable to you or anyone else for any inaccuracy, error or omission, regardless of cause, in the work or for any damages resulting therefrom. McGraw-Hill Education has no responsibility for the content of any information accessed through the work. Under no circumstances shall McGraw-Hill Education and/ or its licensors be liable for any indirect, incidental, special, punitive, consequential or similar damages that result from the use of or inability to use the work, even if any of them has been advised of the possibility of such damages. This limitation of liability shall apply to any claim or cause whatsoever whether such claim or cause arises in contract, tort or otherwise.

Contents



	Introduc	tion	vii
PART I	The Pr	esent Tense	1
	Unit 1	Simple Present	3
	Unit 2	Be Verb Forms, Simple Present	11
	Unit 3	Present Progressive (Be Verb + -ing)	19
	Unit 4	Present Perfect	29
	Unit 5	Present Perfect Progressive	37
PART II	The Pa	st Tense	45
	Unit 6	Simple Past	47
	Unit 7	Be Verb Forms, Simple Past	55
	Unit 8	Past Progressive (Be Verb + -ing)	61
	Unit 9	Past Perfect	69
	Unit 10	Past Perfect Progressive	75
PART III	The Fu	ture Tense	81
	Unit 11	Simple Future	83
	Unit 12	Be Going To	89
	Unit 13	Future Progressive (Will Be Verb + -ing)	95
	Unit 14	Future Perfect	101
	Unit 15	Future Perfect Progressive	107

PART IV	Imperative, Passive, and Hypothetical Conditional		111
	Unit 16	Imperative	113
	Unit 17	Passive	117
	Unit 18	Hypothetical Conditional	125
PART V	Phrasa	l Verbs and Modal Auxiliary Verbs	127
	Unit 19	Phrasal Verbs	129
	Unit 20	Modal Auxiliary Verbs	137
PART VI	Gerund	l and Infinitive Complements	145
	Unit 21	Gerunds	147
	Unit 22	Infinitives	149
	Unit 23	Gerunds or Infinitives	153
	Review I	Exercises	155
		ix: Chart of Irregular Verbs	185
	Glossary	C C	103
			191
	Answer Key		193



Introduction

When you study English verbs, you must do more than search for their meanings in a dictionary. You must also learn how to conjugate them and use these conjugations appropriately. Most students begin their studies by memorizing verb forms. They learn both the verb endings for regular verbs and the more complicated forms of the irregular verbs. *Practice Makes Perfect: English Verbs* provides you with opportunities to practice conjugating more than three hundred verbs, both regular and irregular.

However, this text is more than a list of verb forms and mechanical exercises. It also presents the reasons for choosing one verb form over another. For example, you may know the dictionary meaning of *walk*, but to use this verb to refer to the future, you must understand your options; that is, you must understand the role of tense and aspect. To indicate future, you could say *I'll walk to school today*, *I'm going to walk to school today*, or *I'm walking to school today*, but not *I walk to school today*.

When most people think of *tense*, they think of time. While it is true that tense is sometimes related to present, past, and future time, this is not always the case. In the sentence *My plane leaves in twenty minutes*, the simple present tense of the verb *leave* is used to refer to future time. As well as being marked for tense, verbs are marked for aspect. Aspect provides information about whether an action, a state, or an event has been completed and how a verb is related to other verbs in a time sequence. *I study English* and *I am studying English* are both in the present tense, but they differ in aspect. The verb in the first sentence refers to a habitual action; the verb in the second sentence refers to an action that is not yet completed. To indicate both tense and aspect, *study* is said to be in the simple present and *am studying* is said to be in the present progressive. In the sentence *I had been studying for the test when the phone rang*, there are two main verbs: *study* and *ring*. They are both in the past tense; however, they differ in aspect. *Had been studying* was ongoing and prior to the action of ringing. Tense and aspect intersect in the following way.

Tense/Aspect	present	past	future
simple	simple present	simple past	simple future
progressive	present progressive	past progressive	future progressive
perfect	present perfect	past perfect	future perfect
perfect progressive	present perfect	past perfect	future perfect
	progressive	progressive	progressive

The form and meaning of each of these tense-aspect combinations will be described in the units of this book. Although you will study all the tenses mentioned in traditional textbooks, you will also study the concept of aspect so that you will have a deeper understanding of the grammatical meaning conveyed by the form of a verb. Thus, as you work through the material in *Practice Makes Perfect: English Verbs*, you will learn not only how to conjugate verbs but also why to use specific verb forms.

Any study of verbs would be incomplete without the inclusion of special types of verbs and complementation patterns. After you become familiar with verb conjugations, you will study phrasal verbs, modal verbs, and verb complementation (gerunds and infinitives).

This book focuses on the verbs most frequently used in English. It is appropriate for classroom use or individual study. If you are in a class, your teacher may choose to assign exercises to supplement your other coursework. If you are studying alone, you can use the Answer Key at the back of the book to check your work and decide whether you should review a chapter or go on to the next.

There are six principal parts in this book:

PART I—THE PRESENT TENSE The five units in Part I will help you learn the verb forms that constitute four different tense-aspect combinations: simple present, present progressive, present perfect, and present perfect progressive. You will practice using these forms in positive statements, negative statements, and questions. You will also learn how to form contractions with pronouns or the word *not*. A special section focuses on the verb *be*.

PART II—THE PAST TENSE The five units in Part II will help you learn four more tense-aspect combinations: simple past, past progressive, past perfect, and past perfect progressive. As in Part I, you will practice using these tense-aspect combinations and their contracted forms in positive statements, negative statements, and questions. In this part also, there is a special section focusing on the verb *be*.

PART III—THE FUTURE TENSE Part III differs from the others in that the modal *will* is introduced rather than verb endings. This part consists of five units: simple future, future progressive, future perfect, future perfect progressive, and a unit on the use of *be going to*. You will practice using the future tense-aspect combinations and their contracted forms in positive statements, negative statements, and questions.

PART IV—IMPERATIVE, PASSIVE, AND HYPOTHETICAL CONDITIONAL The three units in Part IV will help you learn to use verbs in special constructions not discussed earlier: imperative (*Be careful*!), passive (*The project was finished on time*.), and hypothetical conditional (*If I were you, I would accept the offer*.).

PART V—PHRASAL VERBS AND MODAL AUXILIARY VERBS The English language is full of phrasal verbs, which are verb-particle combinations, such as *run into* in *run into an old friend*. In the first unit of Part V, you will practice using some common phrasal verbs. The second unit of Part V focuses on modal auxiliary verbs. Although you will be introduced to modal verbs in Parts III and IV, you will learn more about the subtle shades of meaning that tense and aspect add to these verbs.

PART VI—GERUND AND INFINITIVE COMPLEMENTS Some verbs take gerunds, some take infinitive complements, and some take both. Part VI will help you learn to choose appropriate verb complements.

Following these six parts are **Review Exercises**, twenty-five exercises that can reveal your overall comprehension. And new to this edition are complementary review quizzes in the McGraw-Hill Education Language Lab app.

Practice Makes Perfect: English Verbs ends with an appendix of irregular verb forms, followed by a glossary of grammatical terms.



English Verbs





This page intentionally left blank

PART I

THE PRESENT TENSE

Verbs in the present tense occur in four forms, each signaling a different aspect. (*Aspect* is explained in the Introduction.) Each of these forms conveys information about an action, state, or event that is relevant now.

SIMPLE PRESENT: I **study** every day.

PRESENT PROGRESSIVE: I am studying right now.

PRESENT PERFECT: I have studied English for two years.

PRESENT PERFECT PROGRESSIVE: I have been studying all day for my test tomorrow.

In the following units, you will learn about these verb forms and the reasons for using them.



This page intentionally left blank

Unit 1

Simple Present



When you refer to habitual actions, customs, and facts, use simple present verb forms.

HABITUAL ACTION: I work in the library.

CUSTOM: Most Americans eat turkey on Thanksgiving Day.

FACT: The earth **revolves** around the sun.

If you include a time reference, you can also use the simple present to indicate future time.

FUTURE ACTION: The concert starts in five minutes.

Except for *be* and *have*, verbs in the simple present follow this pattern:

	Singular	Plural
First Person	I verb	we verb
Second Person	you verb	you verb
Third Person	he, she, it verb + s/es	they verb

As you can see, the base form of the verb is used with the subject pronouns *I*, *you*, *we*, and *they* and with the nouns these pronouns can replace. For example, *the students* takes the same verb form as *they*. An ending, either *-s* or *-es*, is added to the verb when the subject pronoun is *he*, *she*, or *it* or a noun these pronouns can replace. The *-s* ending is used most frequently. The *-es* ending is used after certain letters or letter combinations.

Letters	Examples
S	pass + es
sh	push + es
ch	march + es
X	box + es
0	do + es
When a verb ends in a consonant and <i>y</i> , change the <i>y</i> to <i>i</i> and add <i>-es</i> .	bury \rightarrow buries

4 The Present Tense

The verb *be* is described in Unit 2. In the following chart are the forms of the verb *have*:

Singu	lar Plural
First PersonI haveSecond Personyou heThird Personhe, sl	

Notice that *has* is the verb form used with *he*, *she*, *it*, and the nouns these pronouns can replace.



Complete each sentence with the simple present form of the verb in parentheses. Circle the reason that the simple present is used.

1. I ______ (eat) lunch in the cafeteria every day but Friday.

Habitual action	Custom	Fact	Future time			
2. Julia (carr	2. Julia (carry) a heavy backpack to school every day.					
Habitual action	Custom	Fact	Future time			
3. You (speak	x) English well.					
Habitual action	Custom	Fact	Future time			
4. The state of Florida	(produce)	a great deal of citr	rus fruit.			
Habitual action	Custom	Fact	Future time			
5. During the holidays, we alw	ways	(make) special me	als.			
Habitual action	Custom	Fact	Future time			
6. He (watch) television every ni	ght.				
Habitual action	Custom	Fact	Future time			
7. My roommate	(say) a prayer b	efore he eats.				
Habitual action	Custom	Fact	Future time			
8. The game	(begin) in an hour.					
Habitual action	Custom	Fact	Future time			
9. My friends and I	(live) near a	oark.				
Habitual action	Custom	Fact	Future time			

10. Trees (grow) tall in the Pacific Northwest.					
	Habitual action	Custom	Fact	Future time	
11.	We (v	vear) traditional dress or	1 holidays.		
	Habitual action	Custom	Fact	Future time	
12.	Most people	(shake) hands wl	nen they first	(meet).	
	Habitual action	Custom	Fact	Future time	
	exercise 1-2				
Usi	ng the pronoun and verb	 provided, create your own se	entences.		
1.	She always (make)				
2.	I (take)				
3.	It (give)				
4.	They (come)				
5.	I (use)				
6.	He (leave)				
7.	7. They (like)				
8.	She (write)				
9.	We (listen)				
10.	It (contain)				
11.	. It (start)				
12.	He (understand)				

Forming Negatives

To make a verb negative, add the auxiliary verb *do* and the word *not* before the main verb.

do not go

does not like

Remember that does is used with the pronouns he, she, and it. When does is used, the main verb has no -s or -es ending.

	exercise 1-3
Mal	the each of the following sentences negative. EXAMPLE: I spend a lot of money.
	<i>I do not spend a lot of money.</i>
1.	He goes to school every day.
2.	My roommate likes snakes.
3.	You know my family.
4.	The owner opens the store every day at 8:00.
5.	We help our neighbors.
6.	My friends send me letters.
7.	I feel tired.
8.	She speaks five different languages.
9.	They study in the library.
10.	We listen to pop music.

11. They grow tomatoes in their backyard.

12. This car runs well.

Forming Contractions

In English, verbs are often combined with other words to form contractions. These shortened forms include an apostrophe (') to indicate missing letters. It is important to learn contractions because you will often hear them in conversation or see them in informal writing. Formal writing, though, rarely contains contractions.

The auxiliary verb *do* is often combined with *not* to form a contraction. Notice that an apostrophe indicates that the letter *o* is omitted:

$$do + not = don't$$

does + not = doesn't



Rewrite the sentences in exercise 1-3 using contractions.

1.	
9	
4.	
9	
э.	
4.	
5.	
6.	
0.	
7	
1.	
0	
8.	
9.	
10.	
11.	
19	
14,	

Forming Yes/No Questions

To form questions that can be answered yes or no (yes/no questions), begin the question with the auxiliary verb do. After the auxiliary verb, place the subject and the main verb.

Statement: He rides his bicycle to school. Yes/no question: Does he ride his bicycle to school?

Statement: They ride the bus to work. Yes/no question: Do they ride the bus to work?



Rewrite the following statements as yes/no questions.

EXAMPLE: You get tired easily. Do you get tired easily?

- 1. The artist shows his work at a local gallery.
- 2. They meet on Thursday mornings.
- 3. She works hard.
- 4. You commute to work.
- 5. It seems like a good decision.
- 6. This work requires patience.
- 7. The Carsons live in a small town.
- 8. You don't believe my story. (Notice that *do* has already been used to indicate negation.)
- 9. The patient feels better.
- 10. The lecture ends at 5:30.
- 11. The plot involves many characters.
- 12. Most students complete the program in four years.

Forming Wh-Questions

Wh-questions are used to elicit specific pieces of information. They usually begin with *what, who, why, where, when, how,* or combinations such as *how much, how many,* and *how often.* When the question word is the subject of the sentence, the form of the question is similar to the form of a statement.

Statement: Max needs a new key. *Wh*-question: Who needs a new key?

Statement: My foot hurts. *Wh*-question: What hurts?

When the question word is any other part of the sentence, the auxiliary verb *do* comes after the question word and is followed by the subject and the main verb.

Statement: She collects butterflies. *Wh*-question: What does she collect?

Statement: They live on the coast of Maine. *Wh*-question: Where do they live?



Complete the following questions based on the statements provided.

EXAMPLE: The performance starts at 7:00. When *does the performance start*?

1. The person in the back row knows the answer.

Who_____

2. She looks healthy.

How_____

3. They always go to that restaurant because they like the food.

Why _____

4. They go golfing twice a week.

How often _____

5. We turn left at the corner.

Where_____

6. The notebook costs \$3.00.

How much_____

10 The Present Tense

7. My mother worries too much.

Who_____

- You exercise every day at the gym.
 How often ______
- 9. Jerry and Carol repair computers.
 What _____

10. She teaches English.

What _____

- 11. Mark blames other people for his problems.
 - Whom _

(*Who* may be used instead of *whom* in conversation and informal writing.)

12. Many people go to Cape Cod for their vacations.

Where _____

Unit 2

Be Verb Forms, Simple Present

The verb *be* has three different forms in the simple present: *am*, *is*, and *are*.

	Singular	Plural
First Person	I am	we are
Second Person	you are	you are
Third Person	he, she, it is	they are
	· · ·	

exercise

Complete each sentence with the simple present form of the verb be.

- 1. I ______ a student.
- 2. You ______ taller than I _____.
- 3. My parents ______ on vacation.

2-1

- 4. Misuzu ______ from San Francisco.
- 5. My roommate's name _____ Chris.
- 6. They _____ late again.
- 7. We _____ ready for the test.
- 8. I _______ interested in all kinds of sports.
- 9. It ______ easy.
- 10. Your coat ______ in the closet.
- 11. She _____ the director.
- 12. They ______ in class together.

The word *there* is often used with the verb *be* to acknowledge the existence of someone or something. The form of the *be* verb is based on the subject that follows it.

SINGULAR SUBJECT: There **is a concert** in the park tonight. PLURAL SUBJECT: There **are four rooms** in the house.



Circle the verb that agrees in number with the subject that follows it.

- 1. There **is**/**are** someone at the door.
- 2. There **is**/**are** several parks in the town.
- 3. There **is**/**are** fifty-two cards in a deck.
- 4. There **is**/**are** a restroom at the end of the hall.
- 5. There is/are sixteen students in the class.
- 6. There **is**/**are** a bank on the corner of Lincoln and Ash.
- 7. There **is**/**are** an information booth in the lobby.
- 8. There is/are many specialty stores in the Mall of America.
- 9. There **is**/**are** still tickets available.
- 10. There **is**/**are** a typo on page 3.
- 11. There **is**/**are** a huge fountain in front of the building.
- 12. There is/are only one possible answer to the question.

Forming Contractions: Pronouns and There with Am, Is, and Are

Contractions are often formed by combining pronouns and the verb *be*. The word *there* can also be combined with *be*. It is important to learn these contractions because you will often hear them in conversation or see them in informal writing. However, you should avoid using them in formal writing.

Notice that an apostrophe indicates that a letter is omitted:

I + am = I'm	we + are = we're
you + are = you're	they + are = they're
he + is = he's	there + is = there's
she + is = she's	it + is = it's

	exercise 2-3
Rew	rite each sentence using a contraction.
	EXAMPLE: He is not here today. He's not here today.
1.	She is a student.
2.	I am an engineer.
3.	There is a test on Tuesday.
4.	You are next.
5.	It is difficult.
6.	We are from Canada.
7.	He is a supervisor.
8.	They are really funny.
9.	I am sick today.
10.	There is a package for you on the table.
11.	He is first on the list.

12. It is cold in here.

14 **The Present Tense**

Forming Negatives

To make the verb be negative, just add not.

am not	is not	are not
I'm not	it's not	we're not



Using contractions, make each of the sentences in exercise 2-3 negative.

1.	
2.	
6.	
7.	
8.	
9.	
10.	
11.	
12.	

Forming Contractions: Isn't and Aren't

The word *not* can be contracted with the verb forms *is* and *are*.

is + not = isn't

are + not = aren't

exercise

2-5

Complete the sentences using either isn't or aren't.

1. There ______ a ball game tonight.

- 2. There _____ any rooms available.
- 3. There ______ a full moon tonight.
- 4. There _____ any cookies left.
- 5. There _____ many people here today.
- 6. There _____ much time.

Forming Yes/No Questions

To form yes/no questions, begin the question with a form of the verb *be* and place the subject after it.

Statement: Nancy is a doctor. Yes/no question: Is Nancy a doctor?

Statement: They are friendly. Yes/no question: Are they friendly?

To form yes/no questions with there, place there after the beverb.

Statement: There is a gas station near the freeway. Yes/no question: Is there a gas station near the freeway?



Rewrite the following statements as yes/no questions.

EXAMPLE: It is late. *Is it late?*

- 1. Portland is in the state of Oregon.
- 2. Your car is in the garage.
- 3. He is in a good mood.

4. They are friends.

5. Sam is depressed.

16 The Present Tense

- 6. Her computer is broken.
- 7. There are many items on the menu.

8. The coffee is too hot.

9. The city hall is the oldest building in town.

10. There is a bank near here.

- 11. The museum is open on Thursday evenings.
- 12. The lights are off.

Forming Wh-Questions

To form *wh*-questions, place the *be* verb after the question word. When the question word is the subject of the sentence, the form of the question is similar to the form of a statement.

Statement: Someone is at the door. *Wh*-question: Who is at the door?

When the question word is any other part of the sentence, the subject follows the beverb.

Statement: She is from Colorado. *Wh*-question: Where is she from?

Statement: His birthday is July 11. *Wh*-question: When is his birthday?



Complete the following questions based on the statements provided.

EXAMPLE: You are twenty-two years old. How old *are you*?

1. Kevin Lee is the editor of the local newspaper.

Who___

2.	She is five feet tall.
	How tall
3.	They are visitors from another school.
	Who
4.	His roommate is at work right now.
	Where
5.	The graduation ceremony is on Saturday.
	When
6.	The house is white.
0.	What color
7	That is a bike lock.
7.	What
0	
8.	The scissors are in the drawer. Where
9.	Sandy Craig is the producer.
	Who
10.	The children are at their grandmother's house.
	Where
11.	The library is open until 8:00.
	How late
12.	They are in the cafeteria.
	Where

Saisissez du tex



This page intentionally left blank

Unit 3



Present Progressive (*Be* Verb + -*ing*)

When you refer to a temporary situation or an activity in progress, use the present progressive.

TEMPORARY SITUATION: I am working in the library this term.

ACTIVITY IN PROGRESS: She is studying right now.

If you include a time reference, you can also use the present progressive to indicate future time.

FUTURE TIME: My parents are coming tomorrow.

The present progressive consists of the auxiliary verb *be* and the *-ing* form of the main verb. The auxiliary verb is marked for tense.

	Singular	Plural
First Person	I am verb + ing	we are verb + ing
Second Person	you are verb + ing	you are verb + ing
Third Person	he, she, it is verb + ing	they are verb + ing

When a one-syllable word or a word with a stressed final syllable ends in a single consonant sound, double the last letter before adding *-ing*.

One-syllable word: run \rightarrow running

Word ending in a stressed syllable: admit \rightarrow admitting

BUT mow \rightarrow mowing [This word ends in a vowel sound.]

When a word ends with a consonant and the letter *e*, drop the *e* before adding *-ing*: come \rightarrow coming. The letter *e* is not dropped from words such as *be, see*, and *free*.

3-1 exercise

Complete each sentence with the present progressive form of the verb in parentheses. Circle the reason that the present progressive is used.

1.	I (study) Engl	ish this term.	
	Temporary situation	Activity in progress	Future time
2.	We (go) home	e tomorrow.	
	Temporary situation	Activity in progress	Future time
3.	Right now, I (write) a letter.	
	Temporary situation		Future time
4	The bus (pull) up to the curb at this very m	oment
1.	Temporary situation	- ,	
5	They (move)	to Florida at the end of the me	onth
5.		Activity in progress	
6	The kids (act)	siller sight a gru	
0.	Temporary situation	, 0	Future time
T			
7.	I (use) my frie Temporary situation	,	Future time
_			
8.	We (eat) early Temporary situation	0	Future time
	Temporary situation	neuvity in progress	Tuture time
9.	The company		Estar d'una
	Temporary situation	Activity in progress	ruture ume
10.	My neighbor		_
	Temporary situation	Activity in progress	Future time
11.	I (turn) in my		
	Temporary situation	Activity in progress	Future time
12.	Steve (live) wi	ith his cousin this year.	
	Temporary situation	Activity in progress	Future time

13.	It (snow).		
	Temporary situation	Activity in progress	Future time
14.	Several police officers	(stand) in front of th	e store.
	Temporary situation	Activity in progress	Future time
15.	You (speak)	too loudly.	
	Temporary situation	Activity in progress	Future time
16.	The sky (gro	w) dark.	
	Temporary situation	Activity in progress	Future time



Complete each sentence with either the simple present or the present progressive. If you need help, review pages 3–4 and 19.

- 1. Jim ______ (sell) cars for a living.
- 2. Jim _____ (sell) his car to his sister.
- 3. I _____ (boil) some water for tea.
- 4. Water _____ (boil) at one hundred degrees centigrade.
- 5. We always ______ (visit) our grandparents during the holidays.
- 6. This year we _____ (visit) our grandparents during the holidays.
- 7. Jean _____ (go) to a lot of movies.
- 8. Jean _____ (go) to a movie today.
- 9. I _____ (do) my homework right now.
- 10. I generally _____ (do) my homework in the evening.

Forming Contractions: Pronouns with the Auxiliary Verb Be

Contractions are often formed by combining a pronoun and the auxiliary verb *be*. You will often hear these contractions in conversation or see them in informal writing, but you will rarely find them used in formal contexts.

22 The Present Tense

Notice that an apostrophe indicates that a letter is omitted:

I + am = I'm moving you + are = you're moving he + is = he's moving she + is = she's moving it + is = it's moving we + are = we're moving they + are = they're moving



Use the pronoun and verb given to create a sentence that contains a contraction.

EXAMPLE: I, follow I'm following in my parents' footsteps.

- 1. He, pay
- 2. It, hail
- 3. We, meet
- 4. They, lose
- 5. She, wait
- 6. You, carry
- 7. I, wear
- 8. We, read
- 9. She, call
- 10. He, sell

11. They, stay

12. I, assist

Forming Negatives

To make a present progressive verb negative, place *not* after the auxiliary verb.

am not going is not going are not going

exercise 3-4

Make each of the following sentences negative.

EXAMPLE: We are ordering pizza for dinner tonight. We are not ordering pizza for dinner tonight.

- 1. I am buying a new car tomorrow.
- 2. She is studying.
- 3. We are leaving soon.
- 4. They are coming with us.
- 5. Carla is living with her parents.
- 6. I am cooking dinner tonight.
- 7. The band is performing tonight.
- 8. My mother is visiting this weekend.
- 9. They are sleeping.

- 10. We are going to the park today.
- 11. They are fixing the road.
- 12. She is quitting her job.

Forming Contractions: Pronouns with Am Not, Is Not, and Are Not

The following contractions can be used in conversation and informal writing:

I'm not going

He's not working He isn't working She's not working She isn't working It's not working It isn't working You're not working You aren't working We're not working We aren't working They're not working They aren't working



Rewrite the sentences in exercise 3-4 using contractions.

1.	
2.	
3.	
4.	
5.	
0.	
7.	
9.	
10.	
11.	
12.	

Forming Yes/No Questions

To form yes/no questions, begin the question with the auxiliary verb *be*. After the auxiliary verb, place the subject and the *-ing* form of the main verb.

Statement: Prices are falling. Yes/no question: Are prices falling?



Rewrite the following statements as yes/no questions.

EXAMPLE: You are finishing your paper. Are you finishing your paper?

- 1. The mail carrier is delivering a package to our house.
- 2. The boat is sinking.
- 3. They are causing trouble.
- 4. He is worrying about his course grade.
- 5. Helen is publishing her autobiography.
- 6. The teacher is inviting everyone in class to a party.
- 7. The committee is announcing the winner of the contest today.
- 8. The engineer is explaining the process.
- 9. Mandy is singing at her sister's wedding.
- 10. The company is expanding.

- 11. Phil is arranging the conference.
- 12. The police are accusing him of the crime.

Forming Wh-Questions

In *wh*-questions, when the question word is the subject of the sentence, the form of the question is similar to the form of a statement.

Statement: Someone is talking on the telephone. *Wh*-question: Who is talking on the telephone?

When the question word is any other part of the sentence, the auxiliary verb *be* comes after the question word and is followed by the subject and the *-ing* form of the main verb.

Statement: They are going to the store. *Wh*-question: Where are they going?

Statement: He is writing a play. *Wh*-question: What is he writing?

exercise 3-7

Complete the following questions based on the statements provided.

EXAMPLE: We are leaving in the morning. When *are we leaving*?

1. They are eating pasta salad.

wnat

2. Fran is coming along.

Who_____

3. We are watching the soccer game on television tonight.

What _____

4. She is showing them some of her new paintings.

What _____

5. You are meeting the director.

Whom _

(Who may be used instead of whom in conversation and informal writing.)

6. They are wearing special clothes because it is a holiday.

Why			
/			

- 7. He is hoping for a new job.
 - What _____
- Something strange is happening.
 What ______
- 9. Alex and Terry are playing Scrabble.
 What _____
- 10. They are moving to Mexico.
 - Where _____
- 11. Somebody is staring at us.

Who_____

12. Venus Williams is winning.

Who_____

This page intentionally left blank

Unit 4

Present Perfect

Use the present perfect when you want to refer to a situation that originated in the past but continues into the present or to refer to a past experience that has current relevance.

PAST SITUATION CONTINUING INTO THE PRESENT: I have lived in Dallas for six years.

PAST EXPERIENCE WITH CURRENT RELEVANCE: We **have traveled** to Alaska three times.

For an experience to be relevant, it is usually related to a possible future experience. In the example "We have traveled to Alaska three times," the speaker may be considering another trip. The present perfect is often used in job interviews when an employer asks a prospective employee about his or her experience: "Have you ever driven a large vehicle?" "Have you ever used a cash register?"

The present perfect consists of the auxiliary verb *have* and the perfect/passive form of the main verb. The auxiliary verb is marked for tense. The perfect/passive verb form is used to indicate either the perfect aspect or the passive voice. (The passive voice will be discussed in Part IV.) The perfect/passive form for regular verbs consists of the base form of the verb and the ending *-ed*.

	Singular	Plural
First Person	I have verb + ed	we have verb + ed
Second Person	you have verb + ed	you have verb + ed
Third Person	he, she, it has verb + ed	they have verb + ed

When a one-syllable word or a word with a stressed final syllable ends in a single consonant sound, double the last letter before adding *-ed*.

One-syllable word: pet \rightarrow petted

Word ending in a stressed syllable: admit \rightarrow admitted

BUT sew \rightarrow sewed [This word ends in a vowel sound.]

The perfect/passive forms of irregular verbs can be found in the appendix.

The following are common irregular verb patterns:

• Pattern 1: The final *d* becomes a *t*.

buil d	buil t
len d	lent
spen d	spent

• Pattern 2: A -*d* or -*t* suffix is added. The vowel changes.

feel /fil/	felt /fɛlt/
keep /kip/	kept /kɛpt/
sell /sɛl/	sold /sold/

• Pattern 3: An -n or -en suffix is added.

eat	eaten
fall	fallen
know	known

Sometimes the vowel changes.

speak /spik/spoken /spoken/wear /wer/worn /worn/

• Pattern 4: Just the vowel changes.

hold /hold/	held /hɛld/
meet /mit/	met /mɛt/
sit /sɪt/	sat /sæt/

• Pattern 5: The base form and perfect/passive form are the same.

put	put
hit	hit
cut	cut

exercise

4-1

Complete each sentence with the present perfect form of the verb in parentheses. If you are unsure of the perfect/passive form, check the chart in the appendix.

- 1. Pat and Tom _____ (build) two houses this summer.
- 2. I _____ (eat) already.
- 3. His parents _____ (lend) him some money.
- 4. We ______ (speak) to the director about our concerns.
- 5. The company's stock _____ (fall).
- 6. You _____ (know) me for a long time.
- 7. They _____ (sell) their house.

- 8. It _____ (rain) every day for a week.
- 9. I _____ (keep) your secret.
- 10. He ______ (spend) too much money this month.
- 11. The bride and groom _____ (cut) the wedding cake.

Forming Contractions: Pronouns with the Auxiliary Verb Have

Contractions are often formed by combining a pronoun and the auxiliary verb *have*. You will often hear these contractions in conversation or see them in informal writing, but you will rarely find them used in formal contexts.

Notice that an apostrophe indicates the omission of the letters *h* and *a*:

I + have = I've moved you + have = you've moved he + has = he's moved she + has = she's moved it + is = it's moved we + have = we've moved they + have = they've moved



Use the pronoun and verb given to create a sentence that contains a contraction.

EXAMPLE: I, ask *I've asked* too many questions.

1. He, rent

_____ an apartment for the summer.

2. It, work

_____ until now.

3. We, be

______ friends for a long time.

4. They, lose

_____ another game.

5. She, wait

_____ a long time.

6. You, reach

_____ your goal.

- 7. I, apply
- _____ for a new job.
- 8. We, develop

______ some new software.

9. She, ignore

_____ our advice.

10. He, find

_____ his keys.

- 11. They, go _____ home.
- 12. I, forget

_____ my books.

Forming Negatives

To make a present perfect verb negative, place *not* after the auxiliary verb.

has not gone

have not gone



Make each of the following sentences negative.

EXAMPLE: We have calculated the cost. We have not calculated the cost.

- 1. They have chosen a location for the conference.
- 2. She has completed her work.
- 3. We have studied our options.
- 4. I have received my test results.
- 5. You have mentioned his name before.

- 6. He has reviewed the plans.
- 7. It has disappeared.

Forming Contractions: Hasn't and Haven't

The following contractions can be used in conversation and informal writing:

I haven't gone You haven't gone He hasn't gone She hasn't gone It hasn't gone We haven't gone They haven't gone



Rewrite the sentences in exercise 4-3 using contractions.

1.	
9	
4.	
0	
3.	
4.	
5	
0.	
G	
0.	
7.	

Forming Yes/No Questions

To form yes/no questions, begin the question with the auxiliary verb *have*. After the auxiliary verb, place the subject and the perfect/passive form of the main verb.

Statement: His personality has changed. Yes/no question: Has his personality changed?



Rewrite the following statements as yes/no questions.

EXAMPLE: She has followed the directions. Has she followed the directions?

- 1. You have put the dishes away.
- 2. They have offered her a new job.
- 3. We have received good news.
- 4. He has checked the oil in the car.
- 5. Jackson has obtained a driver's license.
- 6. The new student has arrived.
- 7. Jeanette has responded to our message.
- 8. The archaeologists have discovered new fossils.
- 9. You have made your lunch.
- 10. The business has expanded.
- 11. Sarah has arranged the meeting.
- 12. The program has been successful.

Forming Wh-Questions

In *wh*-questions, when the question word is the subject of the sentence, the form of the question is similar to the form of a statement.

Statement: Michael has represented us. *Wh*-question: Who has represented us?

When the question word is any other part of the sentence, the auxiliary verb *have* comes after the question word and is followed by the subject and the perfect/passive form of the main verb.

Statement: They have collected old cars. *Wh*-question: What have they collected?

Statement: You have moved three times. *Wh*-question: How many times have you moved?



Complete the following questions based on the statements provided.

EXAMPLE: Scott has prevented an accident. Who *has prevented an accident?*

1. They have given computers to charities.

What _____

2. The governor has appeared on television.

Who _____

3. She has missed three games.

How many games _____

4. Dan has passed the first part of the test.

Who_____

5. You have read three of his novels.

How many of his novels _____

6. Les has painted his house green.

What color _____

7. She has sung at the White House.

Who_____

8. Something unbelievable has happened.

What _____

9. She has influenced your decision.

Who _____

- 10. He has taken all of the required courses.Which courses ______
- 11. You have taught English for fifteen years.

How many years _____

12. They have invited everyone in class to the party.

Whom _____

(*Who* may be used instead of *whom* in conversation and informal writing.)

Unit 5

Present Perfect Progressive

When you want to refer to an action, a state, or an event that originated in the past but is still ongoing or incomplete, use the present perfect progressive.

ONGOING STATE: I have been living on a ship for three months.

INCOMPLETE ACTION: We have been organizing this trip since May.

The present perfect progressive consists of two auxiliary verbs, *have* and *be*, and the *-ing* form of the main verb. The auxiliary verb *have* comes first, and it is marked for tense. Next comes the perfect/passive form of the verb *be—been*. The final element of the present perfect progressive is the *-ing* form of the main verb.

	Singular	Plural
First Person	I have been verb + ing	we have been verb + ing
Second Person	you have been verb + ing	you have been verb + ing
Third Person	he, she, it has been verb + ing	they have been verb + ing



Complete each sentence with the present perfect progressive form of the verb in parentheses.

- 1. My knee _____ (hurt) for a week.
- 2. The new policy ______ (cause) some confusion.
- 3. Janice ______ (exercise) for an hour.

4.	Ι	(drink) a lot of coffee today.
5.	He	(worry) too much.
6.	She	(earn) good grades in all her classes.
7.	Her parents	(pay) for her apartment.
8.	We	(follow) your instructions.
9.	We	(sit) here too long.
10.	Ι	(apply) for scholarships.
11.	They	(help) each other.
12.	Temperatures	(rise).

Forming Contractions: Pronouns with the Auxiliary Verb Have

Contractions can be formed by combining a pronoun and the auxiliary verb *have*. You will often hear these contractions in conversation or see them in informal writing, but you will rarely find them used in formal contexts.

Notice that an apostrophe indicates the omission of the letters h and a:

I + have = I've been living you + have = you've been living he + has = he's been living she + has = she's been living it + has = it's been living we + have = we've been living they + have = they've been living

exercise

5-2

Use the pronoun and verb given to create a sentence that contains a contraction.

EXAMPLE: We, hope *We've been hoping* for better weather.

1. He, expect

_____ a phone call.

2. It, change

_____ day by day.

3. We, develop

_____ a new game.

4. They, check

_____ their e-mail every day.

5. She, explore

_____ her new home.

6. You, complain

_____ about your sore back all day.

7. I, calculate

_____ my income tax.

Forming Negatives

To make a present perfect progressive verb negative, place *not* after the auxiliary verb *have*. has not been going have not been going

exercise 5-3

Complete each of the following sentences using the subject and verb provided.

EXAMPLE: We, fall, not *We have not been falling* behind in our work.

1. He, ignore, not

______ the evidence.

2. It, improve, not

_____ much.

3. We, commute, not

_____ together this year.

4. They, buy, not

_____ much lately.

- 5. She, do, not
 - _____ her work.
- 6. You, finish, not

_____ your projects on time.

7. I, ride, not

_____ the bus to school.

Forming Contractions: Hasn't and Haven't

The following contractions can be used in conversation and informal writing:

I haven't been going You haven't been going He hasn't been going She hasn't been going It hasn't been going We haven't been going They haven't been going



Rewrite the sentences in exercise 5-3 using contractions.

1.	
2.	
9	
э.	
4.	
5.	
G	
0.	
7.	

Forming Yes/No Questions

To form yes/no questions, begin the question with the auxiliary verb *have*. After a tensed form of *have*, place the subject, the perfect/passive form of the auxiliary verb *be* (*been*), and the *-ing* form of the main verb.

Statement: You have been tiring easily. Yes/no question: Have you been tiring easily?



Rewrite the following statements as yes/no questions.

EXAMPLE: She has been using the new database. Has she been using the new database?

- 1. You have been paying all your bills on time.
- 2. The noise has been bothering them.

- 3. Traffic has been moving slowly.
- 4. She has been waiting a long time.
- 5. They have been reducing the number of accidents.
- 6. The suspect has been lying.
- 7. You have been reading an interesting novel.
- 8. The government has been allowing journalists into the country.
- 9. She has been keeping good records.
- 10. They have been considering the proposal.
- 11. He has been staying close to home.
- 12. She has been making progress.

Forming Wh-Questions

In *wh*-questions, when the question word is the subject of the sentence, the form of the question is similar to the form of a statement.

Statement: Brad Omans has been reporting the news. *Wh*-question: Who has been reporting the news?

When the question word is any other part of the sentence, the auxiliary verb *have* comes after the question word and is followed by the subject, the perfect/passive form of the auxiliary verb *be* (*been*), and the *-ing* form of the main verb.

Statement: Many people have been going to the carnival. *Wh*-question: Where have many people been going?

Statement: You have been looking at something. *Wh*-question: What have you been looking at?

	exercise	5-6
Com	plete the follow	ving question
	EXAMPLE	: Barbara h When <i>has</i>
1.	Paula has be Where	
2.	He has been How long	0
3.	They have b What	
4.	My grandfat Who	
5.	They have b How often _	0 0
6.	The guide h What	
7.	Pei-Hsuan h Who	
8.	You have be How long _	
9.	They have b What	1
10.	He has been What	0
11.	You have be How	0
12.	She has been How long	0

Summary of Tense-Aspect Combinations

TENSE/ASPECT

simple progressive perfect perfect progressive PRESENT

simple present: talk, talks
present progressive: am/is/are talking
present perfect: has/have talked
present perfect progressive: has/have been talking

This page intentionally left blank

PART II

THE PAST TENSE

Verbs in the past tense occur in four forms, each signaling a different aspect. (*Aspect* is explained in the Introduction.) These forms convey information about actions, states, or events that are remote in the speaker's mind. The past tense most often refers to past time.

SIMPLE PAST: I waited patiently.

PAST PROGRESSIVE: I was waiting for a bus.

PAST PERFECT: I had waited long enough.

PAST PERFECT PROGRESSIVE: I had been waiting for three hours.

In the following units, you will learn about these verb forms and the reasons for using them.

This page intentionally left blank

Unit 6

Simple Past

When you refer to past or completed actions, states, or events, use simple past verb forms.

COMPLETED ACTION: We **drove** three hundred miles.

PAST STATE: They seemed uneasy.

PAST EVENT: The schedule **changed**.

You can also use the simple past to refer to a hypothetical action, state, or event.

HYPOTHETICAL ACTION: If you **joined** our team, we could win the championship.

Sentences such as this one will be discussed in more detail in Part IV.

The simple past for regular verbs consists of the verb and the ending *-ed*.

	Singular	Plural
First Person	I verb + ed	we verb + ed
Second Person	you verb + ed	you verb + ed
Third Person	he, she, it verb + ed	they verb + ed

For regular verbs, the simple past form and the perfect/passive form (see pages 29–30) are the same.

When a one-syllable word or a word with a stressed final syllable ends in a single consonant sound, double the last letter before adding *-ed.*

One-syllable word: plan \rightarrow planned

Word ending in a stressed syllable: occur \rightarrow occurred

BUT row \rightarrow rowed [This word ends in a vowel sound.]

Irregular verbs have a variety of simple past forms, which can be found in the appendix.

The following are common irregular verb patterns. Some of these irregular simple past forms are the same as the perfect/passive forms.

• Pattern 1: The final *d* becomes a *t*. (Same as perfect/passive)

send	sent
len d	lent
spen d	spent

• Pattern 2: A -d or -t suffix is added. The vowel changes. (Same as perfect/passive)

feel /fil/	felt /fɛlt/
sleep /slip/	slept /slept/
tell/tɛl/	told /told/

• Pattern 3a: The vowel changes. (Different from perfect/passive)

eat /it/	ate /et/
speak /spik/	spoke /spok/
know /no/	knew /nu/

• Pattern 3b: The vowel changes. (Same as perfect/passive)

hold /hold/	held /hɛld/
meet /mit/	met /mɛt/
sit /sɪt/	sat /sæt/

• Pattern 4: The base form and the simple past form are the same. (Same as perfect/passive)

put	put
hit	hit
cut	cut

exercise

Complete each sentence with the simple past form of the verb in parentheses. The first five verbs are regular; the second five are irregular.

1. We _____ (work) hard all day.

6-1

- 2. The fans _____ (wait) in line for tickets.
- 3. I ______ (remember) her face.
- 4. He _____ (need) a computer upgrade.
- 5. She _____ (miss) class now and then.
- 6. They _____ (sell) some of their land.
- 7. Chen _____ (go) to work at 3:00.
- 8. Tim and Andrea first _____ (meet) at a mutual friend's party.

- 9. I accidentally _____ (cut) my finger.
- 10. Everyone at the party _____ (wear) a costume.



Complete each sentence with either the simple past or the present perfect. Remember that the simple past indicates completion, while the present perfect indicates continued relevance. If you need help, review pages 29–30 and 47.

- 1. Joe and Donna _____ (live) here in the 1990s.
- 2. Joe and Donna _____ (live) here since the 1990s.
- 3. Maria and I ______ (study) together for two years. We meet in the library every Wednesday night at 7:00.
- 4. Maria and I _____ (study) together last year.
- 5. We _____ (travel) to London in April.
- 6. We ______ (travel) to many countries, but this year we're staying home.
- 7. I ______ (work) for Safeway since May.
- 8. I ______ (work) for Safeway in 2015.
- 9. He ______ (build) many houses. He is currently building one on Madison Street.
- 10. He _____ (build) a house for his sister.

Forming Negatives

To make a verb negative, add the auxiliary verb *did*, which is the simple past form of *do*, and the word *not* before the main verb.

did not believe



Make each of the following sentences negative.

EXAMPLE: I made a mistake. *I did not make a mistake.*

- 1. He came to work on time.
- 2. My roommate liked the movie.

- 3. She understood the problem.
- 4. We took a wrong turn.
- 5. The students needed help with the homework.
- 6. The driver blamed me for the accident.
- 7. I listened to the directions.
- 8. She earned a degree in economics.
- 9. He calculated the taxes.
- 10. They complained about the weather.

Forming Contractions

In English, verbs are often combined with other words to form contractions. These shortened forms include an apostrophe (') to indicate missing letters. It is important to learn contractions because you will often hear them in conversation or see them in informal writing. Formal writing, though, rarely contains contractions.

The auxiliary verb *did* is often combined with *not* to form a contraction. Notice that an apostrophe indicates that the letter *o* is omitted:

```
did + not = didn't
```



Rewrite the sentences you wrote in exercise 6-3 using contractions.

1.	
2.	
3.	
0.	

4.	
10.	

Forming Yes/No Questions

To form questions that can be answered yes or no (yes/no questions), begin the question with the auxiliary verb *did*. After the auxiliary verb, place the subject and the main verb.

Statement: He took the bus to work. Yes/no question: Did he take the bus to work?



Rewrite the following statements as yes/no questions.

EXAMPLE: You finished your application letter. Did you finish your application letter?

- 1. They elected a new president.
- 2. She delivered the report.
- 3. You expected us earlier.
- 4. Tho passed his driver's test.
- 5. The committee explored the issues.
- 6. He explained the problem.

- 7. The director had an appointment at 3:00.
- 8. You forgot the map.
- 9. The bank lent him some money.
- 10. They offered him a job.

Forming Wh-Questions

Wh-questions are used to elicit specific pieces of information. They usually begin with *what, who, why, where, when, how,* or combinations such as *how much, how many,* and *how often.* When the question word is the subject of the sentence, the form of the question is similar to the form of a statement.

Statement: Someone knocked on the door. *Wh*-question: Who knocked at the door?

When the question word is any other part of the sentence, the auxiliary verb *did* comes after the question word and is followed by the subject and the main verb.

Statement: She bought a new cell phone. *Wh*-question: What did she buy?

Statement: They left last night. *Wh*-question: When did they leave?

exercise 6-6

Complete the following questions based on the statements provided.

EXAMPLE: He found the missing document on the top shelf. Where *did he find the missing document*?

1. IOIII MOTISOII WIOLC Delobella	1.	Toni	Morrison	wrote	Beloved.
-----------------------------------	----	------	----------	-------	----------

Who _____

2. Patty won the contest.

Who _____

3. He turned left.

Which way _____

- You taught biology for thirty years.
 How long______
- 6. The repair cost \$35.00. How much_____
- They stayed at the party until midnight.
 How long______
- 8. She ran fifteen miles.
 - How far _____
- 9. They moved to Hong Kong. Where _____
- 10. They climbed to the summit.

How far _____

This page intentionally left blank

Unit 7

Be Verb Forms, Simple Past

The verb be has two different forms in the simple past: was and were.

	Singular	Plural
First Person	I was	we were
Second Person	you were	you were
Third Person	he, she, it was	they were

exercise 7-1

Complete each sentence with the simple past form of the verb be.

- 1. The test ______ difficult.
- 2. You _____ right.
- 3. They ______ envious.
- 4. Bill ______ ill yesterday.
- 5. The news _____ good.
- 6. We ______ embarrassed.
- 7. I ______ ready for the exam.
- 8. The keys ______ in the car.
- 9. It ______ fun.
- 10. The house ______ old and decrepit.

The word *there* is often used with the verb *be* to acknowledge the existence of someone or something. The form of the verb is based on the subject that follows it.

Singular subject: There **was a storm** last night. Plural subject: There **were** twelve people in the cast.



Circle the verb that agrees in number with the subject that follows it.

- 1. There **was/were** a parade yesterday.
- 2. There **was/were** many celebrities at the rally.
- 3. There **was/were** a lot of traffic.
- 4. There **was/were** pizza for everyone.
- 5. There **was/were** several buildings in need of repair.
- 6. There **was/were** no more tickets left.
- 7. There **was/were** a four-hour delay.
- 8. There **was/were** an empty seat in the back row.
- 9. There was/were many tourists at this year's festival.
- 10. There **was/were** a nice breeze earlier this morning.

Forming Negatives

To make the verb be negative, just add not.

was not

were not

Forming Contractions

In conversation and informal writing, you can use contractions.

was not = wasn't

were + not = weren't

exercise 7-3

Complete the sentences using either wasn't *or* weren't.

- 1. They ______ at home yesterday.
- 2. I ______ prepared for such a long trip.
- 3. There _____ any leftovers.

- 4. Carlos ______ at work on Tuesday.
- 5. We _____ pleased with the report.
- 6. There _____ much time left.
- 7. Jenny and Sik _____ in class.
- 8. The lights _____ on.
- 9. You ______ at the party.
- 10. The accident ______ serious.

Forming Yes/No Questions

To form yes/no questions, begin the question with a form of the verb *be* and place the subject after it.

Statement: John was late. Yes/no question: Was John late?

Statement: They were surprised. Yes/no question: Were they surprised?

To form yes/no questions with *there*, place *there* after the *be* verb.

Statement: There was a message for Natalie on the answering machine. Yes/no question: Was there a message for Natalie on the answering machine?



Rewrite the following statements as questions.

EXAMPLE: He was sick last week. Was he sick last week?

- 1. The concert was in the park.
- 2. The road was under construction.
- 3. Everyone was on time.
- 4. The textbooks were expensive.

- 5. The job was stressful.
- 6. The program was a success.
- 7. There were many apartments for rent.
- 8. The parking lot was full.
- 9. The tickets were free.
- 10. The computer was on.

Forming Wh-Questions

To form *wh*-questions, place the *be* verb after the question word. When the question word is the subject of the sentence, the form of the question is similar to the form of a statement.

Statement: Cindy was the winner. *Wh*-question: Who was the winner?

When the question word is any other part of the sentence, the subject follows the be verb.

Statement: They were in Mexico last week. *Wh*-question: Where were they last week?

Statement: She was in the office on Tuesday. *Wh*-question: When was she in the office?



Complete the following questions based on the statements provided.

EXAMPLE: The weather was good. How *was the weather*?

1. In 1980, Jimmy Carter was the president of the United States.

Who___

2. The trip was long and arduous.

How_____

3.	His grandparents were from Brazil.
	Where
4.	They were in the library.
	Where
5.	The field trip was on Wednesday.
	When
6.	The gym was open four hours on Sunday.
	How long
7.	Many DVDs were on sale.
	What items
8.	The traffic was bad.
	How
9.	Seth was there.
	Who
10.	The movie was two hours long.
	How long

This page intentionally left blank

Unit 8

Past Progressive (*Be* Verb + -*ing*)

When you refer to a past action, state, or event that is incomplete or in progress, use the past progressive.

PAST ACTION: In 2012, I was working for a large company in Houston.

PAST STATE: I was feeling fine ten minutes ago.

PAST EVENT: Something strange was happening.

A specific time reference is often used with the past progressive. This reference is generally a prepositional phrase or another clause with a simple-past verb form.

PREPOSITIONAL PHRASE: *By 5:00*, all the participants **were packing** their bags.

CLAUSE: While I was preparing breakfast, I heard the news on the radio.

When you want to indicate two simultaneous ongoing actions, use the past progressive for both.

SIMULTANEOUS ACTIONS: While I was preparing breakfast, I was listening to the news.

The past progressive consists of the auxiliary verb *be* and the *-ing* form of the main verb. The auxiliary verb is marked for tense.

	Singular	Plural
First Person	I was verb + ing	we were verb + ing
Second Person	you were verb + ing	you were verb + ing
Third Person	he, she, it was verb + ing	they were verb + ing

When a one-syllable word or a word with a stressed final syllable ends in a single consonant sound, double the last letter before adding *-ing*.

One-syllable word: swim \rightarrow swimming

Word ending in a stressed syllable: permit \rightarrow permitting

BUT show \rightarrow showing [This word ends in a vowel sound.]

When a word ends with the letter *e*, drop the *e* before adding *-ing*.

exercise



Complete each sentence with the past progressive form of the verb in parentheses.

- 1. The customer _____ (be) rude.
- 2. The telephone _____ (ring) all day long.
- 3. While I ______ (wait), I ______ (dream) of distant places.
- 4. When you visited last year, they ______ (live) in a different apartment.
- 5. My roommate _____ (take) a nap while I _____ (study).
- 6. She _____ (put) on her coat when I walked in.
- 7. Someone _____ (knock) at the door just as I _____ (get) out of bed.
- 8. It ______ (rain) a few minutes ago.
- 9. They saw an accident while they _____ (go) to work.
- 10. We found old books and toys when we _____ (clean).

exercise 8-2

The verb forms in the following sentences are either simple past or past progressive. Decide whether the verb in each sentence indicates a complete action or an ongoing past action. If you need help, review pages 47–48 and 61.

1. He *played* the piano beautifully.

Complete action Action in progress

2. He was playing the piano as the guests were arriving.

Complete action Action in progress

3. I was cooking dinner when I remembered his name.

Complete action Action in progress

4. I *cooked* dinner for everyone.

Complete action	Action in progress
-----------------	--------------------

5. They were shopping for a new lamp, but they couldn't find a nice one.

Complete action Action in progress

6. They *shopped* for a lamp until they found a nice one.

Complete action Action in progress

7. When we lived in the suburbs, we *commuted* to work.

Complete action Action in progress

8. While we were commuting to work, we talked about our families.

Complete action Action in progress

9. She was working for Apex Law Firm when she received a new job offer.

Complete action	Action in progress
-----------------	--------------------

10. She worked for Apex Law Firm from 1999 to 2002.

Complete action Action in progress

Forming Negatives

To make a past progressive verb negative, place *not* after the auxiliary verb.

was not going

were not going

exercise 8-3

Make each of the following sentences negative.

EXAMPLE: We were visiting our relatives. We were not visiting our relatives.

- 1. He was attending a conference.
- 2. They were laughing.
- 3. I was complaining about the work.

64 The Past Tense

- 4. She was helping us.
- 5. Ted was studying last night.
- 6. They were paying attention.
- 7. I was talking to myself.
- 8. You were speaking loud enough.
- 9. They were doing their homework.
- 10. We were trying hard.

Forming Contractions

Contractions are often formed by combining the auxiliary verb *be* and *not*. You will often hear these contractions in conversation or see them in informal writing, but you will rarely find them used in formal contexts.

Notice that an apostrophe indicates that the letter *o* is omitted:

I wasn't moving He wasn't moving She wasn't moving It wasn't moving We weren't moving You weren't moving They weren't moving

exercise

8-4

Rewrite the sentences in exercise 8-3 using contractions.

1.	
2.	
4.	
5.	

6.	
7.	
8.	
9.	
10.	

Forming Yes/No Questions

To form yes/no questions, begin the question with the auxiliary verb *be*. After the auxiliary verb, place the subject and the *-ing* form of the main verb.

Statement: Prices were dropping. Yes/no question: Were prices dropping?



Rewrite the following statements as yes/no questions.

EXAMPLE: You were singing to yourself. Were you singing to yourself?

- 1. The band was giving a free concert.
- 2. The light was blinking on and off.
- 3. You were watching the championship on television.
- 4. They were being careful.
- 5. It was snowing all day.
- 6. Gabe and Don were singing together.
- 7. They were closing the store.

66 The Past Tense

- 8. The companies were considering a merger.
- 9. They were recycling most of the waste products.
- 10. As young children, they were always getting into trouble.

Forming Wh-Questions

In *wh*-questions, when the question word is the subject of the sentence, the form of the question is similar to the form of a statement.

Statement: Ken was demanding your attention. Wh-question: Who was demanding your attention?

When the question word is any other part of the sentence, the auxiliary verb be comes after the question word and is followed by the subject and the -ing form of the main verb.

Statement: They were going to church. Wh-question: Where were they going?

Statement: He was playing solitaire. Wh-question: What was he playing?



Complete the following questions based on the statements provided.

EXAMPLE: The assistant was making travel arrangements. Who was making travel arrangements?

1. They were protesting in front of the post office.

Where _____

2. Carmen was using this computer.

Who___

3. You were watching a funny movie on television last night.

What_____

4. The committee was discussing the new plan. What_____

5. The noise was bothering them.

What

6. Lev was spreading rumors.

Who_____

- 7. He was working at McDonald's.
 Where _____
- She was driving seventy-five mph.
 How fast ______
- 9. He was reading a newspaper during class today.
 What_____
- 10. They were standing in front of city hall.

Where _____

This page intentionally left blank

Unit 9

Past Perfect

Use the past perfect when you want to refer to a past action, state, or event that occurred prior to another time in the past. The more recent past time may be expressed as a prepositional phrase or as a clause in which another action, state, or event is mentioned.

PAST ACTION BEFORE PAST TIME: They **had finished** the project *by Friday*.

PAST STATE BEFORE PAST ACTION: He **had been** depressed *before he went on vacation*.

You can also use the past perfect to refer to a hypothetical action, state, or event.

HYPOTHETICAL ACTION: If they **had come** earlier, they would have received free tickets.

Sentences such as this one will be discussed in more detail in Part IV.

The past perfect consists of the auxiliary verb *have* and the perfect/passive form of the main verb. The auxiliary verb is marked for past tense. The perfect/passive verb form is used to indicate either the perfect aspect or the passive voice. (The passive voice will be discussed in Part IV.) The perfect/passive form for regular verbs consists of the base form of the verb and the ending *-ed*.

	Singular	Plural
First Person	I had verb + ed	we had verb + ed
Second Person	you had verb + ed	you had verb + ed
Third Person	he, she, it had verb + ed	they had verb + ed

When a one-syllable word or a word with a stressed final syllable ends in a single consonant sound, double the last letter before adding *-ed.*

One-syllable word: pat \rightarrow patted

Word ending in a stressed syllable: occur \rightarrow occurred

BUT tow \rightarrow towed [This word ends in a vowel sound.]

70 The Past Tense

The present/passive forms of irregular verbs can be found in the appendix.

If you would like to see the common patterns that irregular verbs follow, see those listed for the present perfect on pages 29–30.

exercise

9-1

Complete each sentence with the past perfect form of the verb in parentheses. If you need help with irregular verb forms, check the appendix.

- 1. Before 2016, they ______ (attend) college in Philadelphia.
- 2. After we _____ (hold) a meeting, we announced our decision.
- 3. They ______ (sell) most of their furniture before they moved.
- 4. The employees _____ (meet) the new director already.
- 5. I ______ (feel) uneasy before I gave my speech.
- 6. He ______ (hit) twenty home runs before the All-Star Game.
- 7. We ______ (sit) down right before the concert began.
- 8. She _____ (run) three marathons by the age of twenty.
- 9. It ______ (snow) so much that school was canceled.
- 10. She ______ (be) there so often that everyone knew her.

exercise

Using the verbs in parentheses, complete each sentence with either the simple past or the past perfect.

9-2

- 1. The taxi ______ (arrive) after he _____ (left).
- 2. After we _____ (finish) the dishes, we _____ (go) for a walk.
- 3. The teacher _____ (assign) twenty problems, but most students _____ (complete) only fifteen of them.
- 4. She ______ (be) tired because she ______ (work) late the night before.
- 5. He ______ (wear) the ring that his grandfather ______ (give) him.
- 6. I ______ (revise) a paper that I ______ (write) a year ago.
- 7. She _____ (knock) on the door before she _____ (enter).

- 8. All of a sudden we ______ (know) that we ______ (take) the wrong exit off the freeway.
- 9. He ______ (read) aloud from a new book he ______ (receive) as a gift.
- 10. They ______ (celebrate) because they ______ (pass) all their classes.

Forming Negatives

To make a past perfect verb negative, place *not* after the auxiliary verb.

had not gone

exercise 9-3

Complete each of the following sentences with a negative form of the past perfect. Use the subject and verb provided.

EXAMPLE: He, finish It was midnight, and *he had not finished* his paper.

1. They, meet

______before.
2. It, change

Because _______color, no one could see it.

3. We, consider

all the possibilities.

4. He, want

help from us.

5. She, drive

to the party.

6. You, speak

English before you came here.

7. I, sent

my application in on time.

Forming Contractions

Contractions are often formed by combining pronouns and the auxiliary verb *had* or by combining the auxiliary verb *had* and *not*. You will often hear these contractions in conversation or see them in informal writing, but you will rarely find them used in formal contexts.

Notice that an apostrophe indicates that at least one letter is omitted:

I'd gone	I hadn't gone
You'd gone	You hadn't gone
He'd gone	He hadn't gone
She'd gone	She hadn't gone
It'd gone	It hadn't gone
We'd gone	We hadn't gone
They'd gone	They hadn't gone



Rewrite each sentence in exercise 9-3 using a contraction. First, write a positive sentence; then write a negative sentence (with not).

	Example: He, finish
	It was midnight, and he'd finished his paper.
	It was midnight, and he hadn't finished his paper.
1.	

2.	
3.	
4.	
Б	
6.	
7.	

Forming Yes/No Questions

To form yes/no questions, begin the question with the auxiliary verb *had*. After the auxiliary verb, place the subject and the perfect/passive form of the main verb.

Statement: She had taught in Mexico before she moved here. Yes/no question: Had she taught in Mexico before she moved here?



Rewrite the following statements as yes/no questions.

EXAMPLE: He hadn't known about the bad roads before he left. Hadn't he known about the bad roads before he left?

- 1. She hadn't called before she arrived.
- 2. They hadn't obtained permission before they started the experiment.
- 3. Pat had won the first race before he ran the second race.
- 4. They had closed the road.
- 5. They had canceled the game without prior notice.

Forming Wh-Questions

In *wh*-questions, when the question word is the subject of the sentence, the form of the question is similar to the form of a statement.

Statement: Jackie had not studied English before coming to the United States. *Wh*-question: Who had not studied English before coming to the United States?

When the question word is any other part of the sentence, the auxiliary verb *had* comes after the question word and is followed by the subject and the perfect/passive form of the main verb.

Statement: He had walked two miles before he realized his mistake. *Wh*-question: How far had he walked before he realized his mistake?

	exercise 9-6
Con	nplete the following questions based on the statements provided.
	EXAMPLE: Sharon had worked in Taiwan before she moved to Kuala Lumpur. Where <i>had Sharon worked before she moved to Kuala Lumpur</i> ?
1.	Peggy and Mel had received job offers before they graduated. Who
2.	Peter had broken six track records by the age of eighteen. How many track records
3.	She had taught English for ten years before she went to law school. How long
4.	He had arrived at the gate a minute before the flight attendant closed the door to the plane.
5.	They had dated for two years before they got married.

How long _____

Unit 10

Past Perfect Progressive

When you want to refer to an action, a state, or an event that originated prior to another time in the past but is still ongoing or incomplete, use the past perfect progressive.

ONGOING STATE: I had been having frequent headaches, so I decided to visit a doctor.

INCOMPLETE ACTION: We **had been making** plans when someone interrupted us.

You can also use the past perfect progressive to refer to a hypothetical action or event.

HYPOTHETICAL ACTION: If they **had been paying** attention, they would have found the clues.

Sentences such as this one will be discussed in more detail in Part IV.

The past perfect progressive consists of two auxiliary verbs, *have* and *be*, and the *-ing* form of the main verb. The auxiliary verb *had* comes first, and it is marked for tense.

Next comes the perfect/passive form of the verb *be—been*. The final element of the past perfect progressive is the *-ing* form of the main verb.

	Singular	Plural
First Person	I had been verb + ing	we had been verb + ing
Second Person	you had been verb + ing	you had been verb + ing
Third Person	he, she, it had been verb + ing	they had been verb + ing

exercise	10-1
----------	------

Complete each sentence with the past perfect progressive form of the verb in parentheses.

1.	Ι	_ (work) ten-hour days, so I was very tired.
2.	We	(discuss) that issue when the supervisor walked in.
3.	They	(study) English since they came in 2017.
4.	The company's profits December.	(increase) until they dropped in
5.	They	(play) soccer together for years.
6.	It	_ (rain) all day, so the game was postponed.
7.	The children	(watch) television before we arrived.
8.	Не	(write) newspaper editorials for twenty years.
9.	Sally	(study) since 6:00 A.M.
10.	Ι	_ (work) for the telephone company before I came here.

Forming Negatives

To make a past perfect progressive verb negative, place *not* after the auxiliary verb *had*. had not been going

exercise 10-2

Complete each of the following sentences with the negative form of the past perfect progressive. Use the subject and verb provided.

EXAMPLE: We, expect, not We had not been expecting your call.

1. The supervisor, assign, not

_____ much work lately.

2. The weather, improve, not

_____, so we returned home.

3. Jodi and I, follow, not

his directions.
4. They, check, not

the oil in their car frequently enough.

5. She, ignore, not

the phone messages.

6. You, get, not

to work on time.

7. I, exercise, not

, so I was feeling sluggish.

Forming Contractions

Contractions are often formed by combining pronouns and the auxiliary verb *had* or by combining the auxiliary verb *had* and *not*. You will often hear these contractions in conversation or see them in informal writing, but you will rarely find them used in formal contexts.

Notice that an apostrophe indicates that at least one letter is omitted:

I'd been goingI hadn't been goingYou'd been goingYou hadn't been goingHe'd been goingHe hadn't been goingShe'd been goingShe hadn't been goingIt'd been goingIt hadn't been goingWe'd been goingWe hadn't been goingThey'd been goingThey hadn't been going

exercise 10-3

Use the pronoun and verb given to create a sentence that contains a contraction. If not is also given, use a negative contraction.

EXAMPLE: We, hope *We'd been hoping* for a nice day.

1. He, expect, not

_____ a phone call.

2. It, change

______ slowly.

3. We, hope

_____ for good news.

78 The Past Tense

4. They, look, not

_____ in the right places.

5. She, lie

_____ on the couch when the doorbell rang.

6. You, joke, not

_____ about the possible danger.

7. I, think

_____ about you when your letter arrived.

Forming Yes/No Questions

To form yes/no questions, begin the question with the auxiliary verb *have*. After a tensed form of *have* (*had*), place the subject, the perfect/passive form of the auxiliary verb *be* (*been*), and the *-ing* form of the main verb.

Statement: She had been doing all her work. Yes/no question: Had she been doing all her work?



Rewrite the following statements as yes/no questions.

EXAMPLE: The administration had been putting pressure on the employees. Had the administration been putting pressure on the employees?

- 1. You had been working too hard.
- 2. He had been living by himself.
- 3. She had been talking too loudly.
- 4. They had been waiting a long time.
- 5. The suspect had been telling the truth.

Forming Wh-Questions

In *wh*-questions, when the question word is the subject of the sentence, the form of the question is similar to the form of a statement.

Statement: Joseph had been driving when the accident happened. *Wh*-question: Who had been driving when the accident happened?

When the question word is any other part of the sentence, the auxiliary verb *had* comes after the question word and is followed by the subject, the auxiliary verb *been*, and the *-ing* form of the main verb.

Statement: She had been living in St. Louis at the time. *Wh*-question: Where had she been living at the time?



Complete the following questions based on the statements provided.

EXAMPLE: The band had been playing together for five years. How long had the band been playing together?

- 1. Michelle had been making the arrangements.
 - Who _____
- 2. He had been thinking about moving for the last few months.

How long_____

3. They had been using my old computer before the new shipment arrived.

What_

4. Vladimir had been leading the discussion when the argument started.

Who ____

5. They had been working on the project since June.

How long_____

TENSE/ASPECT	PAST
simple	simple past: <i>talked</i>
progressive	past progressive: <i>was/were talking</i>
perfect	past perfect: had talked
perfect progressive	past perfect progressive: had been talking

Summary of Tense-Aspect Combinations

This page intentionally left blank

PART III

THE FUTURE TENSE

Verbs in the future tense occur in four forms, each signaling a different aspect. (*Aspect* is explained in the Introduction.) Each of these forms can be used to predict future actions, states, or events.

SIMPLE FUTURE: I will work on my project tomorrow.

FUTURE PROGRESSIVE: I will be working for my father next year.

FUTURE PERFECT: By the end of the winter, I **will have worked** here for five years.

FUTURE PERFECT PROGRESSIVE: On Monday, I will have been working with you for ten years.

In the following units, you will learn about these verb forms and the reasons for using them. This page intentionally left blank

Unit 11

Simple Future

When you are referring to a future action, state, or event, use the simple future.

FUTURE ACTION: We will take our final exam on Friday.

FUTURE STATE: They will be late.

FUTURE EVENT: The weather **will improve**.

To form the simple future for both regular and irregular verbs, place the modal auxiliary verb *will* before the base form of the verb.

	Singular	Plural
First Person	I will verb	we will verb
Second Person	you will verb	you will verb
Third Person	he, she, it will verb	they will verb

exercise 11-1

Complete each sentence with the simple future form of the verb in parentheses.

- 1. We _____ (commute) to work with Megan next year.
- 2. The project ______ (require) a lot of hard work and patience.
- 3. I _____ (give) my report on Tuesday.
- 4. He _____ (visit) his parents this weekend.
- 5. Dr. Kobashi ______ (be) out of the office next week.
- 6. They ______ (announce) the winners on the radio.
- 7. Bob ______ (leave) next month.

84 The Future Tense

- 8. Lilik and Rebecca ______ (complete) their training in February.
- 9. I _____ (call) you tomorrow.
- 10. They ______ (expand) the airport next year.

Forming Contractions: Pronouns with the Auxiliary Verb Will

In English, verbs are often combined with other words to form contractions. These shortened forms include an apostrophe (') to indicate missing letters. It is important to learn contractions because you will often hear them in conversation or see them in informal writing. Formal writing, though, rarely contains contractions.

The modal auxiliary verb *will* is often combined with a pronoun to form a contraction. Notice that an apostrophe indicates that the letters *w* and *i* are omitted:

I + will = I'llwe + will = we'llhe + will = he'llyou + will = you'llshe + will = she'llthey + will = they'llit + will = it'llthey + will = they'll



Complete each sentence with a contraction using the pronoun and the verb provided.

EXAMPLE: I, see *I'll see* you in the morning.

1. They, believe

_____ your story.

2. I, deliver

_____ the package myself.

3. You, like

_____ their new apartment.

- 4. It, end
 - _____ soon.
- 5. He, help

_____ us.

6. She, introduce

_____ you.

7. We, sit

_____ together.

Forming Negatives

To form a negative, place *not* between the modal auxiliary verb *will* and the main verb.

will not go



Make each of the following sentences negative.

EXAMPLE: You will find your book over there. You will not find your book over there.

- 1. He will finish by tomorrow.
- 2. You will have a lot of fun there.
- 3. She will know the answer.
- 4. We will ignore the problem.
- 5. They will keep your secret.
- 6. He will lie to you.
- 7. I will need help with my homework.
- 8. Marian will be alone.
- 9. I will mention your name.
- 10. They will be late.

Forming Contractions: Won^{*}t

In conversation and informal writing, *will* and *not* are often contracted. The letter *i* in *will* changes to *o* in *won't*. The apostrophe indicates that at least one letter is omitted:

will + not = won't



Rewrite the sentences you wrote in exercise 11-3 using contractions.

1.	
2.	
3.	
4.	
9.	
10.	

Forming Yes/No Questions

To form questions that can be answered yes or no (yes/no questions), begin the question with the modal auxiliary verb *will*. After the modal verb, place the subject and the main verb.

Statement: You will be away a long time. Yes/no question: Will you be away a long time?



Rewrite the following statements as yes/no questions.

EXAMPLE: You will know more tomorrow. Will you know more tomorrow?

1. They will tell us on Friday.

- 2. She will report the incident.
- 3. You will laugh at my mistakes.
- 4. Mitch will need some help.
- 5. The noise will bother you.
- 6. He will lend us some money.
- 7. Dr. Silvis will be free at 4:00.
- 8. We will meet later.
- 9. They will use your plan.
- 10. Federal Express will deliver the package to our house.

Forming Wh-Questions

Wh-questions are used to elicit specific pieces of information. They usually begin with *what, who, why, where, when, how,* or combinations such as *how much, how many,* and *how often.* When the question word is the subject of the sentence, the form of the question is similar to the form of a statement.

Statement: McGraw-Hill will publish his new book. *Wh*-question: Who will publish his new book?

When the question word is any other part of the sentence, the auxiliary modal verb *will* comes after the question word, followed by the subject and the main verb.

Statement: The play will begin at 8:00. *Wh*-question: When will the play begin?

Statement: The package will contain two books and a DVD. *Wh*-question: What will the package contain?

	exercise 11-6
Con	nplete the following questions based on the statements provided.
	EXAMPLE: My entire family will be there. Who <i>will be there</i> ?
1.	His friends will repair his car.
	Who
2.	The class will meet on Tuesdays and Thursdays. When
3.	Rhonda will finish the report by Monday.
	When
4.	It will cost \$30.00.
	How much
5.	They will blame me for the mistake.
	Whom
	(Who may be used instead of whom in conversation and informal writing.)
6.	Professor Johnson and Professor Lee will choose the scholarship winners.
	Who
7	The supervisor will be on vacation for two weeks.
	How long
0	
8.	They will complain about the mess.
	What
9.	Two students from our class will lead the discussion.
	Who
10.	The dance group will perform on Thursday.
	When

Unit 12

Be Going To

The phrasal modal auxiliary verb *be going to* is also used to indicate future time.

The verb be takes three different forms: am, is, and are.

	Singular	Plural
First Person	I am going to verb	we are going to verb
Second Person	you are going to verb	you are going to verb
Third Person	he, she, it is going to verb	they are going to verb

Be going to is less formal than will.

Friend to friend: I'm going to finish the project by Friday.

Employee to supervisor: I'll finish the project by Friday.

Although sometimes *be going to* and *will* can be used interchangeably, there are two special uses. *Be going to* signals that something is imminent.

The alarm **is going to sound** in a second.

Will is used to make commitments.

I'll meet you at 5:00.

You will learn more about modal auxiliary verbs in Part V.

exercise 12-1

Complete each sentence with a form of be going to and the main verb.

1. This job ______ (be) difficult.

2. Our neighbors _____ (build) a new garage.

90 The Future Tense

- 3. My roommate _____ (buy) a new printer.
- 4. I ______ (cancel) my magazine subscription.
- 5. Members of the Outing Club _____ (climb) Mt. Hood.
- 6. We _____ (celebrate) tonight.
- 7. He ______ (call) me today.
- 8. Matt _____ (come) over this evening.
- 9. Someone from the firm ______ (deliver) the letter tomorrow.
- 10. They ______ (elect) a new prime minister this year.



Complete each sentence with either will or a form of be going to. Circle the reason that supports your answer.

- Watch out. It _______ fall.
 Imminent action Commitment
 I _______ work for you on Friday.
 Imminent action Commitment
 I _______ sit down right now.
 Imminent action Commitment
 Sit down. The movie ______ start.
 Imminent action Commitment
 Seth and I ______ help you next week.
- Imminent action Commitment

Forming Negatives

To make the phrasal modal verb *be going to* negative, just add *not* after *be*. am not going to is not going to are not going to

exercise 12-3

Complete each of the following sentences using a negative form of be going to and the subject and verb provided.

EXAMPLE: He, accept He *is not going to accept* the job offer.

Taxes, increase ________ this year.
 It, snow _______ tonight.
 We, go _______ to the party.
 He, listen _______ to your advice.
 She, travel _______ alone.
 You, have _______ enough time.
 I, forget _______ you.

Forming Contractions

Contractions are often formed by combining pronouns and the verb *be* or by combining the verb *be* and *not*. You will often hear these contractions in conversation or see them in informal writing, but you will rarely find them used in formal contexts.

Notice that an apostrophe indicates that a letter is omitted:

I'm going to	I'm not going to	
You're going to	You're not going to	You aren't going to
He's going to	He's not going to	He isn't going to
She's going to	She's not going to	She isn't going to
It's going to	It's not going to	It isn't going to
We're going to	We're not going to	We aren't going to
They're going to	They're not going to	They aren't going to
	, , ,	



Complete the following sentences using contractions. For some sentences more than one form can be used.

EXAMPLE: He, appear *He's going to appear* on television this evening.

1. He, come, not

_____ with us.

- 2. It, rain
- ______ soon.
- 3. I, clean _____ my room tonight.
- 4. They, believe, not

_____ your story.

5. She, call, not

_____ tonight.

6. You, do

_____ well on the exam.

7. I, cook, not

_____ anything special.

Forming Yes/No Questions

To form yes/no questions, begin the question with a form of the verb be and the subject.

Statement: They are going to win. Yes/no question: Are they going to win?



Rewrite the following statements as questions.

EXAMPLE: He is going to design a new line of clothing. Is he going to design a new line of clothing?

- 1. They are going to consider your proposal.
- 2. You are going to enter the park at the north gate.

- 3. The doctor is going to explain the procedure.
- 4. We are going to explore our new neighborhood today.
- 5. He's going to fix it for free.
- 6. You are going to follow us.
- 7. She's going to get into trouble.
- 8. It's going to happen soon.
- 9. He's going to like this idea.
- 10. We're going to look for a new apartment today.

Forming Wh-Questions

In *wh*-questions, when a question word is the subject of a sentence, the form of the question is similar to the form of a statement.

Statement: Judy is going to assist us. *Wh*-question: Who is going to assist us?

When the question word is any other part of the sentence, place a form of the verb *be* and the subject after the question word.

Statement: They are going to leave next week. *Wh*-question: When are they going to leave?

Statement: He is going to park the car in the corner lot. *Wh*-question: Where is he going to park the car?



Complete the following questions based on the statements provided.

EXAMPLE: They are going to cut costs by closing some plants. How are they going to cut costs?

1. My cousin is going to move to Chile.

Who _____

- 2. She is going to earn \$10.00 an hour.
 - How much
- 3. We are going to eat late tonight. When _____
- 4. They are going to improve the roads this year. When _____
- 5. You are going to develop the film tomorrow.

When _____

6. They are going to invite everyone in the neighborhood.

Whom _____

(*Who* may be used instead of *whom* in conversation and informal writing.)

- 7. The legislators are going to discuss the bill on Friday. When _____
- 8. He is going to live in Tokyo. Where _____
- 9. My daughter is going to march in the parade. Who
- 10. The eclipse is going to occur on Saturday.

When _____

Unit 13

Future Progressive (*Will Be* Verb + *-ing*)

Use the future progressive when you refer to an action or event that will be ongoing at some time or for some period of time in the future.

FUTURE ACTION OCCURRING FOR A PERIOD OF TIME: I will be studying *all night*.

FUTURE EVENT OCCURRING AT A POINT IN TIME: *At approximately 7:30*, the sun **will be sinking** behind the horizon.

The future progressive consists of the auxiliary verbs *will* and *be* and the *-ing* form of the main verb.

	Singular	Plural
First Person	I will be verb + ing	we will be verb + ing
Second Person	you will be verb + ing	you will be verb + ing
Third Person	he, she, it will be verb + ing	they will be verb + ing

When a one-syllable word or a word with a stressed final syllable ends in a single consonant sound, double the last letter before adding *-ing*.

One-syllable word: plan \rightarrow planning

Word ending in a stressed syllable: emit \rightarrow emitting

BUT sew \rightarrow sewing [This word ends in a vowel sound.]

When a word ends with a consonant and the letter *e*, drop the *e* before adding *-ing*: come \rightarrow coming. The letter *e* is not dropped from words such as *be, see*, and *free*.

exercise 13-1

Complete each sentence with the future progressive form of the verb in parentheses.

- 1. Sean _____ (represent) us at the meeting.
- 2. They _____ (leave) at 6:00.
- 3. Their car _____ (follow) ours.
- 4. We ______ (wait) for you on the corner.
- 5. He ______ (watch) the clock.
- 6. They ______ (produce) more energy than they need.
- 7. The tour company ______ (provide) lunch.
- 8. It ______ (snow) in the mountains.
- 9. Look for me by the entry. I ______ (wear) a red hat.
- 10. The Copy Shop ______ (open) a new store downtown this year.

Forming Negatives

To make a future progressive verb negative, place *not* after *will*. will not be flying

exercise	13-2

Complete each of the following sentences with a negative form of the future progressive. Use the subject and verb provided.

EXAMPLE: I, attend *I will not be attending* the meeting.

1. They, appear

_____ on television.

2. It, start

_____ on time.

3. We, read

_____ that novel this term.

4	тт	•
4.	He,	arrive

_____ in time for the party.

5. She, stay

_____ in a hotel.

6. You, live

_____ by yourself.

7. I, make

_____ much money next year.

Forming Contractions

Contractions are often formed by combining pronouns and the auxiliary verb *will* or by combining the auxiliary verb *will* and *not*. You will often hear these contractions in conversation or see them in informal writing, but you will rarely find them used in formal contexts.

Remember that an apostrophe indicates that at least one letter is omitted and that the letter *i* in *will* changes to *o* in the negative contraction *won't*:

I'll be working You'll be working He'll be working She'll be working It'll be working We'll be working They'll be working I won't be working You won't be working He won't be working She won't be working It won't be working We won't be working They won't be working



Use the pronoun and verb given to create a sentence that contains a contraction. If not is also given, use a negative contraction.

EXAMPLE: She, come, not She won't be coming to the party.

1. He, joining, not

_____ us this evening.

2. It, affect

_____ everyone.

3. I, treat

_____ for dinner tonight.

98 The Future Tense

4. They, need, not

_____ any more help.

5. She, arrive, not

_____ until midnight.

6. You, fly

Tomorrow ______ to Honolulu.

7. I, think, not

_____ of much besides the exam.

Forming Yes/No Questions

To form yes/no questions, begin the question with the auxiliary verb *will*. Follow *will* with the subject, *be*, and the *-ing* form of the main verb.

Statement: He will be coming along. Yes/no question: Will he be coming along?



Rewrite the following statements as yes/no questions.

EXAMPLE: She will be playing for our team this year. Will she be playing for our team this year?

- 1. I will be seeing you next week.
- 2. They will be traveling by bus.
- 3. Takamitsu will be assisting Heather.
- 4. They will be offering special packages at the end of the season.
- 5. You will be checking your e-mail daily.

Forming Wh-Questions

In *wh*-questions, when a question word is the subject of the sentence, the form of the question is similar to the form of a statement.

Statement: Debbie Little will be running for office next year. *Wh*-question: Who will be running for office next year?

When the question word is any other part of the sentence, the auxiliary verb *will* comes after the question word and is followed by the subject, *be*, and the *-ing* form of the main verb.

Statement: They will be playing soccer on Sunday. *Wh*-question: When will they be playing soccer?

exercise 13-5

Complete the questions below based on the statements provided.

EXAMPLE: Alison will be accompanying them. Who *will be accompanying them*?

- 1. Kenji will be taking notes.
 - Who _____

2. The star of the show will be receiving an award.

- Who _____
- 3. They will be sitting in the back row.

Where _____

4. You will be driving two hundred miles on your first day.

How far _____

5. She will be finishing her project in May.

When_____

This page intentionally left blank

Unit 14

Future Perfect

Use the future perfect when you want to refer to a future action, state, or event that will be completed by a specific time in the future.

FUTURE ACTION: *By next week*, she will have completed the course.

FUTURE STATE: *In 2025*, we **will have known** each other for twenty years.

FUTURE EVENT: The ship will have sunk by then.

The future perfect consists of the modal auxiliary verb *will*, the auxiliary verb *have*, and the perfect/passive form of the main verb. The perfect/passive verb form is used to indicate either the perfect aspect or the passive voice. (The passive voice will be discussed in Part IV.) The perfect/passive form for regular verbs consists of the base form of the verb and the ending *-ed*.

	Singular	Plural
First Person	I will have verb + ed	we will have verb + ed
Second Person	you will have verb + ed	you will have verb + ed
Third Person	he, she, it will have verb + ed	they will have verb + ed

When a one-syllable word or a word with a stressed final syllable ends in a single consonant sound, double the last letter before adding *-ed.*

One-syllable word: flip \rightarrow flipped

Word ending in a stressed syllable: refer \rightarrow referred

BUT bow \rightarrow bowed [This word ends in a vowel sound.]

The perfect/passive forms of irregular verbs can be found in the appendix.

102 The Future Tense

If you would like to see the common patterns irregular verbs follow, see those listed for the present perfect on pages 29–30.

exercise 14-1

Complete each sentence with the future perfect form of the verb in parentheses. If you need help with irregular verb forms, check the appendix.

- 1. By the time you arrive, most guests _____ (leave).
- 2. I ______ (write) the report by the time you get here.
- 3. By 10:00 A.M., all the participants ______ (introduce) themselves.
- 4. By the time they reach Sydney, they ______ (fly) four thousand miles.
- 5. We _____ (eat) dinner by the time they get here.

Forming Negatives

To make a future perfect verb negative, place not after will.

will not have gone

exercise 14-2

Make each sentence negative. Be sure to use the subject and the future perfect form of the verb provided.

EXAMPLE: admit

By the time he's ninety years old, he still will not have admitted his mistake.

1. You, rest

_____ before you meet the chair of the committee.

2. They, eat

By the end of the fast, they ______ for twenty-four hours.

3. We, finish

_____ our lunch by the time she arrives.

4. Mark, sleep

_____ much before he makes his presentation.

5. She, save

______ enough money for college by the time classes begin.

Forming Contractions

Contractions are often formed by combining pronouns and the auxiliary verb *will* or by combining the auxiliary verb *will* and *not*. You will often hear these contractions in conversation or see them in informal writing, but you will rarely find them used in formal contexts.

Remember that an apostrophe indicates that at least one letter is omitted and that the letter *i* in *will* changes to *o* in the negative contraction *won't*:

I'll have moved	I won't have moved
You'll have moved	You won't have moved
He'll have moved	He won't have moved
She'll have moved	She won't have moved
It'll have moved	It won't have moved
We'll have moved	We won't have moved
They'll have moved	They won't have moved

exercise 14-3

Use the pronoun and verb given to create a sentence that contains a contraction. If not is also given, use a negative contraction.

EXAMPLE: It, change By next year, *it'll have changed*.

1. They, complete

By the time the director arrives, ______ the report.

2. He, finish, not

By the time I return, ______ the work.

3. You, recover

By the end of May, _____ completely.

4. They, make, not

_____ much progress without our help.

5. She, give

_____ the job to someone else by the time my application arrives.

Forming Yes/No Questions

To form yes/no questions, begin the question with the auxiliary verb *will*, following it with the subject, *have*, and the perfect/passive form of the main verb.

Statement: You will have completed your coursework by May. Yes/no question: Will you have completed your coursework by May?



Rewrite the following statements as yes/no questions.

EXAMPLE: They will have discussed the issue by the time we arrive. Will they have discussed the issue by the time we arrive?

- 1. The landscape will have changed by the time he's an adult.
- 2. By July 11, we will have made our decision.
- 3. By the time you start your new job, you will have finished your degree.
- 4. By the time we get home, he will have called already.
- 5. When we get to the movie theater, the movie will have started already.

Forming Wh-Questions

In *wh*-questions, when the question word is the subject of the sentence, the form of the question is similar to the form of a statement.

Statement: Bruce will have resigned by the time the scandal appears in newspapers. *Wh*-question: Who will have resigned by the time the scandal appears in newspapers?

When the question word is any other part of the sentence, the auxiliary verb *will* comes after the question word, followed by the auxiliary verb *have*, the subject, and the perfect/passive form of the main verb.

Statement: By the time you're fifty years old, you will have worked at the firm for twenty-five years.

Wh-question: How long will you have worked for the firm by the time you're fifty years old?



Complete the following questions based on the statements provided.

EXAMPLE: She will have received her results by the time she leaves our office. When *will she have received her results*?

- By the end of the season, Nat will have become the record holder.
 By the end of the season, who ______
- She will have lived in Moscow three months when her family arrives. How long ______
- By the time he's thirty, Andy will have run sixteen marathons.
 By the time he's thirty, how many marathons ______
- By the time it is built, they will have spent more than a million dollars.
 By the time it is built, how much ______
- When his new book comes out, he will have written ten novels.
 When his new book comes out, how many novels ______

This page intentionally left blank

Unit 15

Future Perfect Progressive

When you want to refer to an ongoing action, state, or event or to a habitual action that will continue until or through a specific time, use the future perfect progressive.

HABITUAL ACTION: *In October*, we will have been commuting together for twenty years.

ONGOING EVENT: *By that time*, the temperature **will have been increasing** steadily for five years.

The future perfect progressive consists of three auxiliary verbs will, have, and be—and the -ing form of the main verb. The auxiliary verbs will and have come first. Next is the perfect/passive form of the verb be—been. The final element of the future perfect progressive is the -ing form of the main verb.

	Singular	Plural
First Person	I will have	we will have
	been verb + ing	been verb + ing
Second Person	you will have	you will have
	been verb + ing	been verb + ing
Third Person	he, she, it will have	they will have
	been verb + ing	been verb + ing



Complete each sentence with the future perfect progressive form of the verb in parentheses.

- 1. In December, we _____ (live) in this house for ten years.
- 3. By the time of the recital, I _______(practice) four hours a day, seven days a week.

108 The Future Tense

- 4. When the Mariners meet the Red Sox, they ______ (play) on the road for six days already.
- 5. In June, they ______ (work) together for thirty years.

Forming Negatives

To make a future perfect progressive verb negative, place *not* after the auxiliary verb *will*. will not have been going



Complete each of the following sentences with a negative form of the future perfect progressive. Use the subject and verb provided.

EXAMPLE: He, answer, not By the end of today, *he will not have been answering* his phone for a week.

1. They, talk, not

By Thursday, ______ to each other for a week.

2. The subways, run, not

By the end of the strike, ______ for six days.

- They, produce, not
 In January, ______ that type of car for three years.
- 4. The dance troupe, perform, not

At the end of the December, ______ for a whole year.

5. She, work, not On Monday, ______ for three months.

Forming Contractions

Contractions are often formed by combining pronouns and the auxiliary verb *will* or by combining the auxiliary verb *will* and *not*. You will often hear these contractions in conversation or see them in informal writing, but you will rarely find them used in formal contexts.

Remember that an apostrophe indicates that at least one letter is omitted and that the letter *i* in *will* changes to *o* in the negative contraction *won't*:

I'll have been going You'll have been going He'll have been going I won't have been going You won't have been going He won't have been going

She'll have been going	She won't have been going
It'll have been going	It won't have been going
We'll have been going	We won't have been going
They'll have been going	They won't have been going

exercise 15-3

Use the pronoun and verb given to create a sentence that contains a contraction. If not is also given, use a negative contraction.

	EXAMPLE: The foundation, donate By next year, the foundation five years.	will have been donating money to that organization for
1.	They, work, not	
	By the end of February,	the same shift for two months.
2.	They, broadcast	
	By the end of this year,	for fifty years.
3.	We, rent	
	On Friday,	this apartment for ten years.
4.	They, return	
	In June,	to the same place every summer for ten years.
5.	He, assist, not	
	By the end of this month,	us for a full year.

Forming Wh-Questions

In *wh*-questions, when the question word is the subject of the sentence, the form of the question is similar to the form of a statement.

- Statement: When the project is finished, Cheryl will have been working more than anybody else.
- *Wh*-question: When the project is finished, who will have been working more than anybody else?

When the question word is any other part of the sentence, the auxiliary verb *will* comes after the question word and is followed by the subject, the auxiliary verbs *have been*, and the *-ing* form of the main verb.

Statement: By the end of December, they will have been doing business together for twenty-five years.

Wh-question: By the end of the year, how long will they have been doing business together?

exercise	15-4

Complete the following questions based on the statements provided.

EXAMPLE: At the end of the summer, the band will have been playing together for five years. At the end of the summer, how long *will the band have been playing together*?

- By the end of June, Anne and Derrick will have been making the schedule for five years.
 By the end of June, who ______
- By Friday, the dance contestants will have been dancing for seventy-two hours.
 By Friday, how long ______
- By the end of July, we will have been using this computer for ten years.
 By the end of July, how long ______
- By Saturday, you will have been working on this paper for a whole month.
 By Saturday, how long ______
- By the end of the year, Ron will have been keeping a journal for five years.
 By the end of the year, how long ______

Summary of Tense-Aspect Combinations

TENSE/ASPECT

simple progressive perfect perfect progressive FUTURE

simple future: *will talk* future progressive: *will be talking* future perfect: *will have talked* future perfect progressive: *will have been talking*

PART IV

IMPERATIVE, PASSIVE, AND HYPOTHETICAL CONDITIONAL

As you read the units that follow, you will learn to use verbs in three special constructions: the imperative, the passive, and the hypothetical conditional.

IMPERATIVE: Be careful!

PASSIVE: We were surprised by the news.

HYPOTHETICAL CONDITIONAL: If I were you, I would look for a new job.

This page intentionally left blank

Unit 16

Imperative

When you want to give instructions or directions, you can use the imperative:

INSTRUCTION: **Mix** the ingredients together.

DIRECTION: **Turn** right at the corner.

Imperatives are used for other purposes as well:

REQUEST: Close the window, please.

WARNING: Watch out!

INVITATION: Come over to our house tonight.

WISH: Have a nice time.

Using the verb in the imperative construction is easy because there are no endings. Just use the base form (the form found in the dictionary).

Because imperatives are directed toward another person or other persons, the subject *you* is understood; that is, it is not mentioned except for emphasis.



Choose a verb from the list to complete the imperative sentences.

	answer finish	bake have	be meet	call open	drive turn
1.	Please	th	e telephone.		
2.		a nice we	eekend.		
3.		the door	, please.		
4.	Please	qı	uiet.		

114 Imperative, Passive, and Hypothetical Conditional

- 5. _____ your work by Friday.
- 6. _____ an ambulance!
- 7. _____ the cookies for fifteen minutes.
- 8. _____ me in the hotel lobby.
- 9. _____ left at the corner.
- 10. ______ safely.

Forming Negatives

To form a negative imperative, place the auxiliary verb *do* and the word *not* before the base form of the verb.

do not go

Forming Contractions: Don't

In informal or conversational situations, use a contraction.

don't go



Complete the following sentences using the negative form of the verb provided. Then rewrite the sentence using a contraction.

EXAMPLE: walk

Do not walk on the grass. *Don't walk* on the grass.

1. Be

_____ late!

2. Run

_____ on the deck of the pool.

3. Forget

_____ your homework.

4.	Lie	
	to me.	
5.	Shout at us.	
6.	Drink	
		the water.
7.	Start	the car yet.
8.	Blame	me.
9.	Boil	the water too long.
10.	Break	anything.

Forming Contractions: Let's

The contraction *let's* (for *let us*) is often used to make suggestions.

Let's go to the movies. Let's not wait any longer.

The uncontracted form is used only in very formal situations—religious ceremonies, for example.

Let us join together in prayer.

	exercise	16-3	
Use	let's <i>or</i> let's no	ot to comple	te the following sentences. Use the verb provided.
1.	make		
			something easy for dinner.
2.	forget, not		
			the tickets.
3.	stay, not		
			at the party very late.
4.	call		
			Anna and Charlie.
5.	celebrate		
			tonight.

Unit 17

Passive

The sentences that you studied in Parts I through III were in the active voice. Most of them had subjects that performed actions. In contrast, sentences in the passive voice have subjects that receive some action.

ACTIVE: George Lucas produced the film.

PASSIVE: The film was produced by George Lucas.

In passive sentences, the doer of the action is sometimes in a prepositional phrase starting with the preposition *by*, as in "by George Lucas." In other instances, there is no *by* phrase because the doer of the action is not important or is not known.

Microcomputers were used in the study.

In passive sentences, the main verb is in the perfect/passive form. You have already studied this form in Parts I, II, and III. To refresh your memory, see pages 29–30, 69, and 101. The auxiliary *be* precedes the perfect/passive form of the main verb.

Oranges are grown in Florida.

In the present tense, regular verbs follow this pattern:

	Singular	Plural
First Person	I am verb + ed	we are verb + ed
Second Person	you are verb + ed	you are verb + ed
Third Person	he, she, it is verb + ed	they are verb + ed

Contracted forms: I'm, you're, he's, she's, it's, we're, they're

The pattern for regular verbs in the past tense is as follows:

	Singular	Plural
First Person	I was verb + ed	we were verb +ed
Second Person	you were verb + ed	you were verb + ed
Third Person	he, she, it was verb + ed	they were verb + ed

No contracted forms

Both the modal verb *will* and the auxiliary verb *be* are used to signal the future:

	Singular	Plural
First Person	I will be verb + ed	we will be verb + ed
Second Person	you will be verb + ed	you will be verb + ed
Third Person	he, she, it will be verb + ed	they will be verb + ed

Contracted forms: I'll, you'll, he'll, she'll, it'll, we'll, you'll, they'll

For the perfect/passive forms of irregular verbs, consult the appendix.

exercise	17-1
----------	------

Complete each passive sentence with the form of the verb indicated in parentheses. Then rewrite the sentence using a pronoun and, if possible, a contraction.

EXAMPLE: The experiment *will be performed* (perform, future) tomorrow. *It'll be performed* tomorrow.

1.	James	_ (reward, future) for his work.
2.	The students	(affect, past) by the changes in the tax law.
3.	Newspapers	(deliver, present) daily.
4.	Potatoes	(grow, present) in Idaho.
5.		(announce, past) yesterday.
6.	Your schedules	(change, future) next week.
7.	The soccer match	(reschedule, future).
8.	All the students in class	(invite, present) to the party.
9.	Carmen	(blame, past) for the error.
10.	The house	(destroy, past).

Progressive Verbs in the Passive Voice

Progressive verbs in the passive voice have an additional auxiliary verb *be*, which has the progressive *-ing* ending: *being*.

Present progressive verbs in the passive voice follow this pattern:

	Singular	Plural
First Person	I am being verb + ed	we are being verb +ed
Second Person	you are being verb + ed	you are being verb + ed
Third Person	he, she, it is being verb + ed	they are being verb + ed

Contracted forms: I'm, you're, he's, she's, it's, we're, they're

Past progressive verbs are similar, but the tense of the first auxiliary be changes:

	Singular	Plural
First Person	I was being verb + ed	we were being verb + ed
Second Person	you were being verb + ed	you were being verb + ed
Third Person	he, she, it was being verb + ed	they were being verb + ed

No contracted forms

The future progressive is rarely used, so it will not be presented here.



Complete each passive sentence with the form of the verb indicated in parentheses. Then rewrite the sentence using a pronoun and, if possible, a contraction.

EXAMPLE: A new rocket *is being designed* (design, present progressive). *It's being designed*.

- 1. This event ______ (broadcast, present progressive) around the world.
- 2. New uses for recycled materials ______ (develop, present progressive).
- 3. The luggage ______ (carry, past progressive) to the plane when one of the suitcases popped open.
- 4. The issues ______ (discuss, past progressive) when we arrived.
- 5. Your job application ______ (consider, present progressive).

120 Imperative, Passive, and Hypothetical Conditional

6.	Our passports	(check, past progressive) when the alarm rang.
7.	New council members	(elect, present progressive) this year.
8.	That store problems.	close, present progressive) because of safety
9.	The protestors	(ignore, past progressive) by the politicians.
10.	Donations	- (collect, present progressive) for the poor.

Perfect Verbs in the Passive Voice

Perfect verbs in the passive voice have two auxiliary verbs—*have*, which carries tense, and *be*, which is in the perfect/passive form *been*.

Present perfect verbs in the passive voice follow this pattern:

	Singular	Plural
First Person Second Person	I have been verb + ed you have been verb + ed	we have been verb + ed you have been verb + ed
Third Person	he, she, it has been verb + ed	they have been verb + ed

Contracted forms: I've, you've, he's, she's, it's, we've, they've

Past perfect verbs are similar, but the form of the first auxiliary changes to *had* to indicate the past tense:

	Singular	Plural
First Person	I had been verb + ed	we had been verb + ed
Second Person	you had been verb + ed	you had been verb + ed
Third Person	he, she, it had been verb + ed	they had been verb + ed

Contracted forms: I'd, you'd, he'd, she'd, it'd, we'd, they'd

Future perfect verbs include the modal verb *will*, as well as the auxiliaries *have* and *be*:

	Singular	Plural
First Person	I will have been verb + ed	we will have been verb + ed
Second Person	you will have been verb + ed	you will have been verb + ed
Third Person	he, she, it will have been verb + ed	they will have been verb + ed

Perfect progressive verbs in the passive voice are extremely rare; they will not be presented here.

exercise	17-3

Complete each passive sentence with the form of the verb indicated in parentheses. Then rewrite the sentence using a pronoun and, if possible, a contraction.

EXAMPLE: The lost information *has been retrieved*. (retrieve, present perfect). *It's been retrieved*.

1. My brother ______ (promote, present perfect). 2. The jobs ______ (assign, future perfect) by the time we arrive. 3. My parents ______ (delay, past perfect) at the airport, so they were late. 4. The work ______ (finish, future perfect) when the director meets with us. 5. Her first book ______ (praised, past perfect) highly. 6. Amy and I ______ (notify, future perfect) of any problems before we leave. 7. The arrangements ______ (make, present perfect). 8. The job ______ (offer, present perfect) to Laila. 9. The report ______ (revise, present perfect). 10. The roads ______ (improve, past perfect) since my previous visit.

Forming Negatives

To form a negative sentence, place the word *not* after the first auxiliary verb.

Examples: is not spoken, is not being written, has not been read, will not have been noticed



Make each of the following sentences negative.

EXAMPLE: The cause of the fire was discovered. The cause of the fire was not discovered.

- 1. The game was canceled.
- 2. Rita has been fired.
- 3. By this time next year, the project will have been completed.
- 4. Some of the important issues are being discussed.
- 5. Our bags are being searched.
- 6. Your x-rays will be returned to you.
- 7. The recent findings are being presented to the public.
- 8. The cell phone had been taken from the car.
- 9. This computer has been used before.
- 10. The document is being prepared by the secretary.

Forming Questions

Passive questions are formed in two ways. For yes/no questions and for *wh*-questions in which the question word is not the subject, the first (or only) auxiliary verb begins the question and is followed by the subject.

Has the letter been sent? When will the letter be sent?

When the question word is the subject, it begins the question and is followed by the auxiliary and main verbs.

What was sent?

exercise 17-5

Rewrite the following statements as yes/no questions.

EXAMPLE: The report was revised. Was the report revised?

- 1. All questions were answered.
- 2. Everyone has been notified of the cancellation.
- 3. The basketball game will be broadcast.
- 4. The road is being repaired.
- 5. Enough evidence had been collected.
- 6. He was impressed by the report.
- 7. The costs for the project have been calculated.
- 8. Jobs are being cut.

124 Imperative, Passive, and Hypothetical Conditional

- 9. Solutions to the problem are being explored.
- 10. The clock will be fixed tomorrow.

exercise	17-6
----------	------

Con	plete the following questions based on the statements provided.
	EXAMPLE: His car was stolen.
	What was stolen?
1.	Catherine Haley has been elected.
	Who
2.	The cave was explored.
	What
3.	Shoshona was given a scholarship.
	Who
4.	Pineapple is grown in Hawaii.
	What
5.	My old teacher is being honored at the special dinner tonight.
	Who
6.	The invitations are being sent on Friday.
	When
7.	The books were moved to the new library last year.
	When
8.	The new lights are being installed in all the classrooms.
	Where
9.	Thirty-two credits are required for graduation.
2.	How many credits

10. The furniture was damaged in the fire.

What____

Unit 18

Hypothetical Conditional

The sentences you will study in this unit have two parts: an *if* clause and a main clause. The *if* clause consists of a condition that is either slightly possible or impossible; the main clause states the consequences of the condition mentioned in the *if* clause.

SLIGHTLY POSSIBLE: If he felt better, he would come with us.

IMPOSSIBLE: If my aunt were still alive, she would be a hundred years old today.

To form a hypothetical conditional that refers to present or future time, use the simple past tense in the *if* clause; use a modal verb (either *would*, *might*, or *could*) and the base form of the main verb in the main clause.

If he studied more, he would earn better grades.

In formal English, *were* is used in the *if* clause, even following the first- and third-person singular pronouns.

If I were you, I would look for a job.

If she **were** here, we could leave.

To form a hypothetical conditional that refers to past time, use the past perfect in the *if* clause; use *would have, might have*, or *could have* and the perfect/passive form of the main verb in the main clause.

If they had asked earlier, I could have helped them.



Complete each conditional sentence with the correct form of the verb in parentheses. Each sentence refers to either present or future time. In the main clause, use would before the base form of the verb.

1. If I _____ (be) the director, I _____ (change) the policy.

126 Imperative, Passive, and Hypothetical Conditional

If you _______ (check) your e-mail more often, you _______ (know) about the assignments.
 If we _______ (commute) together, the drive _______ (cost) less.
 If he _______ (have) more time, he _______ (go) to the game with us.
 If Emma _______ (visit) us on Thursday, she _______ (meet) my sisters.
 If you _______ (mail) the package today, they _______ (receive) it by Friday.
 If they _______ (lower) their prices, more people _______ (shop) there.
 If we _______ (earn) more money, we _______ (buy) a new car.
 If he _______ (be) here, he _______ (tell) a joke.

exercise

18-2

Complete each conditional sentence with the correct form of the verb in parentheses. Each sentence refers to past time. In the main clause, use would have before the perfect/passive form of the verb.

1. If it _____ (rain), they _____ (cancel) the game.

- 2. If you _____ (be) on the roller coaster, you _____ (be) sick.
- 3. If I _____ (know) about the detour, I _____ (take) another route.
- 4. If she _____ (follow) the directions, she _____ (be) on time.
- 5. If I _____ (study) harder, I _____ (pass) the exam.
- 6. If he _____ (be) more productive, he _____ (receive) a promotion.
- 7. If they ______ (raise) tuition, the students ______ (protest).
- 8. If they _____ (repair) the car yesterday, we _____ (leave) today.
- 9. If you ______ (revise) your paper, your main points ______ (be) clearer.
- 10. If I ______ (be) the manager, I ______ (hire) Yoshi.

PART V

PHRASAL VERBS AND MODAL AUXILIARY VERBS

As you study the units that follow, you will learn about two special types of verbs: phrasal verbs and modal auxiliary verbs. Phrasal verbs are verb-particle combinations, such as *look up* in *I'll look up his phone number*. Modal auxiliary verbs are auxiliaries that signal such meanings as obligation and possibility. Although you have been introduced to modal auxiliary verbs in previous units (*will* and *would*, for example), in Part V you will learn more about the subtle shades of meaning that tense and aspect add to these verbs.

This page intentionally left blank

Unit 19

Phrasal Verbs

Phrasal verbs are combinations of verbs and particles. Common particles include *in*, *on*, *off*, *up*, *down*, and *out*. Verb + particle combinations carry their own meanings. In other words, the verb and the particle work together to create meaning.

The plane took off ten minutes ago. ["left the ground"]

We turned in our papers. ["submitted"]

You can find the definitions of phrasal verbs in most dictionaries made for learners of English.

Phrasal verbs can appear in all the tense-aspect combinations you have studied so far. The following chart includes the tense-aspect combinations for *turn up*:

	Present	Past	Future
Simple	turn/turns up	turned up	will turn up
Progressive	am/is/are	was/were	will be
	turning up	turning up	turning up
Perfect	has/have	had turned	will have
	turned up	up	turned up
Perfect	has/have been	had been	will have been
Progressive	turning up	turning up	turning up

19-2

Complete the following chart using the correct forms of the phrasal verb go out. Remember that go is an irregular verb.

	Present	Past	Future
Simple			
Progressive			
Perfect			
Perfect Progressive			

exercise

Complete each sentence with the form of the phrasal verb indicated in parentheses.

EXAMPLE: They *took apart* (take apart, simple past) the engine.

- 1. The towing company ______ (take away, present perfect) the old car.
- 2. He ______ (put on, past progressive) his hat when the doorbell rang.
- 3. We ______ (find out, simple future) the results today.
- 4. I ______ (look up, present progressive) their phone number.
- 5. I ______ (sign up, future progressive) for four courses this term.
- 6. The planning committee ______ (put off, past perfect) the event once again.
- 7. Ray ______ (read through, future perfect) the report by Friday.
- 8. The publishing company ______ (put out, present perfect progressive) a new book every month.
- 9. By the end of the day, the actors ______ (go over, future perfect progressive) their lines for ten hours.
- 10. We ______ (take out, simple present) the trash every Thursday night.
- 11. The tour guide ______ (point out, simple past) some important sites.
- 12. For years, Lixing ______ (pay back, past perfect progressive) his loan month by month.

Phrasal Verbs in the Passive Voice

	Present	Past	Future
Simple	am/is/are picked up	was/were picked up	will be picked up
Progressive	am/is/are being picked up	was/were being picked up	NOT COMMON
Perfect	has/have been picked up	had been picked up	will have been picked up
tercise 19)-3		

Phrasal verbs may also be used in the passive voice:

Complete the following chart using the correct passive forms of the phrasal verb set up. Remember that set is an irregular verb.

	Present	Past	Future
Simple			
Progressive			NOT COMMON
Perfect			

exercise 19-4

Complete each sentence with the passive form of the phrasal verb indicated in parentheses.

EXAMPLE: The interviews were written up (write up, simple past) in time for the conference.

- 1. All the food at the party ______ (eat up, past perfect).
- 2. Our car _____ (block in, simple past) by another car.
- 3. The fire _____ (put out, present perfect).
- 4. His photograph ______ (blow up, simple future) and published in the local newspaper.
- 5. The project ______ (slow down, present progressive) by endless regulations.
- 6. Change ______ (bring about, simple present) only through much effort.
- 7. Their house ______ (break into, past progressive), so we called the police.
- 8. By next year, three new products ______ (bring out, future perfect).

Separable Phrasal Verbs

Phrasal verbs that take direct objects are often separable: the direct objects can be placed between the verb and the particle.

Angela **threw away** *the letter*. Angela **threw** *the letter* **away**.

When the direct object is a pronoun, it must be placed between the verb and the particle.

Angela threw *it* away.



Rewrite the following sentences so that the direct object is between the verb and the particle. Then rewrite the sentence replacing the direct object with a pronoun.

EXAMPLE: The instructor quickly passed out the exams. *The instructor quickly passed the exams out. The instructor quickly passed them out.*

- 1. She brought back the books yesterday.
- 2. They called off the game.
- 3. I checked out the book on Monday.
- 4. I crossed out some names.
- 5. Someone turned off the washing machine.
- 6. I called up my parents last night.

- 7. She closed up her suitcase and put it on the scale.
- 8. I cleaned out my desk this morning.
- 9. She wrote down the number.
- 10. They gave away their old furniture.
- 11. Victor helped out his sister.
- 12. She took down a map and gave it to us.

Forming Negatives

You studied the ways to make verbs negative in Parts I, II, and III. Phrasal verbs follow these same patterns.

Active Voice			
TENSE/ASPECT	PRESENT	PAST	FUTURE
simple	does/do not turn out	did not turn out	will not turn out
progressive	am/is/are not turning out	was/were not turning out	will not be turning out
perfect	has/have not turned out	had not turned out	will not have turned out
perfect progressive	has/have not been turning out	had not been turning out	will not have been turning out

134 Phrasal Verbs and Modal Auxiliary Verbs

Passive Voice			
Tense/Aspect	PRESENT	PAST	FUTURE
simple	am/is/are not picked up	was/were not picked up	will not be picked up
progressive	am/is/are not being picked up	was/were not being picked up	NOT COMMON
perfect	has/have not been picked up	had not been picked up	will not have been picked up

evercise 19-6

Make each of the following sentences negative.

EXAMPLE: The wind blew it down. The wind did not blow it down.

- 1. Jacob is writing down the address.
- 2. She has booted up the computer.
- 3. The hot weather was wearing us down.
- 4. The books were brought back yesterday.
- 5. The painting on the sidewalk has been washed off.
- 6. I am bringing my friend over tonight.
- 7. They vote down most proposals.

8. He made up the story.

9. I will print out my paper on that printer.

- 10. The report was turned in on time.
- 11. She set it down carefully.
- 12. They had been locked out of their car before.

This page intentionally left blank

Unit 20

Modal Auxiliary Verbs

Modal auxiliary verbs appear before main verbs. They are used for a number of purposes. Here are some of the most common:

INDICATE ABILITY: She can speak English.

GIVE ADVICE: You **should** see a doctor.

EXPRESS CERTAINTY: We will finish by 8:00.

INDICATE POSSIBILITY: It may rain tonight.

INDICATE OBLIGATION: You **must** attend the last class.

GIVE PERMISSION: You may use your dictionaries during the exam.

INDICATE PAST HABIT: When I was little, we **would** go swimming every day.

Unlike other verbs, modal verbs have only one form. In other words, no *-s* is added to modal verbs to indicate third-person singular.

He/she/it can/should/will/may/must move.

exercise 20-1

Complete each sentence with the modal auxiliary verb that provides the meaning indicated in parentheses.

- 1. You _____ (certainty) receive a flight confirmation in the mail.
- 2. We _____ (advice) leave in ten minutes.
- 3. There _____ (possibility) be a storm tonight.
- 4. A notary public ______ (obligation) sign the form.
- 5. Alicia _____ (ability) draw well.

138 Phrasal Verbs and Modal Auxiliary Verbs

- 6. As a child, he _____ (past habit) play soccer every day.
- 7. _____ (permission) I borrow your pencil?
- 8. Pets _____ (obligation) be on leashes.
- 9. I ______ (possibility) leave work early tonight.
- 10. The package ______ (certainty) be delivered by noon.
- 11. They _____ (advice) be more careful.
- 12. _____ (ability) you come with us on Saturday?
- 13. You ______ (permission) enter the restricted area.
- 14. When we lived in San Diego, we ______ (past habit) often go to the beach.

Semi-Modal Auxiliary Verbs

English also has semi-modal auxiliary verbs. They are used for many of the same purposes as modal auxiliary verbs.

INDICATE ABILITY: He **is able to** speak three different languages.

GIVE ADVICE: You **ought to** finish the report.

EXPRESS CERTAINTY: We are going to complete the project tonight.

INDICATE OBLIGATION: You have to attend the meeting.

INDICATE PAST HABIT: We used to play basketball together.

Unlike one-word modal verbs, most semi-modals are marked for number and tense.

I **am** able to go. You **have** to give a speech. We **are** going to leave. They **have** to work late. I was able to go. You had to give a speech. We were going to leave. They had to work late.

Used to is an exception. It has only one form and always refers to the past. *Ought to* is another exception. It does not change form; however, the main verb that follows it can.

It **ought to** be easy.

It **ought to** have been easy.



Complete each sentence with the semi-modal verb that provides the meaning indicated in parentheses. Use present tense forms.

1. You ______ (certainty) receive an award at the ceremony.

2. We _____ (advice) exercise daily.

- 3. Jorge and I _____ (past habit) play in a band.
- 4. We ______ (obligation) pay our tuition by Friday.
- 5. Devin ______ (ability) run the mile in five minutes.
- 6. I ______ (past habit) live in New York City.
- 7. He ______ (advice) take a multivitamin every morning.
- 8. You ______ (obligation) have a password.
- 9. They ______ (ability) help us move into our new apartment.
- 10. The concert _____ (certainty) start at 8:00.



Complete each sentence with the semi-modal verb that provides the meaning indicated in parentheses. Use the past tense if possible.

- 1. It ______ (certainty) rain, so we left early.
- 2. She _____ (advice) have rested.
- 3. We ______ (obligation) pay a service charge.
- 4. The teacher _____ (ability) remember everyone's name.
- 5. I ______ (certainty) go with them, but then I got sick.
- 6. My father _____ (advice) have had a checkup yesterday.
- 7. Amber ______ (obligation) retype her paper, because she lost her disk.
- 8. They ______ (ability) hike long distances when they were young.

Combining Semi-Modals

Sometimes semi-modals can be used with other semi-modals or after some regular modals.

They **are going to have to** finish their papers by Friday. [semi-modal + semi-modal] I **will have to** call you back later. [modal + semi-modal]



Underline the modals and circle the semi-modals in the following sentences.

- 1. I might be able to help you on Thursday.
- 2. They are going to be able to take a vacation next month.
- 3. She might have to quit her job.
- 4. You are going to have to work hard.
- 5. We will have to take notes at the lecture.

Forming Negatives

To make a modal negative, place not after it.

I should **not** eat so much at lunch.

Write the combination of *can* and *not* as one word: *cannot*. Write the other combinations as two words.

To make a semi-modal containing the verb be negative, place not directly after the be verb.

Our teacher is not going to cancel the exam.

To make a semi-modal containing the verb *have* negative, place the auxiliary verb *do* and *not* before it.

Jay **does not** have to go to class today.



Complete each of the following sentences using a negative form of the modal or semi-modal provided.

EXAMPLE: We, be going to *We are not going to* go to the movies tonight.

1. You, should

______ smoke in this restaurant.

2. We, can

_ escape the heat today.

3.	Martin, be able to		
		find his books.	
4.	The supervisor, be going	to	
		be happy.	
5.	They, may		
		stay very long.	
6.	You, must		
		tell anyone.	
7.	We, would		
	When we were little,		go inside until 10:00.
8.	They, will		
	For some reason,		answer their phone.
9.	I, have to		
	Tomorrow,	get up	o early.
10.	You, should		
		worry so much.	

Forming Contractions

Contractions are commonly used in conversation and informal writing.

are + not = aren't do + not = don't cannot = can't will + not = won't is + not = isn't does + not = doesn't should + not = shouldn't must + not = mustn't

May not is never contracted.

142 Phrasal Verbs and Modal Auxiliary Verbs

exercise	20-6
----------	------

Rewrite the sentences in exercise 20-5 using contractions. If may not appears, leave the line blank.

1.	
2.	
3.	
4.	
5.	
6.	
10.	

Modal Perfect Verbs

Modal perfect verbs follow these patterns:

ACTIVE VOICE: modal + *have* + perfect/passive form of the verb

PASSIVE VOICE: modal + *have been* + perfect/passive form of the verb

These are some of the common uses:

EXPRESSION OF REGRET: I should have tried harder.

CRITICISM OF A PAST ACTION OR LACK OF ACTION: He **should have** told me. She **could have** at least called. They **ought to have** told me.

EXPRESSION OF AN EXPECTATION ABOUT AN EVENT THAT MAY NOT HAVE HAPPENED: They **should have** arrived by now.

GUESS ABOUT A PAST EVENT: The window **may have been** shattered by the wind. I **might have** met him before.

STRONG CONJECTURE ABOUT A PAST EVENT: Someone **must have** stolen my purse.

exercise 20-7

Complete each sentence with the modal perfect verb that provides the meaning indicated in parentheses.

- 1. I ______ (regret, active voice) sent her a birthday card.
- 2. We ______ (expectation, active voice) heard from them by now.
- 3. They ______ (criticism, active voice) invited everyone in class, not just a few people.
- 4. The store ______ (guess, passive voice) closed early because of an emergency.
- 5. The Angels ______ (strong conjecture, active voice) won.
- 6. By this time, everyone ______ (expectation, active voice) been ready.
- 7. You ______ (guess, active voice) lost your wallet in the café.
- 8. I ______ (regret, active voice) brought an umbrella.
- 9. There ______ (strong conjecture, active voice) been an accident in this intersection.
- 10. The package ______ (criticism, passive voice) delivered earlier.

This page intentionally left blank

PART VI

GERUND AND INFINITIVE COMPLEMENTS

Gerunds and infinitives are verb forms, but they are not used as the main verbs in sentences. Gerunds are formed by adding *-ing* to the base form of a verb: *running, talking, doing.* (The *-ing* form is often called the *present participle.*) Infinitives consist of two parts: the infinitive marker *to* and the base form of a verb: *to run, to talk, to do.* Gerunds and infinitives can follow main verbs.

She enjoys **playing** the guitar.

He promised **to sing** for us.

Some verbs, such as *enjoy*, are followed by gerunds. Others, such as *promise*, are followed by infinitives. But some verbs can be followed by either gerunds or infinitives.

I like reading mysteries.

I like to read mysteries.

Generally, gerunds signal that an action has happened or is especially vivid. Infinitives indicate future or hypothetical events. This page intentionally left blank

Unit 21

Gerunds

Gerunds have four forms:

SIMPLE: She avoids driving during rush hour.

PERFECT: He admits having taken the documents.

PASSIVE: They dislike always being put in the last row.

PASSIVE PERFECT: I appreciate **having been given** this opportunity.

The following verbs can be followed by gerunds but cannot be followed by infinitives:

admit	appreciate	avoid	consider
delay	deny	dislike	enjoy
finish	keep	mind	miss
quit	recommend	risk	suggest

exercise 21-1

Complete each sentence with the form of the gerund indicated in parentheses.

EXAMPLE: Albert considered *living* (live, simple) abroad for a year.

- 1. My brother and his wife delayed ______ (have, simple) children until they were settled.
- 2. I miss _____ (surprise, passive) on my birthday by my grandfather.
- 3. The politician denied ______ (mention, perfect) a possible tax increase.

148 Gerund and Infinitive Complements

- 4. I keep _____ (try, simple) his number, but he doesn't answer.
- 5. They didn't mind ______ (invite, passive perfect) at the last minute.
- 6. The doctor recommended ______ (eat, simple) more fruits and vegetables.
- 7. I appreciate ______ (choose, passive perfect) as your representative.
- 8. The committee finished ______ (review, simple) the applications yesterday.
- 9. We admitted ______ (be, perfect) the source of the trouble.
- 10. He dislikes _____ (treat, passive) as a child.
- 11. The tour guide suggested ______ (stop, simple) for lunch at this restaurant.
- 12. Fortunately, we avoided ______ (give, passive) a ticket.
- 13. For some reason, she quit ______ (play, simple) the piano a year ago.
- 14. When he made the repair, he risked ______ (damage, simple) the whole system.
- 15. We enjoyed ______ (introduce, passive) to your family.

exercise 21-2

Use gerunds to answer the following questions.

EXAMPLE: What sport do you like playing? *I like playing soccer.*

- 1. What do you enjoying doing on holidays?
- 2. What have you avoided doing in the past year?
- 3. What do you dislike doing on the weekend?

4. What story did you like being told when you were a child?

5. Whom do you miss seeing whom you cannot see now?

Unit 22

Infinitives

Infinitives have a number of forms. These are the most common:

SIMPLE: Eva wants to become a lawyer.

PROGRESSIVE: They seem to be telling the truth.

PERFECT: He hopes to have finished his work by next Friday.

PASSIVE: Anna deserves to be promoted.

PASSIVE PERFECT: We pretended to have been surprised.

The following verbs can be followed by infinitives but cannot be followed by gerunds:

agree	choose	decide	deserve
expect	fail	hope	intend
manage	need	offer	plan
pretend	promise	seem	want

exercise 22-1

Complete each sentence with the form of the infinitive indicated in parentheses.

EXAMPLE: Janine managed *to find* (find, simple) an apartment on the first day of her search.

- 1. I plan _____ (work, progressive) full-time next year.
- 2. He agreed _____ (pay, simple) me for the photographs.
- 3. She hopes _____ (earn, perfect) a raise by the end of this year.
- 4. The child pretended ______ (faint, perfect).

150 Gerund and Infinitive Complements

- 5. Shoba deserves _____ (hire, passive) for the new position.
- 6. Everyone offered _____ (help, simple) us.
- 7. The announcement seems ______ (leak, passive perfect) to the press.
- 8. In order to get that job, he needs _____ (network, progressive).
- 9. The director expected ______ (receive, perfect) the report by now.
- 10. The reporter had wanted ______ (give, passive) a different assignment.
- 11. I promise _____ (meet, simple) you there at 5:00.
- 12. My parents decided ______ (stay, simple) an extra week.
- 13. He failed ______ (turn in, simple) the work on time.
- 14. Our neighbors intend _____ (move, simple) next year.
- 15. The company chose _____ (close, simple) one of the plants.

exercise 22-2

Use infinitives to answer the following questions.

EXAMPLE: What did you expect to learn in this book? *I expected to learn about English verbs.*

- 1. Where do you plan to go this weekend?
- 2. Where do you intend to be next year at this time?
- 3. What do you need to buy this week?
- 4. What do you want to have for dinner?
- 5. What do you expect to study next term?

Verbs Followed by a Noun Phrase and an Infinitive

Some verbs are followed by both a noun phrase (a pronoun or a noun and any of its modifiers) and an infinitive:

advise	allow	cause	encourage
invite	order	permit	persuade
require	teach	tell	urge



Complete each of the following sentences using the noun phrase provided and the simple form of the infinitive.

EXAMPLE: us, go The teacher encouraged *us to go* to the lecture.

1. him, exercise

Dr. Olson advised ______ more frequently.

2. us, attend

Carl invited ______ his piano recital.

3. my sister, ride

My brother taught ______ a bike.

4. me, turn

He told ______ left at the corner.

5. people, touch

The museum guide permitted ______ some of the exhibits.

- Brent and me, be
 The accident caused ______ more careful the next time.
- local artists, hang
 Laura Adams allowed ______ their paintings in her restaurant.
- 8. the protesters, leave
 The police ordered ______.
- 9. me, rethink
 My parents persuaded _____ my plan.

- 11. Robyn, major

Mr. Pruett encouraged ______ in biology.

12. everyone, conserve

The president urged ______ energy.

Unit 23

Gerunds or Infinitives

Some verbs can be followed by either gerunds or infinitives. Sometimes there is no significant difference in meaning between a sentence with a gerund and a sentence with an infinitive.

He began humming.

He began to hum.

The most common verbs falling into this category are the following three verbs dealing with time:

begin continue start

The verb stop, however, is used to express two different meanings.

We stopped singing. [The singing has ended.]

We stopped to sing. [The singing has not started yet.]

After verbs dealing with emotion, the gerund is generally used to express the vividness of an action, an event, or a state or to indicate its actual occurrence. The infinitive usually indicates a future, potential, or hypothetical action, event, or state.

I usually prefer **cooking** my own food, but tonight I would prefer **to go** out.

The following verbs fall into this category:

hate like love prefer

Some verbs dealing with memory signal different time sequences, depending on whether a gerund or an infinitive is used.

I remember **locking** the door. [The door was locked; then the action of locking was remembered.]

I remembered **to lock** the door. [The remembering of a responsibility took place before the action of locking was performed.]

The following verbs fall into this category:

remember forget regret

exercise 23-1

Underline the gerund or infinitive. Circle the reason that the gerund or the infinitive is used. If either a gerund or infinitive could be used, circle "No significant change in meaning."

1.	It started to rain.		
	Memory of action	Vivid depiction	No significant change in meaning
2.	I remembered to bring a lunc	h.	
	Memory to perform action	Vivid depiction	No significant change in meaning
3.	He regretted quitting that job).	
	Memory of action	Memory to perform a	Action Vivid depiction
4.	They continued to talk during	g the entire movie.	
	Actual occurrence	Vivid depiction	No significant change in meaning
5.	My friends and I love going to	the beach.	
	Memory of action	Vivid depiction	No significant change in meaning
6.	I would hate to clean up that	mess.	
	Actual occurrence	Hypothetical occurrent	nce Vivid depiction
7.	Laxmi remembers returning	the books to the library	7.
	Memory of action	Memory to perform a	Action Vivid depiction
8.	My neighbors like throwing h	uge parties.	
	Actual occurrence	Vivid depiction	Potential occurrence
9.	The car began to make strang	ge noises.	
	Actual occurrence	Vivid depiction	No significant change in meaning
10.	I prefer to take classes at nigh	t.	
	Vivid depiction	Potential occurrence	No significant change in meaning

Review Exercises

Use the following twenty-five review exercises to check your understanding of each of the parts of this workbook. If you are not satisfied with your results, review the appropriate chapter and do the exercise again.

Unit 1: Simple Present



Complete each question or sentence based on the statement provided.

EXAMPLE: Classes begin in September. When *do classes begin*?

156 **Review Exercises**

My sister	lives in Chicago.
10. Doe	28
	sister doesn't
12. Whe	ere
	hers meet on Friday afternoons.
13. Do	
14. The	e teachers don't
15. Whe	en

Unit 2: Be Verb Forms, Simple Present



Complete each sentence with the simple present form of the verb be. Then rewrite the sentence using a contraction.

EXAMPLE: I am from Mexico. *I'm from Mexico*.

1. It ______ simple.

2. We ______ in a traffic jam.

3. There ______ a parking lot next to the restaurant.

4. I ______ tired today.

5. They ______ at home.

6. She _____ my sister.

7.	You	_ right.
8.	It s	
9.		a free concert today.
10.	I ii	n a hurry.
11.	Не	a doctor.
12.	You	_ next.
13.	They	teammates.
14.	We	at home.
15.	She	_ busy right now.

Unit 3: Present Progressive (Be Verb + -ing)



Complete each sentence with the present progressive form of the verb provided. If not is also provided, place it appropriately in the sentence. Then rewrite the sentence using a contraction.

EXAMPLE: Jason *is not going* (not go) to the party tonight. Jason *isn't going to the party tonight.*

- 1. I ______ (study) for a test right now.
- 2. It ______ (not rain) anymore.

Review Exercises

3.	you (not come) to class today?
4.	We (move) to another apartment.
5.	She (watch) television tonight.
6.	They (not tell) anyone about the accident.
7.	I (clean) the kitchen tomorrow.
8.	He (work) overtime today.
9.	You (call) me tonight, right?
10.	My parents (not visit) this weekend.
11.	Someone (knock) on the door.
12.	This computer (not work).
13.	You (do) well in this course.
14.	We (not see) eye to eye.
15.	Everything (go) on sale because the store (close) permanently.

Unit 4: Present Perfect



Complete each sentence with the perfect/passive form of the verb provided. If not is also provided, place it appropriately in the sentence. Then rewrite the sentence using a contraction.

EXAMPLE: The workers <i>have not finished</i> (not finish) yet.	
The workers haven't finished yet.	

1.	It	(be) a long day.
2.		(live) in many countries.
3.	Who	(not complete) the assignment?
4.	We	(not have) much rain this year.
5.	You	(write) a great song.
6.	They	(not return) yet.
7.	I	(not sleep) well lately.
8.	Lee	(not give) his report.
9.	There	(not be) any accidents this year.
10.		(move) to another apartment.
11.	We	– (not know) each other very long.

160 **Review Exercises**

12.	It (rain) all day.
13.	They (find) the perfect apartment.
14.	Everyone (hear) the news.
15.	Who (not make) a mistake?

Unit 5: Present Perfect Progressive



Complete each question or sentence based on the statement provided.

EXAMPLE: It has been raining a long time. Has *it been raining a long time*?

They have been discussing the problem.

1.	Have
2.	They haven't
She	has been living in the same house for thirty years.
3.	Has
4.	How long
He	has been waiting a long time.
5.	He hasn't
6.	How long
You	have been listening closely.
7.	You haven't
8.	Have

They have been getting ready for the upcoming game.

9. They haven't
10. Have
They have been monitoring the situation closely.
11. Have
12. They haven't
We have been working together for twenty years.
13. Have
14. How long
15. We haven't

Unit 6: Simple Past

exercise R-6

Complete each sentence with the simple past form of the verb in parentheses. Then rewrite the sentence in the negative, using the contraction didn't.

EXAMPLE: I *heard* (hear) the news. I didn't hear the news.

- 1. The bus _____ (leave) on time.
- 2. I ______ (like) the movie.
- 3. Jason ______ (remember) the password.
- 4. Sara _____ (know) the answer.
- 5. You ______ (tell) the truth.

162 **Review Exercises**

6.	I (call) my parents last night.
7.	We (order) enough pizza for everyone.
8.	They (sell) their house.
9.	She (forget) my name.
10.	We (have) enough money.
11.	The president (attend) the conference.
12.	It (snow) last night.
13.	They (finish) by the deadline.
14.	He (play) video games all day.
15.	The whole family (go) to Disneyland.

Unit 7: Be Verb Forms, Simple Past



Choose the correct verb. Then rewrite the sentence as a yes/no question.

EXAMPLE: Everyone **was/were** happy. *Was everyone happy*?

1. The room **was/were** too dark.

- 2. There **was/were** an accident in front of our apartment building.
- 3. The students in the class was/were from many different countries.
- 4. The news was/were good.
- 5. Her parents was/were late.
- 6. The people next to you **was/were** from Australia.
- 7. There **was/were** empty seats on the plane.
- 8. Your teacher **was/were** nice.
- 9. The instructions was/were clear.
- 10. Everyone was/were healthy.
- 11. The flight was/were on time.
- 12. No one **was/were** ready.
- 13. The sidewalks **was/were** slippery.
- 14. The concert tickets was/were expensive.
- 15. The store was/were open late during the holiday season.

Unit 8: Past Progressive (Be Verb + -ing)

exercise R-8

Complete each sentence with the past progressive form of the verb in parentheses.

EXAMPLE: No one *was complaining* (complain).

- 1. In 2018, he ______ (take) classes in computer science.
- 2. I ______ (think) about you all day.
- 3. Nothing _____ (happen).
- 4. By 6:00 P.M., the guests _____ (arrive).
- 5. I read an interesting article while I _____ (wait) for you.

6. The sun ______ (shine) just a few minutes ago.

- 7. When they arrived at the gate, the other passengers ______ (board).
- 8. Three years ago, we ______ (live) in Hawaii.
- 9. The buses ______ (run) late yesterday.
- 10. You ______ (sleep) when I got home.
- 11. Everyone ______ (talk) about the game.
- 13. Who ______ (wave) at you?
- 14. Last year he ______ (work) as a ski instructor.
- 15. I did the dishes while I ______ (listen) to a podcast.

Unit 9: Past Perfect



Complete each hypothetical statement with the past perfect form of the verb in parentheses. If not is also provided, make a contraction with not.

EXAMPLE: I wish I hadn't forgotten (forget, not) my glasses.

- 1. If Joe ______ (leave) home earlier, he wouldn't have missed the bus.
- 2. I would feel better if I ______ (sleep) longer last night.
- 3. She would have completed the project if the printer ______ (break, not).
- 4. If the plane ______ (be) on time, we wouldn't be in this traffic jam right now.
- 5. I wish it ______ (rain, not) all day.
- 6. If Marie ______ (feel) better, she would have come along.
- 7. We wouldn't have gotten lost if there ______ (be) more signs.

8. I wish you ______ (tell) me about your troubles sooner.

- 9. If they ______ (study) more, they would have earned higher test scores.
- 10. Lisa wouldn't have gotten the job if you ______ (help, not) her.
- 11. If you ______ (miss, not) the call, you might have received a job offer.
- 12. He wishes he ______ (remember) her name.
- 13. She would have finished her paper if there ______ (be, not) a power outage.
- 14. If we ______ (eat) breakfast, we wouldn't be hungry now.
- 15. I wish you _____ (say, not) that.

Unit 10: Past Perfect Progressive

exercise R-10

Use the pronoun and the past perfect progressive form of the verb given to create a sentence that contains a contraction. If not is also given, use a negative contraction.

EXAMPLE: (We, plan) We'd been planning our trip for weeks.

1.	(I, listen, not)	closely enough.
2.	(They, work)	overtime, so they needed a rest day.
3.	(You, answer, not)	your e-mail messages, so your mother was worried.
4.	(It, blow, not) If	so hard, the fire wouldn't have spread.
5.	(I, feel, not)	well, so I made a doctor's appointment.
6.	(She, study)	hard, so she was prepared for the test.
7.	(I, tell)	the truth, but no one believed my story.
8.	(He, follow, not)	
	For some reason, he	the directions.
9.	For some reason, he (We, expect, not)	
		a visitor.
10.	(We, expect, not) (They, hope)	a visitor.
10. 11.	(We, expect, not) (They, hope) (We, snack)	a visitor. for better results.
10. 11. 12.	(We, expect, not) (They, hope) (We, snack) (It, rain)	a visitor. for better results. all day, so we weren't hungry for dinner.
 10. 11. 12. 13. 	(We, expect, not) (They, hope) (We, snack) (It, rain) (She, sneeze)	a visitor. for better results. all day, so we weren't hungry for dinner. for hours, so they canceled the soccer match.

Unit 11: Simple Future



Complete each sentence with the simple future form of the verb in parentheses. If not is also provided, place it appropriately in the sentence. Then rewrite the sentence using a contraction.

EXAMPLE: I *will call* (call) you later today. *I'll call you later today.*

1.	It (be, not) too late when we arrive.
2.	She (take) the exam on Tuesday.
3.	They (discuss, not) politics at the dinner table.
4.	Unless the forecast changes, it (be) sunny next week.
5.	We (finish, not) the project until Friday.
6.	I (meet) you in an hour.
7.	He (change, not) his ways.
8.	You (tell, not) anyone my secret, will you?
9.	They (take) the bus to school next year.
10.	We (work) until 5:00 p.m.
11.	She (turn) twenty in March.

168 **Review Exercises**

12.	They	(give) new students a tour on Friday.
13.	There	(be, not) any more flights today.
14.	Не	(answer, not) his phone after 9:00 p.m.
15.	Ι	(text) you the address.

Unit 12: Be Going To



Complete the following questions based on the statements provided.

EXAMPLE: We are going to meet tomorrow. When *are we going to meet*?

1. Marianne is going to give the presentation.

Who _____

2. You are going to leave early so that you can avoid holiday traffic.

Why _____

3. Taxes are going to increase next year.

Are _____

4. He is going to fax the forms this afternoon.

When _____

5. Lesley is going to guide the tour.

Who _____

6. They are going to invite the president and the first lady.

Whom ______

- 7. Jan is going to work in Morocco.
 - Is _____
- 8. The trip is going to cost around \$1,500.

How much _____

- 9. She is going to visit for three weeks.
 - How long _____
- 10. They are going to stay in Mexico City.

Where _____

11. They are going to arrive at 3:00.

When _____

- 12. My friends are going to fly to London for a book festival.
 - Why _____
- 13. The procedure is going to take forty-five minutes.

How long _____

- 14. I am going to go home this weekend.
 - Are _____
- 15. Rob is going to retire next year.

Who _____

Unit 13: Future Progressive (Will Be Verb + -ing)

exercise R-13

Use the pronoun and the future progressive form of the verb given to create a sentence that contains a contraction. If not is also given, use a negative contraction.

EXAMPLE: (We, go) *We'll be going* home next month.

- 1. (We, think) ______ of you while you're away.
- 2. (They, study) ______ a new language.
- 3. (My brother, stay, not) _____ home very long.
- 4. (I, work, not) ______ while I'm on vacation.
- 5. (The company, support, not) ______ that project much longer.
- 6. (You, play, not) ______ in the title match if you don't train more often.
- 7. (She, travel) ______ throughout Asia next year.
- 8. (My friend, visit, not) ______ this month.
- 9. (We, share) ______ a room.
- 10. (Artur, rely, not) ______ on anyone for help.
- 11. (They, visit) ______ their relatives this summer.
- 12. (Amal, come, not) ______ with us.
- 13. (He, graduate) _____ in May.
- 14. (I, look, not) ______ over your shoulder anymore.
- 15. (It, get) _____ dark sooner.

Unit 14: Future Perfect



Complete each sentence with the future perfect form of the verb in parentheses.

EXAMPLE: By the end of the week, I will have worked (work) ten extra hours.

1. In two months, most of the students ______ (complete) all graduation requirements. 2. By the end of the week, you ______ (receive) your results. 3. When we reach El Paso, we ______ (drive) 1,400 miles. 4. In 2020, I ______ (live) in the same place for ten years. 5. When Amanda turns thirty, she ______ (visit) all the continents. 6. By the end of today, they ______ (fast) for twenty-four hours. 7. When you arrive in Amsterdam, you ______ (spend) over ten hours on an airplane. 8. By the time he retires, Brian ______ (be) a teacher for forty-three years. 9. The storm _____ (pass) by the time our flight arrives. 10. In three weeks, we ______ (take) all of our final exams. 11. By Sunday, they ______ (announce) the winners. 12. When the doctor leaves at the end of the day, he ______ (see) twenty patients. _____ you _____ (finish) your program by the 13. _____ end of the year? 14. _____ _____ they _____ (prepare) the room by the time guests arrive? ______ she ______ (start) her new business by this 15. _ time next year?

Unit 15: Future Perfect Progressive

exercise R-15

Complete each sentence with the future perfect progressive form of the verb in parentheses.

EXAMPLE: By tomorrow, I *will have been looking* (look) for my watch for a week.

1.	1. When the bus finally arrives, we	(wait) for an entire hour.
2.	2. By 2020, the foundation	(fund) art projects for ten years.
3.	3. By the time my sister gets here, she	(travel) for thirty-six hours.
4.	4. When the class ends, they	(study) English for a whole year.
5.	5. I (blog) for ten years	by the beginning of September.
6.	6. By the time we get to the top of the mountain, we hours.	(hike) for five
7.	7. On January 1, my parents	(live) in South Africa for five years.
8.	8. On his birthday, Ian	(play) the guitar for twenty-five years.
9.	9. By the end of the week, the workers	(protest) for a month.
10.	0. When I turn forty, I (work) for this company for seven years.
11.	1. He (run) for four ho	urs when he finishes the marathon.
12.	2. On their anniversary tour, they	(sing) together for ten years.
13.	3. By the time they reach their destination, they	(travel) for three days.
14.	4. By Election Day, the candidate	(campaign) hard for seven months.
15.	5. Zac and Lexi (medita	ate) for twenty hours by the end of the retreat.

Unit 16: Imperative



Complete each sentence with the imperative form of the verb in parentheses. Then rewrite the sentence in the negative, using the contraction don't.

EXAMPLE: \underline{Tell} (tell) me the news. $\underline{Don't}$ tell me the news.

1.	(call) me at work.
2.	(play) on the grass.
3.	(stop) here.
4.	(buy) the newspaper today.
5.	(look) up.
6.	(ask) questions.
7.	(walk) here.
8.	(go) over there.
9.	(talk) to me.
10.	(follow) me.

Unit 17: Passive

exercise R-17

Complete each sentence with the passive form of the verb indicated in parentheses. EXAMPLE: The building was designed (design, past) by Frank Gehry.

- 1. Announcements _____ (post, present) daily.
- 2. Tourists ______ (give, present) free maps.
- 3. Governance ______ (share, present).
- 4. Old phone books ______ (recycle, present).
- 5. Names ______ (list, present) in alphabetical order.
- 6. Many jobs ______ (create, past) this year.
- 7. Important documents ______ (shred, past).
- 8. The proposal _____ (revise, past) twice.
- 9. The outside door ______ (lock, past) at midnight.
- 10. Our passports ______ (check, past) before we left the airport.
- 11. The movie ______ (direct, past) by Martin Scorsese.
- 12. The cost ______ (recalculate, future).
- 13. Your name _____ (call, future) when the doctor is ready to see you.
- 14. This topic ______ (discuss, future) at a future meeting.
- 15. Due dates ______ (adjust, future) as needed.

Unit 18: Hypothetical Conditional



Complete each conditional sentence with the correct form of the verb indicated in parentheses. In the main clause, use would or would have before the main verb.

Example: If we worked (work, simple past) faster, we would finish (finish) on time.

- 1. He _____ (do) much better if he _____ (work, simple past) harder.
- 2. If I ______ (have, simple past) the time, I ______ (take) tennis lessons.
- 3. If we _____ (meet, simple past) at four o'clock, we _____ (have) time for a walk before dinner.
- 4. Camille _____ (be) happy if we _____ (visit, simple past) her this summer.
- 5. If I ______ (be, simple past) not so tired, I ______ (go) out with you this evening.
- 6. You ______ (have) more energy if you ______ (get, simple past) more sleep.
- 7. If you ______ (shop, simple past) earlier, you ______ (avoid) long lines.
- 8. If I ______ (be) you, I ______ (accept) the job offer.
- 9. They ______ (win) if the star _____ (play, past perfect).
- 10. If you ______ (listen, past perfect) more closely, you ______ (remember) the directions.
- 11. If the weather _____ (be, past perfect) better, we _____ (play) golf.
- 12. I ______ (visit) you if I ______ (know, past perfect) your new address.
- 13. If Louise ______ (drive, past perfect) slowly, she ______ not _____ (have) an accident.
- 14. If he _____ (pay, past perfect) his bills on time, he _____ (have) a better credit score.
- 15. We ______ (save) a lot of time if we ______ (take, past perfect) the shortcut.

Unit 19: Phrasal Verbs

exercise R-19

Complete each sentence with the form of the phrasal verb indicated in parentheses.

EXAMPLE: I signed up (sign up, simple past) for a summer course.

- 1. Who ______ (turn off, simple past) the lights?
- 2. I ______ (turn in, simple future) my report tomorrow.
- 3. He always ______ (point out, simple present) my mistakes.
- 4. He ______ (pick up, past progressive) his son at school when he received a text from his best friend.
- 5. Someone ______ (break into, simple past) their apartment.
- 6. The lawyer ______ (go over, future perfect) the contract by the time we meet.
- 7. For years, I ______ (call up, present perfect progressive) my parents every Sunday morning.
- 8. She ______ (clean out, past progressive) her desk when she found the old letter.
- 9. The plane ______ already ______ (take off, present perfect).
- 10. ______ you _____ (look up, present progressive) the phone number?
- 11. _____ you _____ (back up, simple past) your files?

12. I ______ (pay off, simple future) my loan in December.

- 13. You finally ______ (take down, simple past) last year's calendar.
- 14. ______ he ______ (turn in, present progressive) his resignation tomorrow?
- 15. He ______(check through, perfect perfect) his luggage, but he still hasn't found his wallet.

Unit 20: Modal Auxiliary Verbs

exercise R-20

Complete each sentence with the modal or semi-modal auxiliary verb that provides the meaning indicated in parentheses. EXAMPLE: You may (modal, permission) use your notes during the test.

- 1. We ______ (modal, certainty) work late today.
- 2. You ______ (modal, advice) talk to a lawyer.
- 3. He _____ (modal, possibility) be right.
- 4. Everyone ______ (modal, obligation) take the final exam.
- 5. She ______ (modal, ability) speak five different languages.
- 6. You ______ (modal, permission) use your notes during the test.
- 7. Back then, we ______ (modal, past habit) play soccer every afternoon.
- 8. He ______ (modal, advice) spend less time in front of a computer screen.
- 9. They ______ (semi-modal, certainty) come to the party, aren't they?
- 10. We ______ (semi-modal, past habit) send letters; now we talk on the phone.
- 11. I ______ (semi-modal, obligation) attend tomorrow's meeting.
- 12. She really ______ (semi-modal, advice) see a doctor.
- 13. He ______ not _____ (semi-modal, ability) afford such an expensive apartment.
- 14. Who _________ (semi-modal, certainty) win the World Cup?
- 15. We ______ (semi-modal, obligation) leave on Sunday.

Unit 21: Gerunds

exercise R-21

Complete each sentence with the form of the gerund indicated in parentheses.

EXAMPLE: The server recommended ordering (order, simple) the seafood stew.

- 1. They delayed ______ (announce, simple) the winners until Saturday.
- 2. I finished _____ (type up, simple) the report yesterday.
- 3. You'll risk ______ (lose, simple) your job if you aren't on time every day.
- 4. My father quit ______ (smoke, simple) last year.
- 5. Her car keeps _____ (break down, simple).
- 6. She admits _____ (take, perfect) drugs before the race.
- 7. Laura denied ______ (be, perfect) at the scene of the crime.
- 8. They appreciated ______ (receive, perfect) your support.
- 9. I miss _____ (meet, passive) at the airport by my grandparents.
- 10. We mind _____ (punish, passive) unjustly.
- 11. Did you enjoy ______ (introduce, passive) to so many new people?
- 12. Somehow she avoided ______ (put, passive) in an awkward position.
- 13. Carl appreciates ______ (give, passive perfect) the opportunity to study abroad
- 14. They disliked ______ (treat, passive perfect) so rudely.
- 15. He hated ______ (interrupt, passive perfect).

Unit 22: Infinitives

exercise R-22

Complete each sentence with the form of the infinitive indicated in parentheses.

EXAMPLE: The company plans to open (open, simple) another factory.

- 1. My brother offered _____ (help, simple).
- 2. The storm caused us _____ (arrive, simple) late.
- 3. They agreed _____(meet, simple) in person.
- 4. I hope _____ (work, progressive) during the summer months.
- 5. The little boy pretended ______ (sleep, progressive).
- 6. This rule seems ______ (defeat, progressive) the purpose of education.
- 7. I wanted ______ (finish, perfect) the project by now, but I had to change my plans.
- 8. You intended ______ (complete, perfect) the application forms by yesterday.
- 9. She claims _____ (meet, perfect) the prime minister.
- 10. The car needs _____ (fix, passive).
- 12. He expects _____ (reward, passive) for his efforts.
- 11. Everyone deserves _____ (hear, passive).
- 13. The problem seems ______ (solve, passive perfect).
- 14. We expected ______ (pay, passive perfect) by now.
- 15. She planned ______ (promote, passive perfect) by the time she was twenty-five.

Unit 23: Gerunds or Infinitives

exercise R-23

Underline the gerund or infinitive. Circle the reason that the gerund or the infinitive is used. If either a gerund or infinitive could be used, circle "No significant change in meaning."

1.	. He remembered to bring his cell phone.			
	Memory to perform action	Vivid depiction	No significant change in meaning	
0	T 1 1' 1 1			
2.	I regretted speaking sharply t	o my best friend.		
	Memory of action	Memory to perform action	Vivid depiction	
3.	At around five o'clock, it star	ted to snow.		
	Memory of action	Vivid depiction	No significant change in meaning	
4.	The kids loved going to the z	00.		
	Memory of action	Vivid depiction	No significant change in meaning	
	,	I.	0 0 0	
5.	Kevin hates to study on Friday	y nights.		
	Actual occurrence	Potential occurrence	No significant change in meaning	
6	Prices continued to increase	ast vear		
0.	Actual occurrence	,	No significant change in meaning	
			The significant change in meaning	
7.	My uncle always liked telling	jokes.		
	Actual occurrence	Vivid depiction	Potential occurrence	
0	When the clown appeared on	store overvene heren te levreh		
0.		stage, everyone began to laugh.		
	Actual occurrence	Vivid depiction	No significant change in meaning	
9.	I remembered giving you the	password.		
	Memory of action	Memory to perform action	Vivid depiction	
		_	_	
10.	Amy prefers to work on the w	veekends.		
	Vivid depiction	Potential occurrence	No significant change in meaning	

11.	They stopped to ask me questions about the town.				
	Indication of purpose	Cessation of activity	No significant change in meaning		
12.	I didn't forget meeting him.				
	Memory of action	Memory to perform action	Potential occurrence		
13.	She began painting when she wa	s twelve.			
	Memory of action	Memory to perform action	No significant change in meaning		
14.	My friend doesn't like to take ele	evators.			
	Actual occurrence	Vivid depiction	Potential occurrence		
15.	They suddenly stopped laughing				
	Indication of purpose	Cessation of activity	No significant change in meaning		

Appendix: Chart of Irregular Verbs



Complete the chart with the correct perfect/passive form of the irregular verb. (Review Unit 4.)

Pattern 1	rebuild	rebuilt
	overspend	
	bend	
Pattern 2	feel	felt
	flee	
	sleep	
Pattern 3	break	broken
	write	
	know	

Pattern 4	sing	sung
	drink	
	hang	
Pattern 5	put	put
	hurt	
	let	

exercise R-25

Complete each sentence with the present perfect form of the verb in parentheses.

- 1. Both countries _____ (rebuild) their economies.
- 2. He _____ (feel) more energetic lately.
- 3. The receptionist _____ (put) me on hold.
- 4. She _____ (break) the world record twice in a row.
- 5. They _____ (know) about the fire hazard for over a year.
- 6. You ______ (sing) that song too many times.
- 7. I _____ (read) that book already.
- 8. We _____ (hear) that story before.
- 9. Josh _____ (go) out with friends.
- 10. I ______ not _____ (do) my homework yet.
- 11. They ______ still not ______ (leave) for the airport.
- 12. Her dad ______ not _____ (meet) her boyfriend.
- 13. _____ they _____ (be) here before?
- 14. _____ he _____ (have) any experience in marketing?
- 15. _____ you _____ (lose) your keys again?

exercise R-26

Complete the chart with the correct simple past form of the irregular verb. (Review Unit 6.)

Pattern 1	spend	spent
	lend	
	resend	
Pattern 2	mean	meant
	tell	
	keep	
Pattern 3a	break	broke
	write	
	know	
Pattern 3b	hang	hung
	sit	
	feed	
Pattern 4	put	put
	quit	
	cut	

exercise R-27

Complete each sentence with the simple past form of the verb in parentheses.

- 1. The book _____ (cost) \$20.00.
- 2. He _____ (come) to the party alone.
- 3. The company ______ (spend) an enormous amount on advertising.
- 4. The owners _____ (sell) their business.
- 5. I _____ (give) him your message.

184 **Review Exercises**

- 6. She ______ (put) the groceries in the back seat of the car.
- 7. We _____ (eat) in silence.
- 8. They _____ (say) good night and _____ (leave).
- 9. I ______ (have) a headache last night.
- 10. You ______ not _____ (tell) me about it.
- 11. The politician _____ not _____ (write) his own speeches.
- 12. She ______ not _____ (speak) English at home.
- 13. _____ you _____ (know) him very well?
- 14. _____ they _____ (take) any notes during the lecture?
- 15. _____ he _____ (go) to the meeting yesterday?

Chart of Irregular Verbs

Base Form	-s Form (Present Tense, Third Person, Singular)	<i>-ing</i> Form (Present Participle)	Past Form	<i>-en</i> Form (Past Participle)
be	is (third-person singular) am(first-person singular) are (other person/ number combinations)	being	was (first- and third-person singular) were (other person/number combinations)	been
become	becomes	becoming	became	become
begin	begins	beginning	began	begun
blow	blows	blowing	blew	blown
break	breaks	breaking	broke	broken
bring	brings	bringing	brought	brought
broadcast	broadcasts	broadcasting	broadcasted, broadcast	broadcasted, broadcast
build	builds	building	built	built
buy	buys	buying	bought	bought
choose	chooses	choosing	chose	chosen

186 Appendix

Base Form	-s Form (Present Tense, Third Person, Singular)	<i>-ing</i> Form (Present Participle)	Past Form	<i>-en</i> Form (Past Participle)
come	comes	coming	came	come
cost	costs	costing	cost	cost
cut	cuts	cutting	cut	cut
do	does	doing	did	done
dream	dreams	dreaming	dreamed, dreamt	dreamed, dreamt
drink	drinks	drinking	drank	drunk
drive	drives	driving	drove	driven
eat	eats	eating	ate	eaten
fall	falls	falling	fell	fallen
feel	feels	feeling	felt	felt
find	finds	finding	found	found
fly	flies	flying	flew	flown
forget	forgets	forgetting	forgot	forgotten
get	gets	getting	got	gotten, got
give	gives	giving	gave	given
go	goes	going	went	gone
grow	grows	growing	grew	grown
hang (suspend)	hangs	hanging	hung	hung

Base Form	-s Form (Present Tense, Third Person, Singular)	<i>-ing</i> Form (Present Participle)	Past Form	<i>-en</i> Form (Past Participle)
have	has	having	had	had
hear	hears	hearing	heard	heard
hit	hits	hitting	hit	hit
hold	holds	holding	held	held
hurt	hurts	hurting	hurt	hurt
keep	keeps	keeping	kept	kept
know	knows	knowing	knew	known
lead	leads	leading	led	led
leave	leaves	leaving	left	left
lend	lends	lending	lent	lent
let	lets	letting	let	let
lie (to rest or recline)	lies	lying	lay	lain
lose	loses	losing	lost	lost
make	makes	making	made	made
meet	meets	meeting	met	met
рау	pays	paying	paid	paid
put	puts	putting	put	put
quit	quits	quitting	quit	quit

188 Appendix

Base Form	-s Form (Present Tense, Third Person, Singular)	<i>-ing</i> Form (Present Participle)	Past Form	<i>-en</i> Form (Past Participle)
read	reads	reading	read	read
ride	rides	riding	rode	ridden
ring	rings	ringing	rang	rung
rise	rises	rising	rose	risen
run	runs	running	ran	run
say	says	saying	said	said
see	sees	seeing	saw	seen
sell	sells	selling	sold	sold
send	sends	sending	sent	sent
set	sets	setting	set	set
shake	shakes	shaking	shook	shaken
show	shows	showing	showed	showed, shown
sing	sings	singing	sang	sung
sink	sinks	sinking	sank	sunk
sit	sits	sitting	sat	sat
sleep	sleeps	sleeping	slept	slept
speak	speaks	speaking	spoke	spoken
spend	spends	spending	spent	spent

Base Form	-s Form (Present Tense, Third Person, Singular)	<i>-ing</i> Form (Present Participle)	Past Form	<i>-en</i> Form (Past Participle)
spread	spreads	spreading	spread	spread
stand	stands	standing	stood	stood
steal	steals	stealing	stole	stolen
take	takes	taking	took	taken
teach	teaches	teaching	taught	taught
tell	tells	telling	told	told
think	thinks	thinking	thought	thought
throw	throws	throwing	threw	thrown
understand	understands	understanding	understood	understood
wear	wears	wearing	wore	worn
win	wins	winning	won	won
write	writes	writing	wrote	written

This page intentionally left blank

Glossary

- ASPECT A grammatical category that provides information about the duration or completeness of an action, a state, or an event. Aspect may also provide information about actions, states, or events in relation to a specific time or to another action, state, or event.
- AUXILIARY VERB A specialized verb that provides information about tense, aspect, or modality. *Be*, *have*, and *do* can be used as auxiliary verbs, although they can also be used as main verbs. Words such as *must*, *can*, and *may* are modal auxiliary verbs. Modal auxiliary verbs are used to signal obligation, ability, possibility, and other meanings.
- GERUND The *-ing* form of a verb, functioning as a noun. Some verbs can be followed by gerunds (e.g., I enjoy **going** to concerts.).
- HYPOTHETICAL CONDITIONAL A grammatical structure consisting of two parts: an *if* clause that expresses an impossible or only slightly possible occurrence and a consequence clause, sometimes introduced by *then*.
- IMPERATIVE A grammatical structure characterized by the presence of the base form of a verb and the absence of a subject. The subject *you* is usually not expressed (e.g., Be quiet.). Imperatives are generally used in instructions, directions, warnings, and commands.
- INFINITIVE The base form of a verb preceded by *to*. When an infinitive follows a verb, it functions as a noun (e.g., We want **to see** you soon.).
- PHRASAL VERB A verb + particle combination that carries a specific meaning (e.g., **Turn in** your paper.).
- PRONOUN Usually a single word, such as *it, she*, or *I*, which functions as a noun phrase. A pronoun is marked for person (first, second, or third) and number (singular or plural).
- SUBJECT (SINGULAR, PLURAL, NONCOUNT) The noun phrase (sometimes just a single noun or a pronoun) that carries out the action or assumes the state expressed by the verb. Singular subjects refer to one entity; plural subjects refer to more than one entity. Noncount subjects are not able to be counted (e.g., furniture, sugar). A verb conjugated as third-person singular is used with a noncount noun.
- TENSE A grammatical category that provides information about the placement in time of an action, a state, or an event.
- VOICE (ACTIVE AND PASSIVE) The grammatical category that provides information about the way a subject is related to a verb. In the active voice, the subject generally performs an action, whereas in the passive voice, the subject generally undergoes the action.
- *WH*-QUESTIONS Questions that elicit specific pieces of information and that are introduced by question words usually beginning with the letters *w* and *h* (e.g., *who, what, where, why*). The question word *how* is an exception.
- YES/NO QUESTIONS Questions that can be answered "yes" or "no," although other responses such as "maybe" are possible.

Answer Key



Part I The Present Tense Unit 1 Simple Present

1.	eat	habitual action
2.	carries	habitual action
3.	speak	fact
4.	produces	fact
5.	make	custom
6.	watches	habitual action
7.	says	custom
8.	begins	future time
9.	live	fact
10.	grow	fact
11.	wear	custom
12.	shake, meet	custom

1-2

1-1

The correct subjects and verbs are provided. Other parts of the sentence may vary.

- 1. She always **makes** strawberry pies for the Fourth of July.
- 2. I take the garbage out every Tuesday night.
- 3. It **gives** me a headache.
- 4. They **come** to our house on Labor Day.
- 5. I use my computer every day.
- 6. He **leaves** in ten minutes.
- 7. They **like** the theater.
- 8. She writes poetry and short stories.
- 9. We listen to the baseball games on KXLE.
- 10. It contains something fragile.
- 11. It **starts** at 9:00.
- 12. He understands the theory.

1-3

- 1. He **does not go** to school every day.
- 2. My roommate **does not like** snakes.
- 3. You **do not know** my family.
- 4. The owner **does not open** the store every day at 8:00.
- 5. We **do not help** our neighbors.
- 6. My friends **do not send** me letters.
- 7. I do not feel tired.
- 8. She does not speak five different languages.
- 9. They **do not study** in the library.
- 10. We **do not listen** to pop music.
- 11. They do not grow tomatoes in their backyard.
- 12. This car **does not run** well.

1-4

- 1. He **doesn't go** to school every day.
- 2. My roommate **doesn't like** snakes.
- 3. You **don't know** my family.
- 4. The owner **doesn't open** the store every day at 8:00.

The Greate Library website: thegreatelibrary.blogspot.com

1-5

1-6

- 5. We don't help our neighbors.
- 6. My friends **don't send** me letters.
- 7. I don't feel tired.
- 8. She doesn't speak five different languages.
- 9. They **don't study** in the library.
- 10. We **don't listen** to pop music.
- 11. They **don't grow** tomatoes in their backyard.
- 12. This car **doesn't run** well.
- 1. **Does** the artist **show** his work at a local gallery?
- 2. Do they meet on Thursday mornings?
- 3. Does she work hard?
- 4. Do you commute to work?
- 5. Does it seem like a good decision?
- 6. Does this work require patience?
- 7. Do the Carsons live in a small town?
- 8. Don't you believe my story?
- 9. **Does** the patient **feel** better?
- 10. **Does** the lecture **end** at 5:30?
- 11. **Does** the plot **involve** many characters?
- 12. Do most students complete the program in four years?
- 1. Who **knows** the answer?
- 2. How **does** she **look**?
- 3. Why **do** they always **go** to that restaurant?
- 4. How often **do** they **go** golfing?
- 5. Where **do** we **turn** left?
- 6. How much **does** the notebook **cost**?
- 7. Who worries too much?
- 8. How often do you exercise at the gym?
- 9. What do Jerry and Carol repair?
- 10. What **does** she **teach**?
- 11. Whom does Mark blame for his problems?
- 12. Where do many people go for their vacations?

Unit 2 Be Verb Forms, Simple Present

2-1

1. am 2. are, am 3. are 4. is 5. is 6. are 7. are 8. am 9. is 10. is 11. is 12. are

2-2

are
 are
 are
 is
 are

1. is

6. is

- 7. is
- 8. are
- 9. are 10. is
- 10. Is 11. is
- 12. is
- 2-3
- She's a student.
 I'm an engineer.
- 3. **There's** a test on Tuesday.
- 4. You're next.
- 5. **It's** difficult.
- 6. We're from Canada.
- 7. He's a supervisor.
- 8. They're really funny.
- 9. I'm sick today.
- 10. There's a package for you on the table.
- 11. He's first on the list.
- 12. It's cold in here.
- 1. She's not a student.
- 2. I'm not an engineer.
- 3. There's not a test on Tuesday.
- 4. You're not next.
- 5. It's not difficult.
- 6. We're not from Canada.
- 7. He's not a supervisor.
- 8. They're not really funny.
- 9. I'm not sick today.
- 10. There's not a package for you on the table.
- 11. He's not first on the list.
- 12. It's not cold in here.

1. isn't

- 2. aren't
- 3. isn't
- 4. aren't
- aren't
 isn't

2-6

2-7

2-5

- 1. Is Portland in the state of Oregon?
- 2. Is your car in the garage?
- 3. **Is** he in a good mood?
- 4. Are they friends?
- 5. Is Sam depressed?
- 6. **Is** her computer broken?
- 7. Are there many items on the menu?
- 8. Is the coffee too hot?
- 9. Is the city hall the oldest building in town?
- 10. **Is** there a bank near here?
- 11. Is the museum open on Thursday evenings?
- 12. Are the lights off?

1. Who is the editor of the local newspaper?

- 2. How tall is she?
- 3. Who are they?

196 Answer Key

- 4. Where is his roommate right now?
- 5. When is the graduation ceremony?
- 6. What color **is** the house?
- 7. What is that?
- 8. Where are the scissors?
- 9. Who **is** the producer?
- 10. Where are the children?
- 11. How late is the library open?
- 12. Where **are** they?

Unit 3 Present Progressive (Be Verb + -ing)

3-1

1. am studying	temporary situation
2. are going	future time
3. am writing	activity in progress
4. is pulling	activity in progress
5. are moving	future time
6. are acting	activity in progress
7. am using	temporary situation
8. are eating	future time (or activity in progress if said while eating)
9. is having	temporary situation
10. is mowing	activity in progress
11. am turning	future time
12. is living	temporary situation
13. is snowing	activity in progress
14. are standing	activity in progress
15. are speaking	activity in progress
16. is growing	activity in progress

- 3-2
- sells
 is selling
- 3. am boiling
- 4. boils
- 5. visit
- 6. are visiting
- 7. goes
- 8. is going
- 9. am doing
- 10. do

- The correct subjects and verbs are provided. Other parts of the sentence may vary.
- 1. He's paying for dinner.
- 2. It's hailing.
- 3. We're meeting in the conference room.
- 4. Right now they're losing the game.
- 5. She's waiting in line.
- 6. You're carrying a heavy backpack.
- 7. I'm wearing a hat today.
- 8. We're reading the same book.
- 9. She's calling the movie theater.
- 10. He's selling his old bicycle.
- 11. They're staying at home tonight.
- 12. I'm assisting a customer right now.

1. I **am not buying** a new car tomorrow.

- 2. She **is not studying**.
- 3. We are not leaving soon.
- 4. They are not coming with us.
- 5. Carla is not living with her parents.
- 6. I am not cooking dinner tonight.
- 7. The band **is not performing** tonight.
- 8. My mother is not visiting this weekend.
- 9. They are not sleeping.
- 10. We are not going to the park today.
- 11. They **are not fixing** the road.
- 12. She is not quitting her job.

3-5

- 1. I'm not buying a new car tomorrow.
- 2. She's not studying. OR She isn't studying.
- 3. We're not leaving soon. OR We aren't leaving soon.
- 4. They're not coming with us. OR They aren't coming with us.
- 5. Carla's not living with her parents. OR Carla isn't living with her parents.
- 6. I'm not cooking dinner tonight.
- 7. The band's not performing tonight. OR The band isn't performing tonight.
- 8. My mother's not visiting this weekend. OR My mother isn't visiting this weekend.
- 9. They're not sleeping. OR They aren't sleeping.
- 10. We're not going to the park today. OR We aren't going to the park today.
- 11. They're not fixing the road. OR They aren't fixing the road.
- 12. She's not quitting her job. OR She isn't quitting her job.

3-6

3-7

- 1. Is the mail carrier **delivering** a package to our house?
- 2. Is the boat sinking?
- 3. Are they causing trouble?
- 4. **Is** he **worrying** about his course grade?
- 5. Is Helen publishing her autobiography?
- 6. Is the teacher inviting everyone in class to a party?
- 7. Is the committee **announcing** the winner of the contest today?
- 8. Is the engineer explaining the process?
- 9. Is Mandy singing at her sister's wedding?
- 10. **Is** the company **expanding**?
- 11. Is Phil arranging the conference?
- 12. Are the police accusing him of the crime?

1. What **are** they **eating**?

- 2. Who **is coming** along?
- 3. What are we watching on television tonight?
- 4. What is she showing them?
- 5. Whom are you meeting?
- 6. Why are they wearing special clothes?
- 7. What is he hoping for?
- 8. What is happening?
- 9. What are Alex and Terry playing?
- 10. Where are they moving?
- 11. Who is staring at us?
- 12. Who is winning?

Unit 4 Present Perfect



- have built
 have eaten
- 3. have lent
- 4. have spoken
- 5. has fallen
- 6. have known
- 7. have sold
- 8. has rained
- 9. have kept
- 10. has spent
- 11. have cut

4-2

- 1. He's rented
- 2. It's worked
- 3. We've been
- 4. They've lost
- 5. She's waited
- 6. You've reached
- 7. I've applied
- 8. We've developed
- 9. She's ignored
- 10. He's found
- They've gone
 I've forgotten
- 1. They **have not chosen** a location for the conference.
- 2. She has not completed her work.
- 3. We have not studied our options.
- 4. I have not received my test results.
- 5. You have not mentioned his name before.
- 6. He **has not reviewed** the plans.
- 7. It has not disappeared.
- 1. They **haven't chosen** a location for the conference.
- 2. She hasn't completed her work.
- 3. We haven't studied our options.
- 4. I haven't received my test results.
- 5. You haven't mentioned his name before.
- 6. He hasn't reviewed the plans.
- 7. It hasn't disappeared.
- 1. Have you put the dishes away?
- 2. Have they offered her a new job?
- 3. Have we received good news?
- 4. Has he checked the oil in the car?
- 5. Has Jackson obtained a driver's license?
- 6. Has the new student arrived?
- 7. Has Jeanette responded to our message?
- 8. Have the archaeologists discovered new fossils?
- 9. Have you made your lunch?
- 10. Has the business expanded?
- 11. Has Sarah arranged the meeting?
- 12. Has the program been successful?

4-4

4-5

1. What have they given to charities?

- 2. Who has appeared on television?
- 3. How many games has she missed?
- 4. Who has passed the first part of the test?
- 5. How many of his novels have you read?
- 6. What color has Les painted his house?
- 7. Who has sung at the White House?
- 8. What has happened?
- 9. Who has influenced your decision?
- 10. Which courses has he taken?
- 11. How many years have you taught English?
- 12. Whom have they invited to the party?

Unit 5 Present Perfect Progressive



- 1. has been hurting
- 2. has been causing
- 3. has been exercising
- 4. have been drinking
- 5. has been worrying 6. has been earning
- 7. have been paying
- 8. have been following
- 9. have been sitting
- 10. have been applying 11. have been helping
- 12. have been rising

1. He's been expecting

- 2. It's been changing
- 3. We've been developing
- 4. They've been checking
- 5. She's been exploring
- 6. You've been complaining
- 7. I've been calculating

1. He has not been ignoring 5-3

- 2. It has not been improving
- 3. We have not been commuting
- 4. They have not been buying
- 5. She has not been doing
- 6. You have not been finishing
- 7. I have not been riding

5-4

5-5

- 1. He hasn't been ignoring the evidence.
- 2. It hasn't been improving much.
- 3. We haven't been commuting together this year.
- 4. They haven't been buying much lately.
- 5. She hasn't been doing her work.
- 6. You haven't been finishing your projects on time.
- 7. I haven't been riding the bus to school.
- 1. Have you been paying all your bills on time?
- 2. Has the noise been bothering them?
- 3. Has traffic been moving slowly?

4-6

- 4. Has she been waiting a long time?
- 5. Have they been reducing the number of accidents?
- 6. Has the suspect been lying?
- 7. Have you been reading an interesting novel?
- 8. Has the government been allowing journalists into the country?
- 9. Has she been keeping good records?
- 10. Have they been considering the proposal?
- 11. Has he been staying close to home?
- 12. Has she been making progress?
- 1. Where has Paula been traveling?
- 2. How long has he been living in Miami?
- 3. What **have** they **been searching** for?
- 4. Who has been watching the children?
- 5. How often have they been going to the Virgin Islands?
- 6. What has the guide been arranging?
- 7. Who has been taking notes?
- 8. How long have you been attending the university?
- 9. What have they been planning?
- 10. What **has** he **been talking** about?
- 11. How have you been feeling lately?
- 12. How long has she been standing there?

Part II The Past Tense Unit 6 Simple Past

6-1

5-6

- worked
 waited
- 3. remembered
- 4. needed
- 5. missed
- 6. sold
- 7. went
- 8. met
- 9. cut 10. wore

6-2

- lived
 have lived
- have studied
- 4. studied
- 5. traveled
- 6. have traveled
- 7. have worked
- 8. worked
- 9. has built
- 10. built

- 1. He **did not come** to work on time.
- 2. My roommate **did not like** the movie.
- 3. She **did not understand** the problem.
- 4. We **did not take** a wrong turn.
- 5. The students **did not need** help with the homework.
- 6. The driver **did not blame** me for the accident.
- 7. I **did not listen** to the directions.
- 8. She did not earn a degree in economics.

- 9. He did not calculate the taxes.
- 10. They did not complain about the weather.

1. He **didn't come** to work on time.

- 2. My roommate **didn't like** the movie.
- 3. She didn't understand the problem.
- 4. We didn't take a wrong turn.
- 5. The students **didn't need** help with the homework.
- 6. The driver **didn't blame** me for the accident.
- 7. I didn't listen to the directions.
- 8. She didn't earn a degree in economics.
- 9. He didn't calculate the taxes.
- 10. They didn't complain about the weather.

1. Did they elect a new president? 6-5

- 2. Did she deliver the report?
- 3. Did you expect us earlier?
- 4. Did Tho pass his driver's test?
- 5. **Did** the committee **explore** the issues?
- 6. **Did** he **explain** the problem?
- 7. Did the director have an appointment at 3:00?
- 8. Did you forget the map?
- 9. Did the bank lend him some money?
- 10. **Did** they **offer** him a job?

1. Who wrote Beloved?

- 2. Who won the contest?
- 3. Which way **did** he **turn**?
- 4. How many countries did they travel to?
- 5. How long did you teach biology?
- 6. How much **did** the repair **cost**?
- 7. How long **did** they **stay** at the party?
- 8. How far **did** she **run**?
- 9. Where **did** they **move**?
- 10. How far **did** they **climb**?

Unit 7 Be Verb Forms, Simple Past



7-2

6-6

- 3. were
 - 4. was

1. was

2. were

- 5. was
- 6. were
- 7. was 8. were
- 9. was
- 10. was



- 2. were
 - 3. was
 - 4. was
 - 5. were
 - 6. were

- 7. was
- 8. was
- 9. were 10. was
- 10. was

7-3

- weren't
 wasn't
- 3. weren't
- 4. wasn't
- 5. weren't
- 6. wasn't
- 7. weren't
- 8. weren't
- 9. weren't
- 10. wasn't
- 1. **Was** the concert in the park?
- 2. Was the road under construction?
- 3. **Was** everyone on time?
- 4. Were the textbooks expensive?
- 5. Was the job stressful?
- 6. Was the program a success?
- 7. Were there many apartments for rent?
- 8. Was the parking lot full?
- 9. Were the tickets free?
- 10. Was the computer on?
- 7-5

7-4

- 1. Who was the president of the United States in 1980?
- 2. How was the trip?
- 3. Where were his grandparents from?
- 4. Where were they?
- 5. When was the field trip?
- 6. How long was the gym open on Sunday?
- 7. What items were on sale?
- 8. How was the traffic?
- 9. Who was there?
- 10. How long was the movie?

Unit 8 Past Progressive (Be Verb + -ing)

8-1

- was being
 was ringing
- 3. was waiting, was dreaming
- 4. were living
- 5. was taking, was studying
- 6. was putting
- 7. was knocking, was getting
- 8. was raining
- 9. were going
- 10. were cleaning
- 1. complete action
- 2. action in progress
- 3. action in progress
- 4. complete action

- 5. action in progress
- 6. complete action
- 7. complete action
- 8. action in progress
- 9. action in progress
- 10. complete action

8-3

- 1. He was not attending a conference.
- 2. They were not laughing.
 3. I was not complaining about the work.
- 4. She was not helping us.
- 5. Ted was not studying last night.
- 6. They were not paying attention.
- 7. I was not talking to myself.
- 8. You were not speaking loud enough.
- 9. They were not doing their homework.
- 10. We were not trying hard.

8-4

- 1. He wasn't attending a conference.
- 2. They weren't laughing.
- 3. I wasn't complaining about the work.
- 4. She wasn't helping us.
- 5. Ted wasn't studying last night.
- 6. They weren't paying attention.
- 7. I wasn't talking to myself.
- 8. You weren't speaking loud enough.
- 9. They weren't doing their homework.
- 10. We weren't trying hard.

8-5

- 1. Was the band giving a free concert?
- 2. Was the light blinking on and off?
- 3. Were you watching the championship on television?
- 4. Were they being careful?
- 5. Was it snowing all day?
- 6. Were Gabe and Don singing together?
- 7. Were they closing the store?
- 8. Were the companies considering a merger?
- 9. Were they recycling most of the waste products?
- 10. As young children, were they always getting into trouble?

- 1. Where were they protesting?
- 2. Who **was using** this computer?
- 3. What were you watching on television last night?
- 4. What was the committee discussing?
- 5. What was bothering them?
- 6. Who was spreading rumors?
- 7. Where **was** he **working**?
- 8. How fast was she driving?
- 9. What was he reading during class today?
- 10. Where were they standing?

Unit 9 Past Perfect



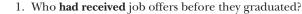
- had attended
 had held
- 3. had sold
- 4. had met
- 5. had felt
- 6. had hit
- 7. had sat
- 8. had run
- 9. had snowed
- 10. had been

9-2

- 1. arrived, had left
- 2. had finished, went
- 3. had assigned, completed
- 4. was, had worked
- 5. wore, had given
- 6. revised, had written
- 7. had knocked, entered
- 8. knew, had taken
- 9. read, had received
- 10. celebrated, had passed
- 1. They had not met
- 2. it had not changed
- 3. We had not considered
- 4. He had not wanted
- 5. She had not driven
- 6. You had not spoken
- 7. I had not sent
- 1. They'd met before.
 - They hadn't met before.
- Because it'd changed color, no one could see it. Because it hadn't changed color, no one could see it.
- 3. We'd considered all the possibilities. We hadn't considered all the possibilities.
- 4. He'd wanted help from us.
- He hadn't wanted help from us.
- 5. **She'd driven** to the party. She **hadn't driven** to the party.
- 6. You'd spoken English before you came to the United States. You hadn't spoken English before you came to the United States.
- I'd sent my application in on time.
 I hadn't sent my application in on time.
- 1. Hadn't she called before she arrived?
- 2. Hadn't they obtained permission before they started the experiment?
- 3. Had Pat won the first race before he ran the second race?
- 4. Had they closed the road?
- 5. Had they canceled the game without prior notice?

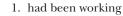
9-4

9-5



- 2. How many track records had Peter broken by the age of eighteen?
- 3. How long had she taught English before she went to law school?
- 4. When had he arrived at the gate?
- 5. How long had they dated before they got married?

Unit 10 Past Perfect Progressive



- 2. had been discussing
- 3. had been studying
- 4. had been increasing
- 5. had been playing
- 6. had been raining
- 7. had been watching
- 8. had been writing
- 9. had been studying
- 10. had been working

10-2

- The supervisor had not been assigning
 The weather had not been improving
- 3. Jodi and I had not been following
- 4. They had not been checking
- 5. She had not been ignoring
- 6. You had not been getting
- 7. I had not been exercising

10-3

- He hadn't been expecting
 It'd been changing
- 3. We'd been hoping
- 4. They hadn't been looking
- 5. She'd been lying
- 6. You hadn't been joking
- 7. I'd been thinking

10-4

- 1. Had you been working too hard?
- 2. Had he been living by himself?
- 3. Had she been talking too loudly?
- 4. Had they been waiting a long time?
- 5. Had the suspect been telling the truth?

10-5

- 1. Who had been making the arrangements?
- 2. How long had he been thinking about moving?
- 3. What had they been using before the new shipment arrived?
- 4. Who had been leading the discussion when the argument started?
- 5. How long had they been working on the project?

9-6

Part III The Future Tense Unit 11 Simple Future

- 1. will commute
- 2. will require
- 3. will give
- 4. will visit
- 5. will be
- 6. will announce
- 7. will leave
- 8. will complete
- 9. will call
- 10. will expand



11-3

11-4

11-5

1. They'll believe

- 2. I'll deliver
- 3. You'll like
- 4. It'll end
- 5. He'll help
- 6. She'll introduce
- 7. We'll sit
- 1. He **will not finish** by tomorrow.
- 2. You **will not have** a lot of fun there.
- 3. She **will not know** the answer.
- 4. We **will not ignore** the problem.
- 5. They **will not keep** your secret.
- 6. He **will not lie** to you.
- 7. I will not need help with my homework.
- 8. Marian **will not be** alone.
- 9. I will not mention your name.
- 10. They **will not be** late.
- 1. He **won't finish** by tomorrow.
- 2. You **won't have** a lot of fun there.
- 3. She **won't know** the answer.
- 4. We **won't ignore** the problem.
- 5. They **won't keep** your secret.
- 6. He **won't lie** to you.
- 7. I won't need help with my homework.
- 8. Marian **won't be** alone.
- 9. I won't mention your name.
- 10. They won't be late.
- 1. Will they tell us on Friday?
- 2. Will she **report** the incident?
- 3. Will you laugh at my mistakes?
- 4. Will Mitch need some help?
- 5. Will the noise bother you?
- 6. Will he lend us some money?
- 7. Will Dr. Silvis be free at 4:00?8. Will we meet later?
- 9. Will they use your plan?
- 10. Will Federal Express deliver the package to our house?

- 1. Who will repair his car?
- 2. When will the class meet?
- 3. When will Rhonda finish the report?
- 4. How much will it cost?
- 5. Whom will they blame for the mistake?
- 6. Who will choose the scholarship winners?
- 7. How long will the supervisor be on vacation?
- 8. What will they complain about?
- 9. Who will lead the discussion?
- 10. When will the dance group perform?

Unit 12 Be Going To

- 12-1
- is going to be
 are going to build
- 3. is going to buy
- 4. am going to cancel
- 5. are going to climb
- 6. are going to celebrate
- 7. is going to call
- 8. is going to come
- 9. is going to deliver
- 10. are going to elect
- 1. is going toimminent action2. willcommitment3. am going toimminent action4. is going toimminent action
 - 5. will commitment

1. Taxes are not going to increase

12-3

12-2

- 2. It is not going to snow
- 3. We are not going to go
- 4. He is not going to listen
- 5. She is not going to travel
- 6. You are not going to have
- 7. I am not going to forget

12-4

- 1. He's not going to come OR He isn't going to come
- 2. It's going to rain
- 3. I'm going to clean
- 4. They're not going to believe OR They aren't going to believe
- 5. She's not going to call OR She isn't going to call
- 6. You're going to do
- 7. I'm not going to cook

12-5

- 1. Are they going to consider your proposal?
- 2. Are you going to enter the park at the north gate?
- 3. Is the doctor going to explain the procedure?
- 4. Are we going to explore our new neighborhood today?
- 5. Is he going to fix it for free?
- 6. Are you going to follow us?
- 7. Is she going to get into trouble?
- 8. Is it going to happen soon?
- 9. Is he going to like this idea?
- 10. Are we going to look for a new apartment today?

- 1. Who **is going to move** to Chile?
 - 2. How much is she going to earn?
 - 3. When **are** we **going to eat**?
 - 4. When are they going to improve the roads?5. When are you going to develop the film?
 - 6. Whom are they going to invite?
 - 7. When **are** the legislators **going to discuss** the bill?
 - 8. Where is he going to live?
 - 9. Who is going to march in the parade?
 - 10. When is the eclipse going to occur?

Unit 13 Future Progressive (Will Be Verb + -ing)

- 1. will be representing
 - 2. will be leaving
 - 3. will be following
 - 4. will be waiting
 - 5. will be watching
 - 6. will be producing
 - 7. will be providing
 - 8. will be snowing
 - 9. will be wearing
 - 10. will be opening
- 13-2

13-1

- 1. They will not be appearing
- 2. It will not be starting
- 3. We will not be reading
- 4. He will not be arriving
- 5. She will not be staying
- 6. You will not be living
- 7. I will not be making

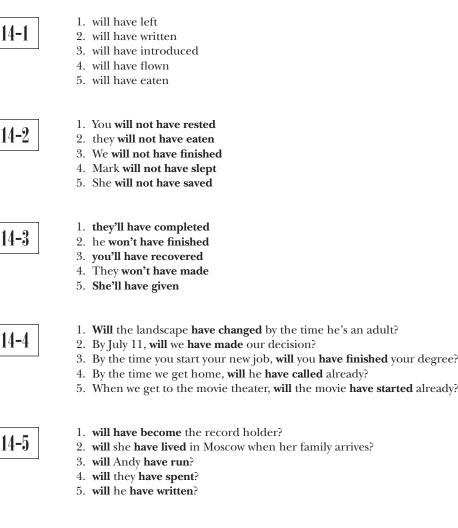
1. He won't be joining

13-3

- It'll be affecting
 I'll be treating
- 4. They won't be needing
- 5. She won't be arriving
- 6. you'll be flying
- 7. I won't be thinking
- 1. Will I be seeing you next week?
 - 2. Will they be traveling by bus?
 - 3. Will Takamitsu be assisting Heather?
 - 4. Will they be offering special packages at the end of the season?
 - 5. Will you be checking your e-mail daily?
- 13-5

- 1. Who **will be taking** notes?
- 2. Who will be receiving an award?
- 3. Where **will** they **be sitting**?
- 4. How far will you be driving on your first day?
- 5. When will she be finishing her project?

Unit 14 Future Perfect

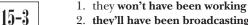


Unit 15 Future Perfect Progressive

- 2. will have been discussing
- 3. will have been practicing
- 4. will have been playing
- 5. will have been working



- 1. they will not have been talking
- 2. the subways will not have been running
- 3. they will not have been producing
- 4. the dance troupe will not have been performing
- 5. she will not have been working



- 2. they'll have been broadcasting
- 3. we'll have been renting
- 4. they'll have been returning
- 5. he won't have been assisting

- 1. will have been making the schedule for five years?
- 2. will the dance contestants have been dancing?
- 3. will we have been using this computer?
- 4. will you have been working on this paper?
- 5. will Ron have been keeping a journal?

Part IV Imperative, Passive, and Hypothetical Conditional Unit 16 Imperative

16-1

- answer
 Have
- 3. Open
- 4. be
- 5. Finish
- 6. Call
- 7. Bake
- 8. Meet
- 9. Turn
- 10. Drive



- 1. Do not be
- Don't be late!
- 2. Do not run
- **Don't run** on the deck of the pool.
- Do not forget
 Don't forget your homework.
- Do not lie
 Don't lie to me.
- 5. Do not shout
- Don't shout at us.
- 6. Do not drink
- Don't drink the water.
- Do not start
 Don't start the car yet.
- 8. Do not blame
 - Don't blame me.
- 9. Do not boil
- **Don't boil** the water too long.
- 10. Do not break **Don't break** anything.

16-3

- 1. Let's make
- 2. Let's not forget
- 3. Let's not stay
- 4. Let's call
- 5. Let's celebrate

Unit 17 Passive

17-1

- 1. will be rewarded
- He'll be rewarded for his work.
- were affected They were affected by the changes in the tax law.
 are delivered
 - They're delivered daily.

- are grown They're grown in Idaho.
 were announced
- They **were announced** yesterday. 6. will be changed
 - They'll be changed next week.
- 7. will be rescheduled **It'll be rescheduled**.
- 8. are invited
- They're invited to the party.9. was blamedShe was blamed for the error.
- 10. was destroyed It was destroyed.

- 1. is being broadcast (OR broadcasted)
- It's being broadcast (OR broadcasted) around the world.
- 2. are being developed **They're being developed**.
- 3. was being carried
 - It was being carried to the plane when one of the suitcases popped open.
- 4. were being discussed
 - They were being discussed when we arrived.
- 5. is being considered
 - It's being considered.
- 6. were being checked
 - They were being checked when the alarm rang.
- are being elected
 They're being elected this year.
- 8. is being closed
 It's being closed because of safety problems.
- 9. were being ignored They were being ignored by the politicians.
- are being collected
 They're being collected for the poor.

- 1. has been promoted
- He's been promoted. 2. will have been assigned
 - **They'll have been assigned** by the time we arrive.
- 3. had been delayed
 - They'd been delayed at the airport, so they were late.
- 4. will have been finished
 - It'll have been finished when the director meets with us.
- 5. had been praised
 - It'd been praised highly.
- 6. will have been notified
 - We'll have been notified of any problems before we leave.
- 7. have been made
- **They've been made**. 8. has been offered
 - It's been offered to Laila.
- 9. has been revised
- It's been revised.
- had been improved They'd been improved since my previous visit.

212 Answer Key

17-4

17-5

17-6

- 1. The game **was not canceled**.
 - 2. Rita has not been fired.
 - 3. By this time next year, the project will not have been completed.
 - 4. Some of the important issues are not being discussed.
 - 5. Our bags are not being searched.
 - 6. Your x-rays will not be returned to you.
 - 7. The recent findings are not being presented to the public.
 - 8. The cell phone **had not been taken** from the car.
 - 9. This computer has not been used before.
 - 10. The document **is not being prepared** by the secretary.
 - 1. Were all questions answered?
 - 2. Has everyone been notified of the cancellation?
 - 3. Will the basketball game be broadcast (OR broadcasted)?
 - 4. Is the road being repaired?
 - 5. Had enough evidence been collected?
 - 6. Was he impressed by the report?
 - 7. Have the costs for the project been calculated?
 - 8. Are jobs being cut?
 - 9. Are solutions to the problem being explored?
 - 10. Will the clock be fixed tomorrow?
 - 1. Who has been elected?
 - 2. What was explored?
 - 3. Who was given a scholarship?
 - 4. What is grown in Hawaii?
 - 5. Who is being honored at the special dinner tonight?
 - 6. When are the invitations being sent?
 - 7. When were the books moved to the new library?
 - 8. Where **are** the new lights **being installed**?
 - 9. How many credits are required for graduation?
 - 10. What was damaged in the fire?

Unit 18 Hypothetical Conditional

- 18-1
- 1. were, would change
- 2. checked, would know
- 3. commuted, would cost
- 4. had, would go
- 5. visited, would meet
- 6. mailed, would receive
- 7. lowered, would shop
- 8. earned, would buy
- 9. exercised, would be
- 10. were, would tell

- 1. had rained, would have canceled
- 2. had been, would have been
- 3. had known, would have taken
- 4. had followed, would have been
- 5. had studied, would have passed
- 6. had been, would have received
- 7. had raised, would have protested
- 8. had repaired, would have left
- had revised, would have been
 had been, would have hired

Part V Phrasal Verbs and Modal Auxiliary Verbs Unit 19 Phrasal Verbs

19-2

go/goes out, went out, will go out am/is/are going out, was/were going out, will be going out has/have gone out, had gone out, will have gone out has/have been going out, had been going out, will have been going out

- 1. has taken away
 - 2. was putting on
 - 3. will find out
 - 4. am looking up
 - 5. will be signing up
 - 6. had put off
 - 7. will have read through
 - 8. has been putting out
 - 9. will have been going over
 - 10. take out
 - 11. pointed out
 - 12. had been paying back

19-3

am/is/are set up, was/were set up, will be set up am/is are being set up, was/were being set up has/have been set up, had been set up, will have been set up

19-4

- 1. had been eaten up
- 2. was blocked in
- 3. has been put out
- 4. will be blown up
- 5. is being slowed down
- 6. is brought about
- 7. was being broken into
- 8. will have been brought out

- 1. She **brought** the books **back** yesterday. She **brought** them **back** yesterday.
- They called the game off. They called it off.
- 3. I **checked** the book **out** on Monday. I **checked** it **out** on Monday.
- 4. I crossed some names out.
- I crossed them out.5. Someone turned the washing machine off.
- Someone **turned** it **off**.
- 6. I called my parents up last night.I called them up last night.
- 7. She **closed** her suitcase **up** and put it on the scale. She **closed** it **up** and put it on the scale.
- 8. I cleaned my desk out this morning. I cleaned it out this morning.
- 9. She wrote the number down. She wrote it down.
- 10. They **gave** their old furniture **away**. They **gave** it **away**.
- 11. Victor **helped** his sister **out**. Victor **helped** her **out**.
- 12. She **took** a map **down** and gave it to us. She **took** it **down** and gave it to us.

214 Answer Key

19-6

- 1. Jacob **is not writing down** the address.
- 2. She has not booted up the computer.
- 3. The hot weather **was not wearing** us **down**.
- 4. The books were not brought back yesterday.
- 5. The painting on the sidewalk has not been washed off.
- 6. I **am not bringing** my friend over tonight.
- 7. They do not vote down most proposals.
- 8. He did not make up the story.
- 9. I will not print out my paper on that printer.
- 10. The report **was not turned in** on time.
- 11. She did not set it down carefully.
- 12. They had not been locked out of their car before.

Unit 20 Modal Auxiliary Verbs

20-1

will
 should
 may
 must
 can
 would
 May
 must
 may
 will
 should
 Can
 may
 may
 will
 should
 May
 way

20-2

- are going to
 ought to
- 3. used to
- 4. have to
- 5. is able to
- 6. used to
- 7. ought to
- 8. have to
- 9. are able to
- 10. is going to

- 1. was going to
- 2. ought to
- 3. had to
- 4. was able to
- 5. was going to
 6. ought to
- 7. had to
- 7. nad to
- 8. were able to

20-4

- 1. might [modal], be able to [semi-modal]
- 2. are going to [semi-modal], be able to [semi-modal]
- 3. might [modal], have to [semi-modal]
- 4. are going to [semi-modal], have to [semi-modal]
- 5. will [modal], have to [semi-modal]

- 1. You should not
 - 2. We cannot
 - 3. Martin **is not able to**
 - 4. The supervisor **is not going to**
 - 5. They may not
 - 6. You must not
 - 7. we would not
 - 8. they will not
 - 9. I do not have to
 - 10. You should not

- 1. You **shouldn't smoke** in this restaurant.
- 2. We **can't escape** the heat today.
- 3. Martin **isn't able to find** his books.
- 4. The supervisor **isn't going to be** happy.
- 5. No contraction possible
- 6. You **mustn't tell** anyone.
- 7. When we were little, we **wouldn't go** inside until 10:00.
- 8. For some reason, they won't answer their phone.
- 9. Tomorrow, I don't have to get up early.
- 10. You shouldn't worry so much.

20-7

- 1. should have
- 2. should have
- 3. should have OR could have OR ought to have
- 4. may have been OR might have been
- 5. must have
- 6. should have
- 7. may have OR might have
- 8. should have
- 9. must have
- 10. should have been OR could have been OR ought to have been

Part VI Gerund and Infinitive Complements Unit 21 Gerunds

21-1

- 1. having
- 2. being surprised
- 3. having mentioned
- 4. trying
- 5. having been invited
- 6. eating
- 7. having been chosen
- 8. reviewing
- 9. having been
- 10. being treated
- 11. stopping
- 12. being given
- 13. playing
- 14. damaging
- 15. being introduced



The verbs and possible gerunds are provided. Other parts of the sentence may vary.

- 1. I **enjoy visiting** my relatives.
- 2. I have avoided writing letters.
- 3. I dislike doing chores on the weekend.

216 Answer Key

- 4. I liked being told the story about the three little pigs.
- 5. I miss seeing my friend Judy.

Unit 22 Infinitives

- 22-1
- to be working
 to pay
- 3. to have earned
- 4. to have fainted
- 5. to be hired
- 6. to help
- 7. to have been leaked
- 8. to be networking
- 9. to have received
- 10. to be given
- 11. to meet
- 12. to stay
- 13. to turn in
- 14. to move
- 15. to close

22-2

The verbs and infinitives are provided. Other parts of the sentence may vary.

- 1. I **plan to go** to the park.
- 2. I intend to be right here.
- 3. I **need to buy** a new notebook.
- 4. I want to have a pizza.
- 5. I expect to study chemistry.

22-3

- him to exercise
 us to attend
- as to attend
 my sister to ride
- 4. me to turn
- 5. people to touch
- 6. Brent and me to be
- 7. local artists to hang
- 8. the protesters to leave
- 9. me to rethink
- 10. employers to provide
- 11. Robyn to major
- 12. everyone to conserve

Unit 23 Gerunds or Infinitives

- 23-1
- infinitive: to rain
 infinitive: to bring
- 3. gerund: quitting
- 4. infinitive: to talk
- 5. gerund: going
- 6. infinitive: to clean up
- 7. gerund: returning
- 8. gerund: throwing
- 9. infinitive: to make
- 10. infinitive: to take

- no significant change in meaning
- memory to perform action
 - memory of action
 - no significant change in meaning
 - vivid depiction
 - hypothetical occurrence
 - memory of action
- vivid depiction
- no significant change in meaning
- ive: to take potential occurrence

Review Exercises

- 1. He doesn't work on Sundays. **R-1**
 - 2. **Does** he **work** on Sundays?
 - 3. When **does** he **work**?
 - 4. Who works on Sundays?
 - 5. This laptop **doesn't need** a new battery.
 - 6. **Does** this laptop **need** a new battery?
 - 7. Do you like action films?
 - 8. You don't like action films.
 - 9. What kind of films do you like?
 - 10. Does your sister live in Chicago?
 - 11. My sister **doesn't live** in Chicago.
 - 12. Where **does** your sister live?
 - 13. Do the teachers meet on Friday afternoons?
 - 14. The teachers don't meet on Friday afternoons.
 - 15. When **do** the teachers **meet**?

1. is; It's simple.

- 2. are; We're in a traffic jam.
- 3. is; There's a parking lot next to the restaurant.
- 4. am; I'm tired today.
- 5. are; They're at home.
- 6. is; She's my sister.
- 7. are; You're right.
- 8. is; It's sunny this morning.
- 9. is; There's a free concert today.
- 10. am; I'm in a hurry.
- 11. is; He's a doctor.
- 12. are; You're next.
- 13. are; They're teammates.
- 14. are; We're at home.
- 15. is; She's busy right now.

K-3

K-4

- 1. I am studying for a test right now. I'm studying for a test right now.
- 2. It is not raining anymore. It's not raining anymore. OR It isn't raining anymore.
- 3. Are you not coming to class today? Aren't you coming to class today?
- 4. We are moving to another apartment. We're moving to another apartment.
- 5. She is watching television tonight. She's watching television tonight.
- 6. They are not telling anyone about the accident. They're not telling anyone about the accident. OR They aren't telling anyone about the accident.
- 7. I am cleaning the kitchen tomorrow. I'm cleaning the kitchen tomorrow.
- 8. He **is working** overtime today. **He's** working overtime today.
- 9. You are calling me tonight, right? You're calling me tonight, right?
- 10. My parents are not visiting this weekend. My parents aren't visiting this weekend.
- 11. Someone is knocking on the door. Someone's knocking on the door.
- 12. This computer is not working. This computer's not working. OR This computer isn't working.
- 13. You **are doing** well in this course. **You're** doing well in this course.
- 14. We **are not seeing** eye to eye. **We're** not seeing eye to eye. OR We **aren't** seeing eye to eye.
- 15. Everything is going on sale because the store is closing permanently. Everything's going on sale because the store's closing permanently.

1. It has been a long day. It's been a long day.

- 2. He has lived in many countries. He's lived in many countries.
- 3. Who has not completed the assignment? Who hasn't completed the assignment?
- 4. We **have not had** much rain this year. We **haven't** had much rain this year.
- 5. You have written a great song. You've written a great song.
- 6. They have not returned yet. They haven't returned yet.

- 7. I have not slept well lately. I haven't slept well lately.
- 8. Lee has not given his report. Lee hasn't given his report.
- 9. There have not been any accidents this year. There haven't been any accidents this year.
- 10. She has moved to another apartment. She's moved to another apartment.
- 11. We have not known each other very long. We haven't known each each other very long.
- 12. It has rained all day. It's rained all day.
- 13. They have found the perfect apartment. They've found the perfect apartment.
- 14. Everyone has heard the news. Everyone's heard the news.
- 15. Who has not made a mistake? Who hasn't made a mistake?
- 1. Have they been discussing the problem?
- 2. They haven't been discussing the problem.
- 3. Has she been living in the same house for thirty years?
- 4. How long has she been living in the same house?
- 5. He hasn't been waiting a long time.
- 6. How long has he been waiting?
- 7. You haven't been listening closely.
- 8. Have you been listening closely?
- 9. They haven't been getting ready for the upcoming game.
- 10. Have they been getting ready for the upcoming game?
- 11. Have they been monitoring the situation closely?
- 12. They **haven't been** monitoring the situation closely.
- 13. Have we been working together for twenty years?
- 14. How long have we been working together?
- 15. We haven't been working together for twenty years.
- 1. The bus left on time. The bus didn't leave on time.
- 2. I liked the movie. I didn't like the movie.
- 3. Jason remembered the password. Jason didn't remember the password.
- 4. Sara knew the answer. Sara didn't know the answer.
- 5. You told the truth. You didn't tell the truth.
- 6. I called my parents last night. I didn't call my parents last night.
- 7. We ordered enough pizza for everyone. We didn't order enough pizza for everyone.
- 8. They sold their house. They didn't sell their house.
- 9. She **forgot** my name. She **didn't forget** my name.
- 10. We had enough money. We didn't have enough money.
- 11. The president attended the conference. The president didn't attend the conference.
- 12. It snowed last night. It didn't snow last night.
- 13. They finished by the deadline. They didn't finish by the deadline.
- 14. He played video games all day. He didn't play video games all day.
- 15. The whole family went to Disneyland. The whole family didn't go to Disneyland.
- 1. The room was too dark. Was the room too dark?
- 2. There **was** an accident in front of our apartment building. **Was** there an accident in front of our apartment building?
- 3. The students in the class **were** from many different countries. **Were** the students in the class from many different countries?
- 4. The news was good. Was the news good?
- 5. Her parents were late. Were her parents late?
- 6. The people next to you were from Australia. Were the people next to you from Australia?
- 7. There were empty seats on the plane. Were there empty seats on the plane?
- 8. Your teacher was nice. Was your teacher nice?
- 9. The instructions were clear. Were the instructions clear?
- 10. Everyone was healthy. Was everyone healthy?
- 11. The flight was on time. Was the flight on time?
- 12. No one was ready. Was no one ready?
- 13. The sidewalks were slippery. Were the sidewalks slippery?
- 14. The concert tickets were expensive. Were the concert tickets expensive?
- 15. The store was open during the holiday season. Was the store open during the holiday season?

K-7

K-5

- R-8
- 1. In 2012, he was taking classes in computer science.
- 2. I was thinking about you all day.
- 3. Nothing was happening.
- 4. By 6:00 P.M., the guests were arriving.
- 5. I read an interesting article while I was waiting for you.
- 6. The sun was shining just a few minutes ago.
- 7. When they arrived at the gate, the other passengers were boarding.
- 8. Three years ago, we were living in Hawaii.
- 9. The buses were running late yesterday.
- 10. You were sleeping when I got home.
- 11. Everyone **was talking** about the game.
- 12. When we met, we were studying for a final exam.
- 13. Who was waving at you?
- 14. Last year he was working as a ski instructor.
- 15. I did the dishes while I was listening to a podcast.
- 1. If Joe had left home earlier, he wouldn't have missed the bus.
- 2. I would feel better if I had slept longer last night.
- 3. She would have completed the project if the printer hadn't broken.
- 4. If the plane had been on time, we wouldn't be in this traffic jam right now.
- 5. I wish it hadn't rained all day.
- 6. If Marie had felt better, she would have come along.
- 7. We wouldn't have gotten lost if there had been more signs.
- 8. I wish you had told me about your troubles sooner.
- 9. If they had studied more, they would have earned higher test scores.
- 10. Lisa wouldn't have gotten the job if you hadn't helped her.
- 11. If you hadn't missed the call, you might have received a job offer.
- 12. He wishes he had remembered her name.
- 13. She would have finished her paper if there hadn't been a power outage.
- 14. If we had eaten breakfast, we wouldn't be hungry now.
- 15. I wish you hadn't said that.

K-9

- 1. I hadn't been listening closely enough.
- 2. They'd been working overtime, so they needed a rest day.
- 3. You hadn't been answering your e-mail messages, so your mother was worried.
- 4. If it hadn't been blowing so hard, the fire wouldn't have spread.
- 5. I hadn't been feeling well, so I made a doctor's appointment.
- 6. She'd been studying hard, so she was prepared for the test.
- 7. **I'd been telling** the truth, but no one believed my story.
- 8. For some reason, he hadn't been following the directions.
- 9. We hadn't been expecting a visitor.
- 10. They'd been hoping for better results.
- 11. We had been snacking all day, so we weren't hungry for dinner.
- 12. It had been raining for hours, so they canceled the soccer match.
- 13. She had been sneezing all morning, but she didn't want to leave work early.
- 14. They had been walking an hour before they noticed the dark clouds.
- 15. I hadn't been waiting long at all.

- 1. It will not be too late when we arrive. It won't be too late when we arrive.
- 2. She will take the exam on Tuesday. She'll take the exam on Tuesday.
- 3. They will not discuss politics at the dinner table. They won't discuss politics at the dinner table.
- 4. Unless the forecast changes, it will be sunny next week. Unless the forecast changes, it'll be sunny next week.
- 5. We will not finish the project until Tuesday. We won't finish the project until Friday.
- 6. I will meet you in an hour. I'll meet you in an hour.
- 7. He will not change his ways. He won't change his ways.
- 8. You will not tell anyone my secret, will you? You won't tell anyone my secret, will you?
- 9. They will take the bus to school next year. They'll take the bus to school next year.
- 10. We will work until 5:00. We'll work until 5:00.

- 11. She will turn twenty in March. She'll turn twenty in March.
- 12. They will give new students a tour on Friday. They'll give new students a tour on Friday.
- 13. There **will not be** any more flights today. There **won't be** any more flights todays.
- 14. He will not answer his phone after 9:00 p.m. He won't answer his phone after 9:00 p.m.
- 15. I will text you the address. I'll text you the address.
- 1. Who is going to give the presentation?
- 2. Why are you going to leave early?
- 3. Are taxes going to increase next year?
- 4. When **is** he **going to fax** the forms?
- 5. Who **is going to guide** the tour?
- 6. Whom are they going to invite?
- 7. Is Jan going to work in Morocco?
- 8. How much **is** the trip **going to cost**?
- 9. How long is she going to visit?
- 10. Where **are** they **going to stay**?
- 11. When are they going to arrive?
- 12. Why are your friends going to fly to London?
- 13. How long **is** the procedure **going to take**?
- 14. Are you going to go home this weekend?
- 15. Who is going to retire next year?
- 1. We'll be thinking of you while you're away.
- 2. **They'll be studying** a new language.
- 3. My brother won't be staying home very long.
- 4. I won't be working while I'm on vacation.
- 5. The company won't be supporting that project much longer.
- 6. You won't be playing in the title match if you don't train more often.
- 7. She'll be traveling throughout Asia next year.
- 8. My friend won't be visiting this month.
- 9. We'll be sharing a room.
- 10. Artur won't be relying on anyone for help.
- 11. They'll be visiting their relatives this summer.
- 12. Amal **won't be coming** with us.
- 13. He'll be graduating in May.
- 14. I won't be looking over your shoulder anymore.
- 15. It'll be getting dark sooner.
- **R-1**4

K-15

- 1. In two months, most of the students will have completed all graduation requirements.
- 2. By the end of the week, you will have received your results.
- 3. When we reach El Paso, we will have driven 1,400 miles.
- 4. In 2020, I will have lived in the same place for ten years.
- 5. When Amanda turns thirty, she will have visited all the continents.
- 6. By the end of today, they will have fasted for twenty-four hours.
- 7. When you arrive in Amsterdam, you will have spent over ten hours on an airplane.
- 8. By the time he retires, Brian will have been a teacher for forty-three years.
- 9. The storm **will have passed** by the time our flight arrives.
- 10. In three weeks, we will have taken all of our final exams.
- 11. By Sunday, they will have announced the winners.
- 12. When the doctor leaves at the end of the day, he will have seen twenty patients.
- 13. Will you have finished your program by the end of the year?
- 14. Will they have prepared the room by the time guests arrive?
- 15. Will she have started her new business by this time next year?
- 1. When the bus finally arrives, we will have been waiting for an entire hour.
- 2. By 2020, the foundation will have been funding art projects for ten years.
- 3. By the time my sister gets here, she will have been traveling for thirty-six hours.

R-12

- 4. When the class ends, they will have been studying English for a whole year.
- 5. I will have been blogging for ten years by the beginning of September.
- 6. By the time we get to the top of the mountain, we will have been hiking for five hours.
- 7. On January 1, my parents will have been living in South Africa for five years.
- 8. On his birthday, Ian will have been playing the guitar for twenty-five years.
- 9. By the end of the week, the workers will have been protesting for a month.
- 10. When I turn forty, I will have been working for this company for seven years.
- 11. He will have been running for four hours when he finishes the marathon.
- 12. On their anniversary tour, they will have been singing together for ten years.
- 13. By the time they reach their destination, they will have been traveling for three days.
- 14. By Election Day, the candidates will have been campaigning hard for seven weeks.
- 15. Zac and Lexi will have been meditating for twenty hours by the end of the retreat.

- 1. Call me at work. Don't call me at work.
- 2. Play on the grass. Don't play on the grass.
- 3. Stop here. Don't stop here.
- 4. Buy the newspaper today. Don't buy the newspaper today.
- 5. Look up. Don't look up.
- 6. Ask questions. Don't ask questions.
- 7. Walk here. Don't walk here.
- 8. Go over there. Don't go over there.
- 9. Talk to me. Don't talk to me.
- 10. Follow me. Don't follow me.

R-17

- 1. Announcements are posted daily.
- 2. Tourists are given free maps.
- 3. Governance is shared.
- 4. Old phone books are recycled.
- 5. Names are listed in alphabetical order.
- 6. Many jobs were created this year.
- 7. Important documents were shredded.
- 8. The proposal was revised twice.
- 9. The outside door was locked at midnight.
- 10. Our passports were checked before we left the airport.
- 11. The movie was directed by Martin Scorsese.
- 12. The cost will be recalculated.
- 13. Your name will be called when the doctor is ready to see you.
- 14. This topic will be discussed at a future meeting.
- 15. Due dates will be adjusted as needed.

- 1. He **would do** much better if he **worked** harder.
- 2. If I had the time, I would take tennis lessons.
- 3. If we met at 4:00, we would have time for a walk before dinner.
- 4. Camille would be happy if we visited her this summer.
- 5. If I were not so tired, I would go out with you this evening.
- 6. You would have more energy if you got more sleep.
- 7. If you shopped earlier, you would avoid long lines.
- 8. If I were you, I would accept the job offer.
- 9. They would have won if the star had played.
- 10. If you had listened more closely, you would have remembered the directions.
- 11. If the weather had been better, we would have played golf.
- 12. I would have visited you if I had known your new address.
- 13. If Louise had driven slowly, she would not have had an accident.
- 14. If he had paid his bills on time, he would have had a better credit score.
- 15. We would have saved a lot of time if we had taken the shortcut.

- 1. Who **turned off** the lights?
- 2. I will turn in my report tomorrow.
- 3. He always **points out** my mistakes.
- 4. He was picking up his son at school when he received a text from his best friend.
- 5. Someone broke into their apartment.
- 6. The lawyer will have gone over the contract by the time we meet.
- 7. For years, I have been calling up my parents every Sunday morning.
- 8. She was cleaning out her desk when she found the old letter.
- 9. The plane has already taken off.
- 10. Are you looking up the phone number?
- 11. Have you backed up your files?
- 12. I will pay off my loan in December.
- 13. You finally **took down** last year's calendar.
- 14. Is he turning in his resignation tomorrow?
- 15. He has checked through his luggage, but he still hasn't found his wallet.
- 1. We will work late today.
- 2. You **should** talk to a lawyer.
- 3. He may be right.
- 4. Everyone **must** take the final exam.
- 5. She can speak five different languages.
- 6. You may use your notes during the test.
- 7. Back then, we would play soccer every afternoon.
- 8. He **should spend** less time in front of a computer screen.
- 9. They **are going to** come to the party, aren't they?
- 10. We used to send letters; now we talk on the phone.
- 11. I have to attend tomorrow's meeting.
- 12. She really **ought to** see a doctor.
- 13. He is not able to afford such an expensive apartment.
- 14. Who is going to win the World Cup?
- 15. We have to leave on Sunday.
- 1. They delayed **announcing** the winners until Saturday.
- 2. I finished **typing up** the report yesterday.
- 3. You'll risk losing your job if you aren't on time every day.
- 4. My father quit **smoking** last year.
- 5. Her car keeps breaking down.
- 6. She admits having taken drugs before the race.
- 7. Laura denied having been at the scene of the crime.
- 8. They appreciated having received your support.
- 9. I miss being met at the airport by my grandparents.
- 10. We mind **being punished** unjustly.
- 11. Somehow she avoided being put in an awkward position.
- 12. Did you enjoy being introduced to so many new people?
- 13. Carl appreciates having been given the opportunity to study abroad.
- 14. They disliked having been treated so rudely.
- 15. He hated having been interrupted.
- 1. My brother offered to help.
- 2. The storm caused us **to arrive** late.
- 3. They agreed **to meet** in person.
- 4. I hope **to be working** during the summer months.
- 5. The little boy pretended **to be sleeping**.
- 6. This rule seems **to be defeating** the purpose of education.
- 7. I wanted to have finished the project by now, but I had to change my plans.
- 8. You intended to have completed the application forms by yesterday.
- 9. She claims to have met the prime minister.
- 10. The car needs **to be fixed**.

R-21

R-22

- 11. Everyone deserves to be heard.
- 12. He expects to be rewarded for his efforts.
- 13. The problem seems to have been solved.
- 14. We expected to have been paid by now.
- 15. She planned to have been promoted by the time she was twenty-five.

1. infinitive: to bring; memory to perform an action **R-23**

- 2. gerund: speaking; memory of an action
- 3. infinitive: to snow; no significant change in meaning
- 4. gerund: going; vivid depiction
- 5. infinitive: to study; potential occurrence
- 6. infinitive: to increase; no significant change in meaning
- 7. gerund: telling; vivid depiction
- 8. infinitive: to laugh; no significant change in meaning
- 9. gerund: giving; memory of action
- 10. infinitive: to work; potential occurrence
- 11. infinitive: to ask; indication of purpose
- 12. gerund: meeting; memory of action
- 13. gerund: painting; no significant change in meaning
- 14. infinitive: to take; potential occurrence
- 15. gerund: laughing; cessation of activity

R-24

overspent, bent, fled, slept, written, known, drunk, hung, hurt, let

- 1. Both countries have rebuilt their economies.
- 2. He has felt more energetic lately.
- 3. The receptionist **has put** me on hold.
- 4. She has broken the world record twice in a row.
- 5. They **have known** about the fire hazard for over a year.
- 6. You have sung that song too many times.
- 7. I have read that book already.
- 8. We have heard that story before.
- 9. Josh has gone out with friends.
- 10. I have not done my homework yet.
- 11. They have still not left for the airport.
- 12. Her dad has not met her boyfriend.
- 13. Have they been here before?
- 14. Has he had any experience in marketing?
- 15. Have you lost your keys again?

R-26

lent, resent, told, kept, wrote, knew, sat, fed, quit, cut

- 1. The book **cost** \$20.00.
- 2. He came to the party alone.
- 3. The company spent an enormous amount on advertising
- 4. The owners **sold** their business.
- 5. I gave him your message.
- 6. She **put** the groceries in the back seat of the car.
- 7. We ate in silence.
- 8. They said good night and left.
- 9. I had a headache last night.
- 10. You **did** not **tell** me about it.
- 11. The politician did not write his own speeches.
- 12. She did not speak English at home.
- 13. Did you know him very well?
- 14. Did they take any notes during the lecture?
- 15. **Did** he **go** to the meeting yesterday